

Superstore Profit Report

State

- ☐ Alabama
- ☐ Arizona
- ☐ Arkansas
- ☐ California
- ☐ Colorado
- ☐ Connecticut
- ☐ Delaware
- ☐ District of Columbia
- ☐ Florida
- ☐ Georgia
- ☐ Idaho
- ☐ Illinois
- ☐ Indiana
- ☐ Iowa
- ☐ Kansas
- ☐ Kentucky
- ☐ Louisiana
- ☐ Maine
- ☐ Maryland
- ☐ Massachusetts
- ☐ Michigan
- ☐ Minnesota
- ☐ Mississippi
- ☐ Missouri
- ☐ Montana
- ☐ Nebraska
- ☐ Nevada
- ☐ New Hampshire
- ☐ New Jersey
- ☐ New Mexico
- ☐ New York
- ☐ North Carolina

Product Sub-Category	Central	East	South	West	Total
Appliances	22,109.39	38,173.03	18,375.39	3,543.34	82,201.15
Binders and Binder Accessories	27,021.32	96,620.90	43,702.17	18,583.75	185,928.14
Bookcases	35,972.91	31,224.72	13,093.15	27,505.31	107,796.09
Chairs & Chairmats	62,480.87	103,124.49	39,970.61	55,496.76	261,072.73
Computer Peripherals	17,039.97	35,562.94	28,010.85	15,647.54	96,261.30
Copiers and Fax	31,070.37	38,920.01	9,905.97	19,173.13	99,069.48
Envelopes	3,038.60	3,673.94	2,903.26	863.97	10,479.77
Labels	1,539.23	1,175.88	1,309.16	890.55	4,914.82
Office Furnishings	20,111.06	25,846.09	18,583.90	33,529.86	98,070.91
Office Machines	72,485.45	69,840.00	48,510.40	127,333.83	318,169.68
Paper	14,866.09	18,985.72	11,666.74	10,295.37	55,813.92
Pens & Art Supplies	3,195.99	8,616.84	6,536.15	7,722.63	26,071.61
Rubber Bands	498.58	510.49	306.57	473.79	1,789.43
Scissors, Rulers and Trimmers	5,034.30	621.96	665.34	430.58	6,752.18
Storage & Organization	37,816.47	43,405.65	27,101.56	69,093.92	177,417.60
Tables	36,729.38	36,136.47	41,419.51	79,479.22	193,764.58
Telephones and Communication	57,274.72	39,732.36	45,044.39	56,713.02	198,764.49
Total	448,284.70	592,171.49	357,105.12	526,776.57	1,924,337.88

Total Sales

1.92M

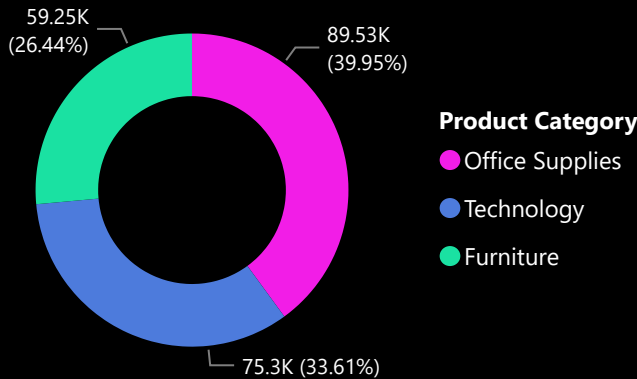
Total Quantity

25K

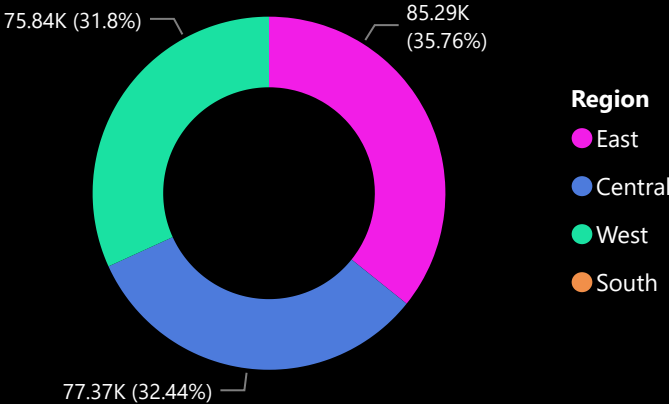
Total Profit

224.08K

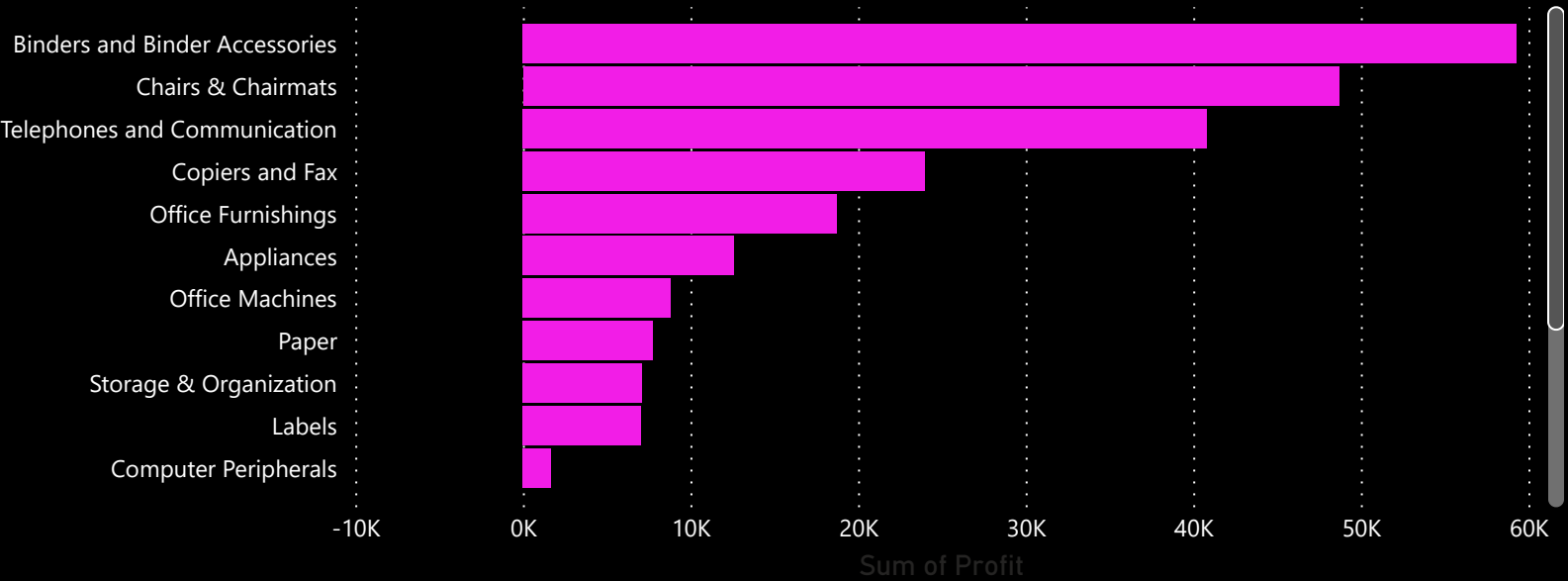
Profit by Category



Profit by Region



Sum of Profit by Product Sub-Category



Sum of Profit by Year, Quarter and Month

