

# GUPTA's E-COMMERCE SALES DASHBOARD

Qtr 1

Qtr 2

Qtr 3

Qtr 4

All

438K

Sum of Amount

37K

Sum of Profit

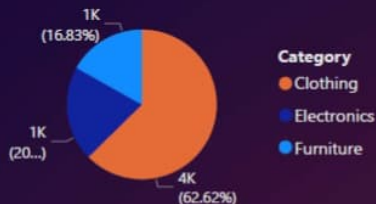
5615

Sum of Quantity

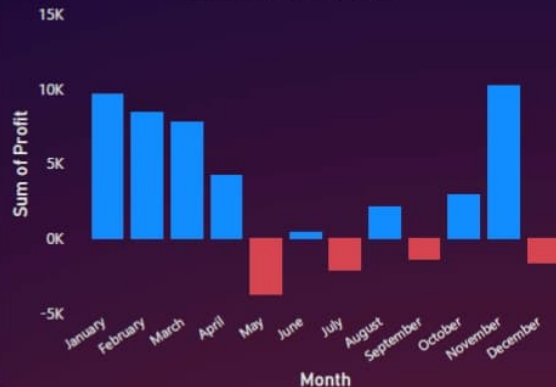
Sum of Amount by State



Sum of Quantity by Category



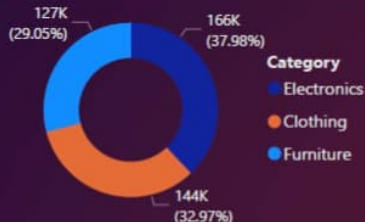
Sum of Profit by Month



Sum of Amount by CustomerName



Sum of Amount by Category



Sum of Profit by Sub-Category

