

Sum of Total Amount(\$) by Report Month

248.59M

Sum of Total Amount(\$) by Report Month

323.58M

Sum of Payslip Count by Month

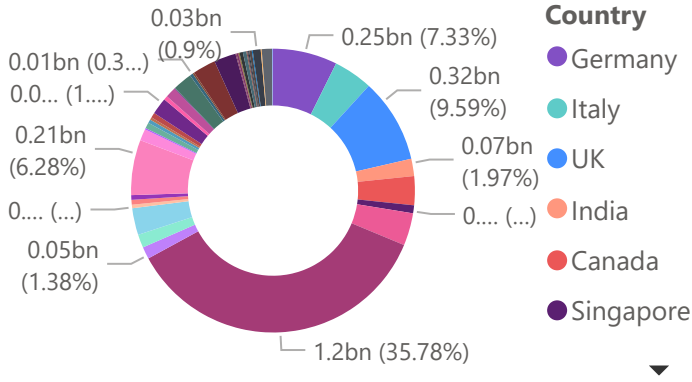
5247058

Sum of Payslips Generated by Month

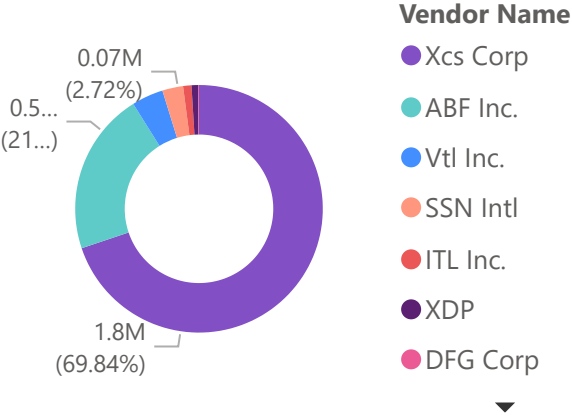
7967309

Country	Sum of PPC
Argentina	29,086.39
Australia	3,888.99
Austria	1,38,598.09
Belgium	22,749.85
Brazil	2,270.26
Canada	805.57
Chile	23,592.37
China	1,249.66
Colombia	15,554.82
Costa Rica	1,106.03
Czech Republic	8,832.38
Denmark	86,997.97
Finland	45,941.66
France	6,521.17
Total	25,83,669.61

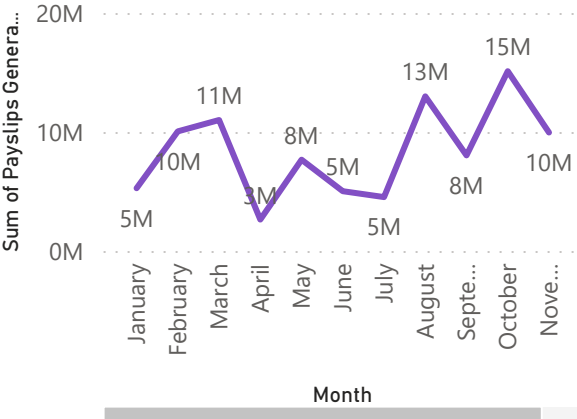
Count of Invoice No and Sum of Total Amount(\$) by Country



Sum of PPC by Vendor Name



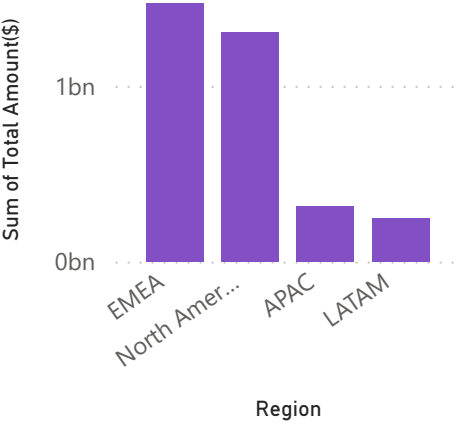
Sum of Payslips Generated by Month



Sum of Total Amount(\$) by Country and Region

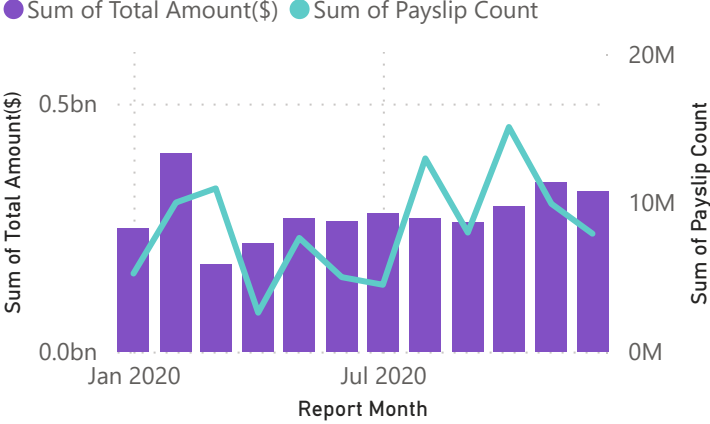


Sum of Total Amount(\$) by Region



Month	Country	Sum of Payslip Count
January	Argentina	99917748
	Australia	99917748
	Austria	99917748
	Belgium	99917748
	Brazil	99917748
	Canada	99917748
	North America	81623761
	Chile	99917748
	China	99917748
	Total	99917748

Sum of Total Amount(\$) and Sum of Payslip Count by Report Month



Month	January			
Country	Sum of Payslip Count	Sum of PPC	Sum of Total Amount(\$)	Sum of F
[-] Canada	81623761	1,048.34	63,82,494.55	
North America	81623761	1,048.34	63,82,494.55	
[+] USA	81623761	1,048.34	6,73,73,332.00	
Total	81623761	1,048.34	7,37,55,826.55	

Sum of Payslips Generated by Month

Sum of Payslips Generated

Vendor Name

☐ ITL Inc.

☐ XDP

Region

☐ (Blank)

☐ APAC

☐ EMEA

☐ LATAM

☒ North America

Country

☐ Canada

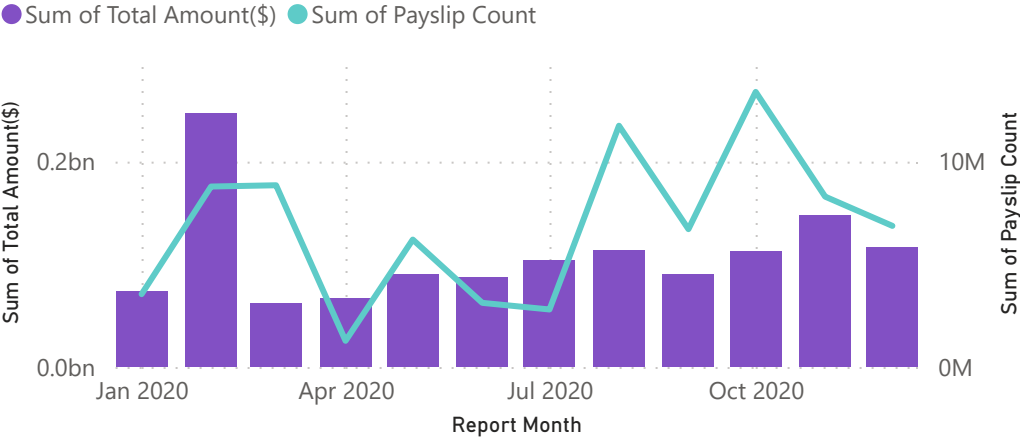
☐ USA

☒ India

Report Month

01 January 2020	01 March 2020	01 May 2020	01 July 2020	01 September 2020	01 November 2020
01 February 2020	01 April 2020	01 June 2020	01 August 2020	01 October 2020	01 December 2020

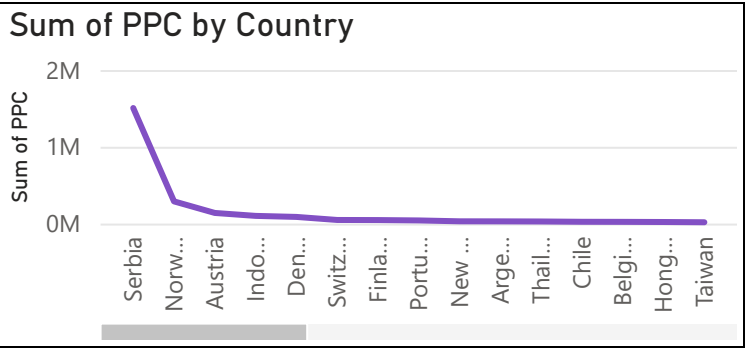
Sum of Total Amount(\$) and Sum of Payslip Count by Report Month



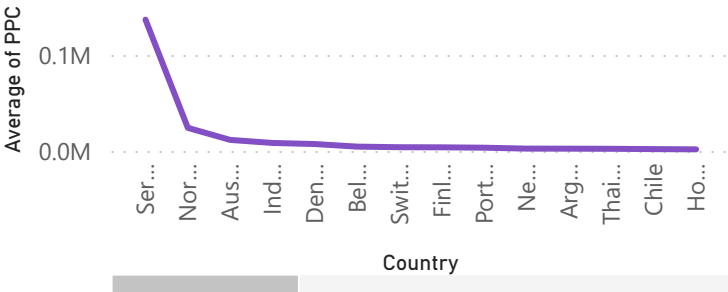
Sum of PPC by Country



Vendor Name	Count of Country	Average of PPC
⊕ ABF Inc.	18	2,553.39
⊕ ATL Corp	1	32.94
⊕ DFG Corp	3	233.52
⊕ ITL Inc.	4	585.95
⊕ SSN Intl	5	1,326.64
⊕ Vtl Inc.	5	1,779.82
⊕ Xcs Corp	5	30,583.92
⊕ XDP	7	259.72
Total	48	4,758.14



Average of PPC by Country



Country	ABF Inc.	ATL Corp	DFG Corp	ITL Inc.	SSN Intl	Vtl Inc.	Xcs Corp	XDP
Argentina	2,423.87							
Australia	324.08							
Austria	11,549.84							
Belgium					4,549.97			
Brazil							189.19	
Canada				67.13				
Chile						1,966.03		
China								104.14
Colombia	1,296.23							
Costa Rica	92.17							
Czech Republic	736.03							
Denmark	7,249.83							
Finland						3,828.47		
Total	2,553.39	32.94	233.52	585.95	1,326.64	1,779.82	30,583.92	259.72

Country	Sum of PPC
Vietnam	13,991.19
USA	242.77
UK	1,251.63
Turkey	6,565.57
Thailand	27,501.57
Taiwan	17,413.06
Switzerland	47,235.48
Sweden	12,635.99
Spain	3,522.40
South Korea	9,539.48
South Africa	294.00
Slovakia	4,082.04
Singapore	8,920.17
Serbia	15,05,068.00
Romania	3,804.17
Total	25,83,669.61