

Pizza Sales Report

pizza_category

All

01-01-2015

31-12-2015

Home

Best/Worst Seller

BUSIEST DAYS AND TIME

Days

Orders are highest on weekend.
Friday/Saturday evening

Monthly

There are maximum orders from
month of June and January

SALES PERFORMANCE

Category

Classic pizza contributes to
maximum sales & total orders

Size

Large size pizza contributes to
maximum sales

817.86K

Total Revenue

49574

Total Pizza sold

21350

Total Orders

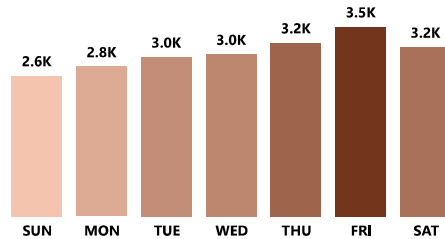
2.32

Avg pizza per order

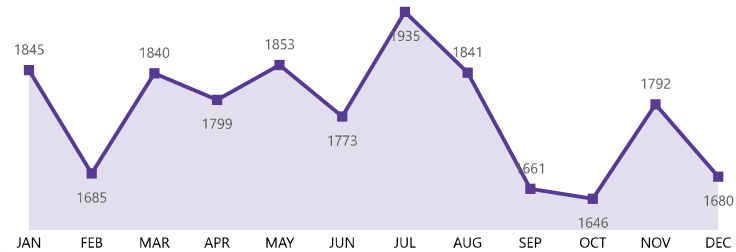
38.31

Avg Order Value

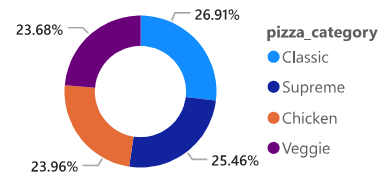
Daily Trend for Total Orders



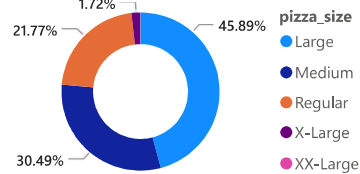
Monthly Trends for Total Orders



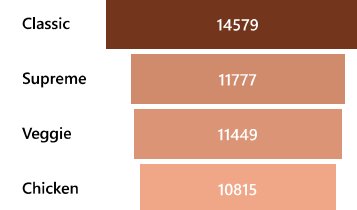
Percentage of sales by pizza_category



Percentage of sales by pizza_name



Total Pizzas Sold by pizza_category



Build a visual



Insert or select a visual
to start building