

Credit Card Transaction Report

Week Start Date

All

Revenue

57M

Interest

7.98M

Transaction Amount

46M

Transaction Count

667K

Q4

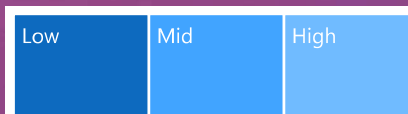
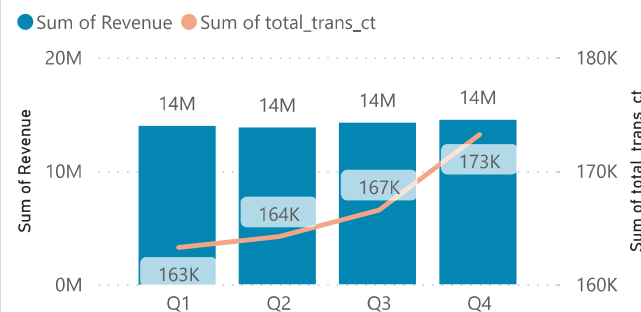
Q3

Q2

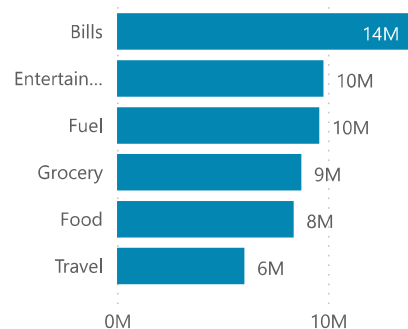
Q1

card_category	Sum of Revenue	Sum of total_trans_amt	Sum of interest_earned
Blue	47188612	37840749	66,14,172.62
Gold	2533682	2091362	3,84,755.16
Platinum	1135608	953314	1,61,629.05
Silver	5659109	4647596	8,21,922.98
Total	56517011	45533021	79,82,479.81

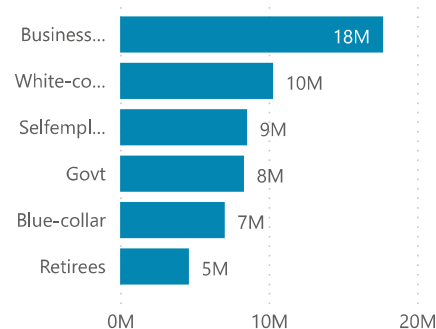
QTR Revenue and total_trans_ct by qtr



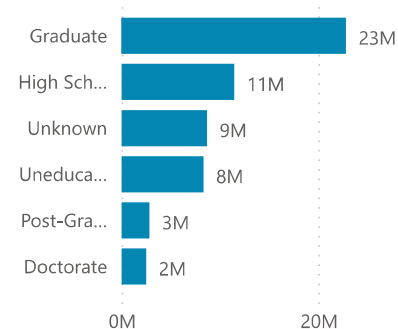
Revenue by exp_type



Revenue by Customer Job



Revenue by Education Level



Revenue by Card Category

