

PIZZA

SALES

Total Revenue	Avg Order Value	Total Pizza Sold	Total Orders	Avg Pizza Per Order
817860	38.31	49574	21350	2.32

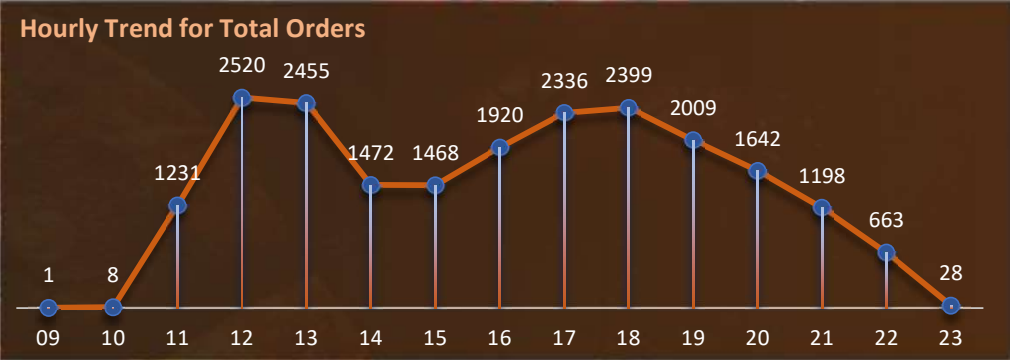
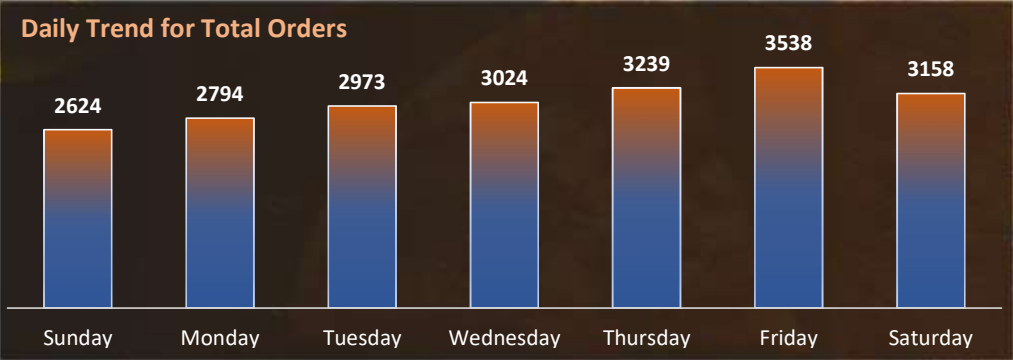
Daily Trend for Total Orders

DAYS

Orders are **Highest** on weekends, **Friday / Saturday** evening

TIMES

There are **Maximum** orders from **12.01pm** & after **5-8pm**




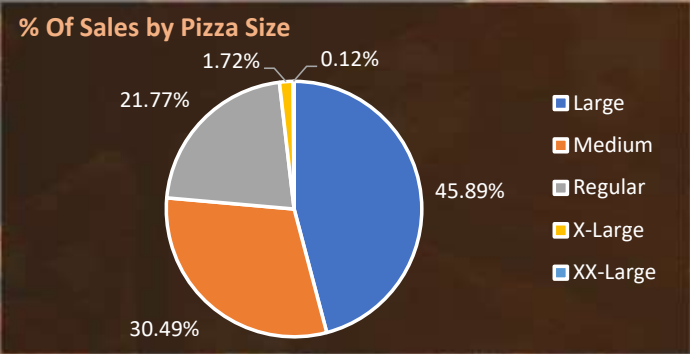
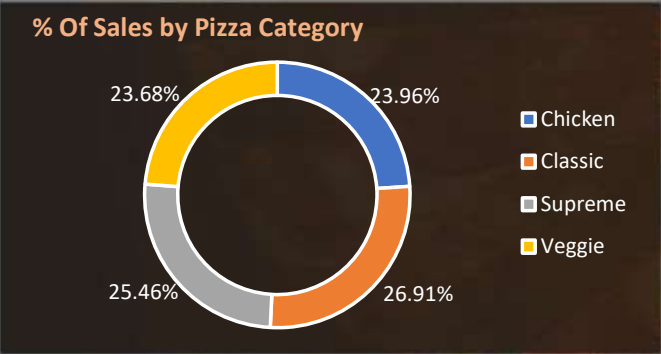
Sells by Category & Size

CATEGORY

Classic Category contributes to **Maximum** Sales & Total Orders

SIZE

Large size pizza contributes to



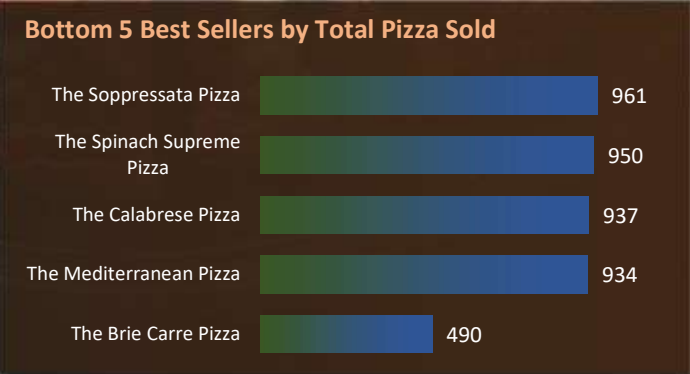

Best & Worst Sellers

BEST

The **Classic Delux** & **Chicken** pizzas are the **Best** sellers & revenue generators

WORST

The **Brie Carre** pizza is at the **Bottom**



Timeline

All Periods MONTHS ▾

2015

JAN FEB MAR APR MAY JUN JUL