

# Credit Card Customer Report

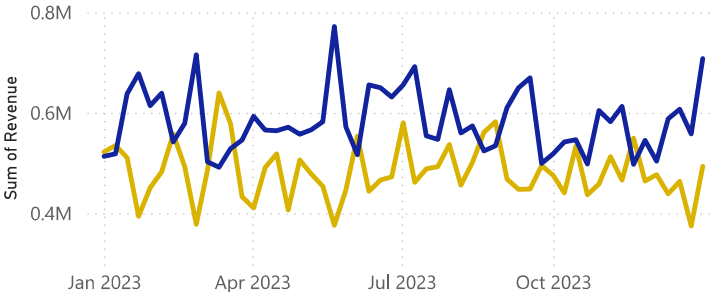
Revenue  
57M

Income  
588M

Total Intrest  
7.98M

CSS  
3.19

Revenue By Week



Q4 Q2 Q3 Q1

week\_start\_date

All

M

31M

F

26M

Gold

Silver

Blue

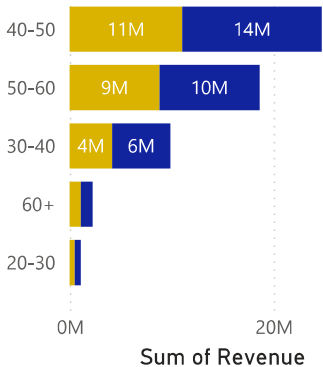
Plati...

Low

Med

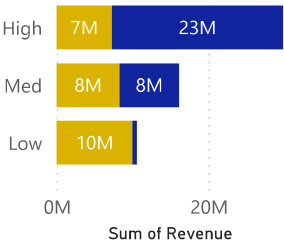
High

Sum of Revenue by AgeGroup and gender

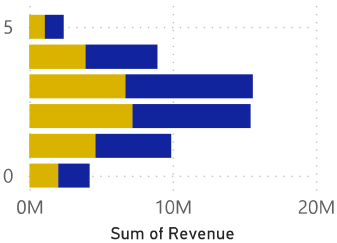


customer_job	Sum of Revenue	Sum of interest_earned	Sum of income
Retirees	4617448	6,41,692.22	49619308
Blue-collar	7040606	9,67,751.42	73516911
Govt	8335534	11,82,230.84	90834727
Selfemployeed	8542826	11,41,510.40	77659931
White-collar	10283124	14,64,690.92	105618475
Businessman	17697472	25,84,604.01	190350431
Total	56517011	79,82,479.81	587599783

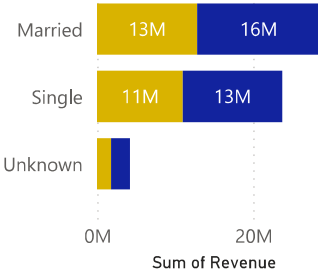
Sum of Revenue by IncomeGroup and gender



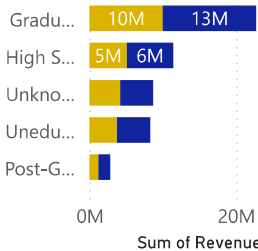
Sum of Revenue by dependent\_count and gender



Sum of Revenue by marital\_status and gender



Sum of Revenue by education\_level and gender



Sum of Revenue by customer\_job and gender

