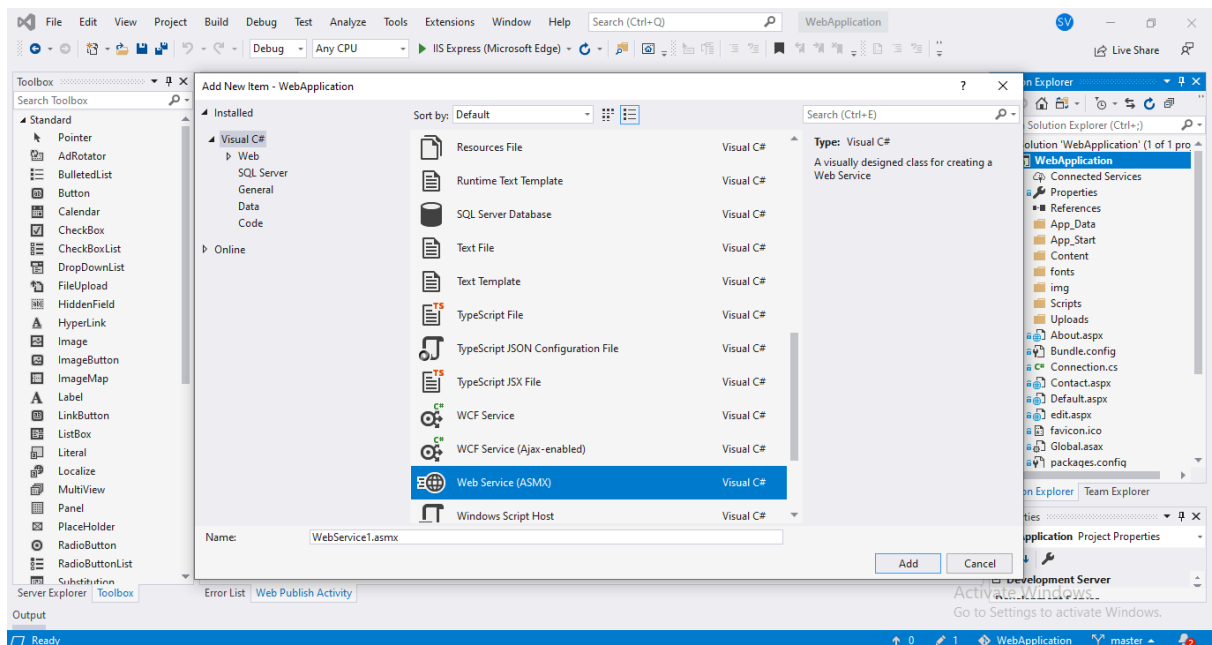
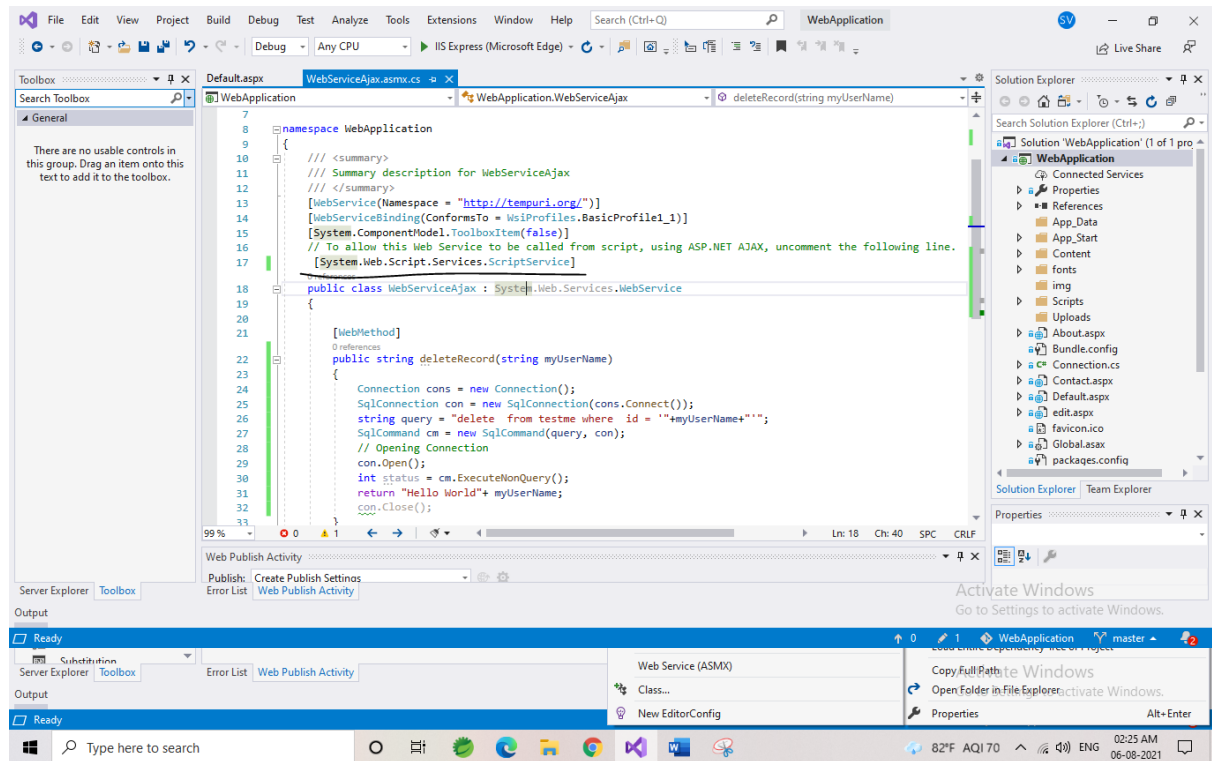


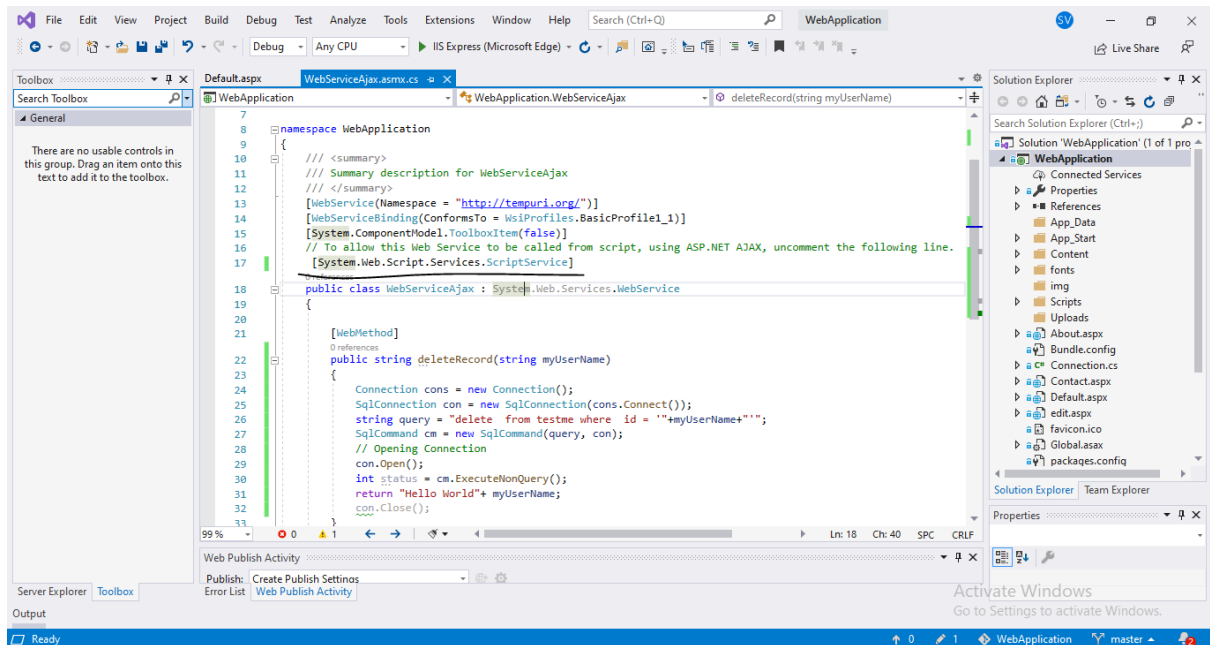
How to create web service in asp .net with Ajax

सबसे पहले आप को विसुअल स्टूडियो चालू करना है वेब एप्लीकेशन होना चाहिए उसमे उसके बाद प्रोजेक्ट के ऊपर राइट (Right) क्लिक करना है Add वाले ऑप्शन पर क्लिक करके New Item पर फिर से क्लिक करना है और वह से Web Service ASMX C# सेलेक्ट करना है

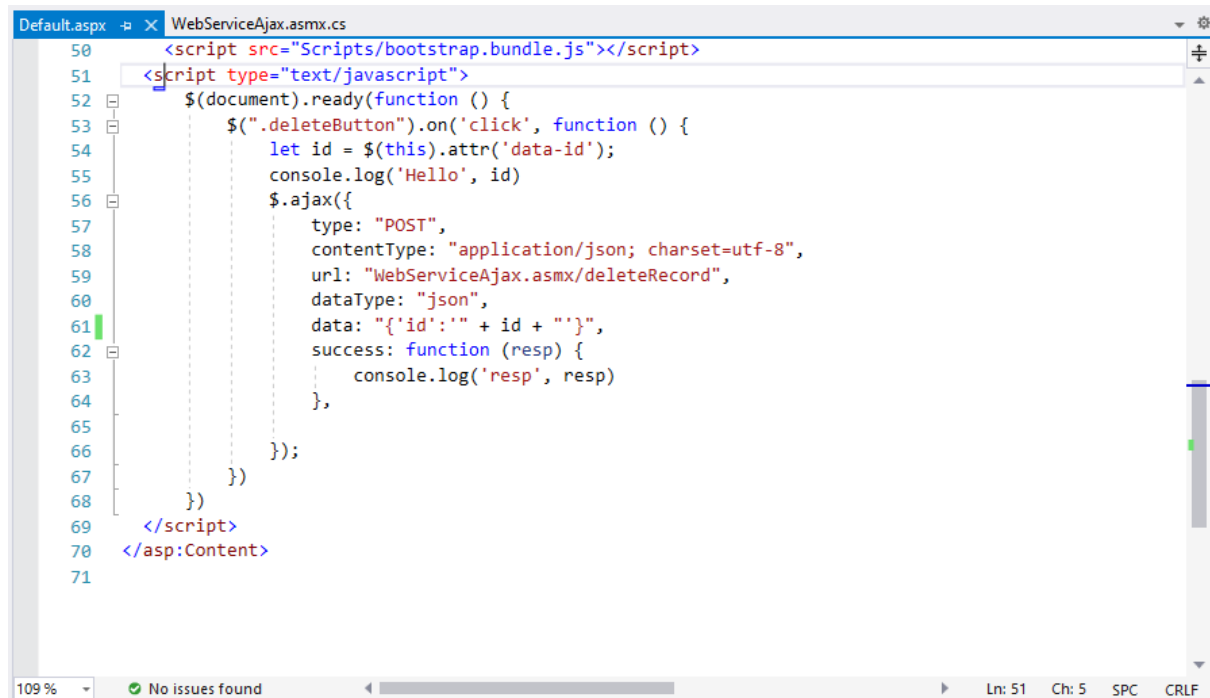


पेज ओपन होने के बाद आप को asmx.cs में से ये वाली लाइन को uncomment करना है [System.Web.Script.Services.ScriptService]

How to create web service in asp .net with Ajax

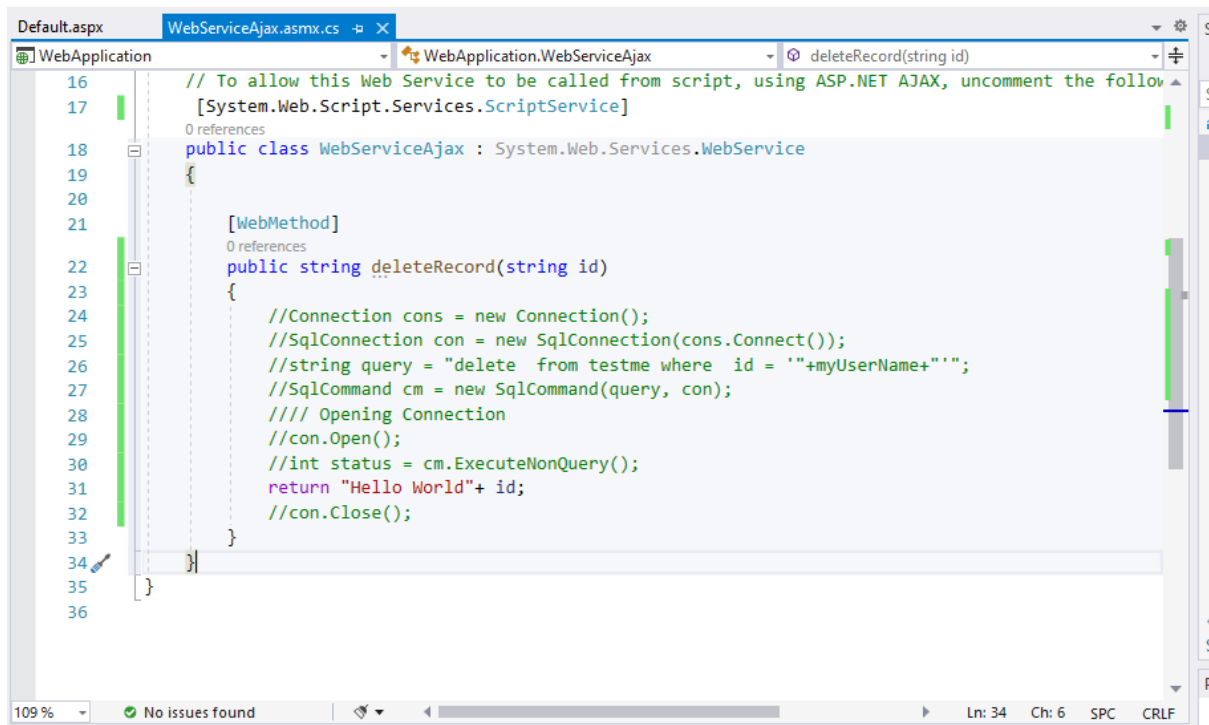


Ajax Call On ASP Page



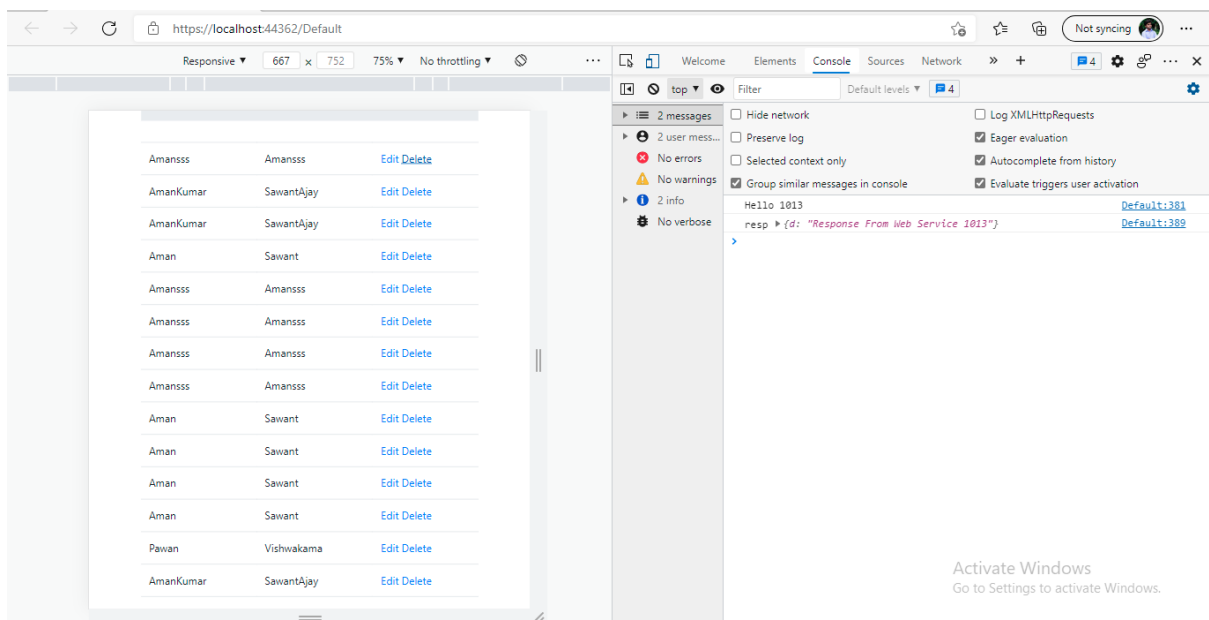
Web Service Call on WebServiceAjax.asmx.js

How to create web service in asp .net with Ajax



```
16 // To allow this Web Service to be called from script, using ASP.NET AJAX, uncomment the following line
17 [System.Web.Script.Services.ScriptService]
18 public class WebServiceAjax : System.Web.Services.WebService
19 {
20
21     [WebMethod]
22     public string deleteRecord(string id)
23     {
24         //Connection cons = new Connection();
25         //SqlConnection con = new SqlConnection(cons.Connect());
26         //string query = "delete from testme where id = '"+myUserName+"'";
27         //SqlCommand cm = new SqlCommand(query, con);
28         //// Opening Connection
29         //con.Open();
30         //int status = cm.ExecuteNonQuery();
31         return "Hello World"+ id;
32         //con.Close();
33     }
34 }
35
36
```

Response From Web Service



The browser displays a table with the following data:

Amansss	Amansss	Edit Delete
AmanKumar	SawantAjay	Edit Delete
AmanKumar	SawantAjay	Edit Delete
Aman	Sawant	Edit Delete
Amansss	Amansss	Edit Delete
Amansss	Amansss	Edit Delete
Amansss	Amansss	Edit Delete
Aman	Sawant	Edit Delete
Aman	Sawant	Edit Delete
Aman	Sawant	Edit Delete
Pawan	Vishwakarma	Edit Delete
AmanKumar	SawantAjay	Edit Delete

The Chrome DevTools console shows the following messages:

- 2 messages
- 2 user messages
- No errors
- No warnings
- 2 info
- No verbose

The console output shows the response from the web service:

```
Hello 1013
resp {d: "Response From Web Service 1013"}
```