

EMPLOYEE PRESENCE INSIGHTS DASHBOARD

Month

Apr 22

May 22

Jun 22

94.05%

9.08%

0.43%

Presence %

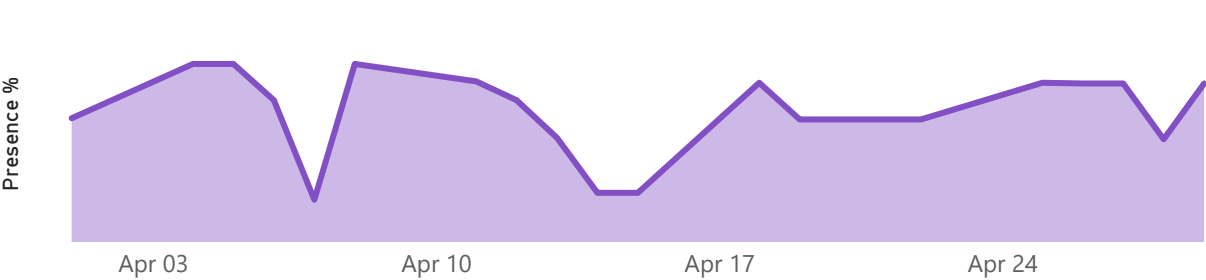
WFH %

SL %

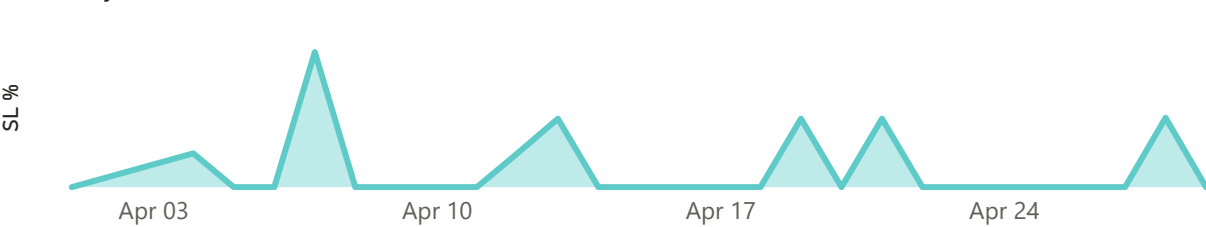
Name	Presence %	SL %	WFH %
Xiomara Ruiz	95.24%	0.00%	0.00%
Will Mahoney	85.71%	0.00%	0.00%
Weston Horton	90.48%	0.00%	0.00%
Tucker Austin	95.24%	0.00%	0.00%
Trystan Ortega	80.95%	0.00%	0.00%
Tori Shannon	100.00%	0.00%	0.00%
Titus Andersen	100.00%	0.00%	0.00%
Thanos Thakur	100.00%	0.00%	0.00%
Sofia Solis	95.24%	0.00%	0.00%
Total	94.05%	0.43%	9.08%

Name	Friday, April 01, 2022	Monday, April 04, 2022
Iris Woodard	P	P
April Ayers	P	P
Chris Frye	WFH	P
Karma Reeves	P	P
London Kim	P	P
Tucker Austin	P	P
Xiomara Ruiz	P	P
Roman Colon	HPL	P
Ianelle	HMI	P
Total	HML	HPL

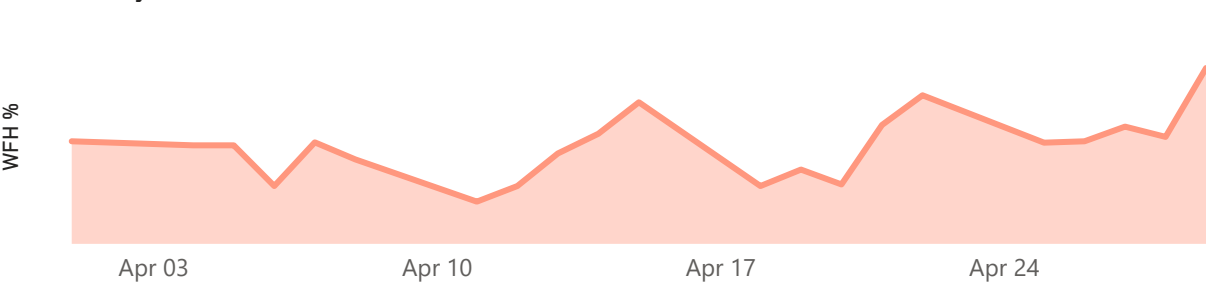
Presence % by Date



SL % by Date



WFH % by Date



Day of week Presence %

Mon	96.46%
Tue	95.47%
Wed	94.16%
Fri	93.78%
Thu	90.42%
Total	94.05%

Day of week SL %

Fri	0.00%
Mon	0.16%
Thu	1.30%
Tue	0.49%
Wed	0.32%
Total	0.43%

Day of week WFH %

Mon	7.00%
Wed	7.59%
Tue	7.80%
Thu	10.23%
Fri	12.15%
Total	9.08%