

# Project Report Template

## 1 INTRODUCTION

### 1.1 Overview

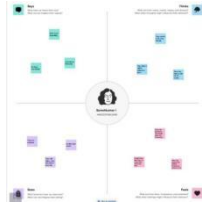
Designing a Infographic using Canva.

### 1.2 Purpose

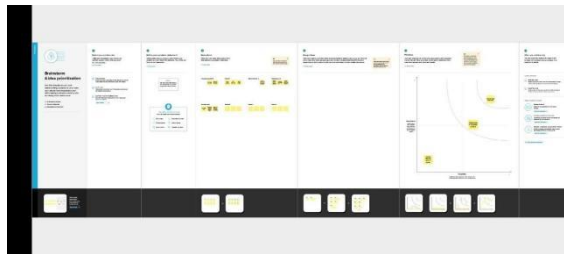
We created it for the students to Learn PHONETICS on the go.

## 2 Problem Definition & Design Thinking

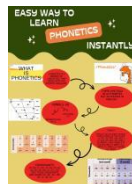
### 2.1 Empathy Map



### 2.2 Ideation & Brainstorming Map



## 3 RESULT



## 4 ADVANTAGES & DISADVANTAGES

It is useful for all the non-native English Speakers to Learn the Proper Pronunciation on the Go.

Its disadvantage is , it doesn't have the Practical Session.

## 5 APPLICATIONS

It is so much useful for the students and non native English Speakers to Learn Proper Pronunciation.

## 6 CONCLUSION

We Learn a lot of New things about Editing and make it useful for others.