



Automobile Sales Dashboard

COUNTRY

Australia
Austria
Belgium
Canada
Denmark
Finland
France
Germany
Ireland
Italy
Japan
Norway
Philippines
Singapore
Spain
Sweden
Switzerland
UK
USA

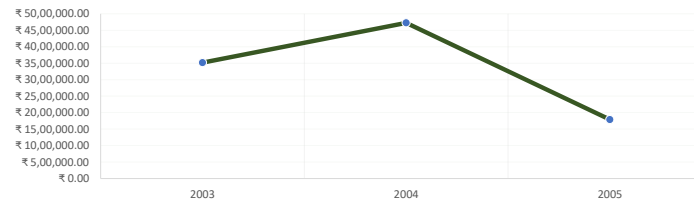
Total Profit

₹ 44,87,954.47

Total Tax

₹ 2,36,208.13

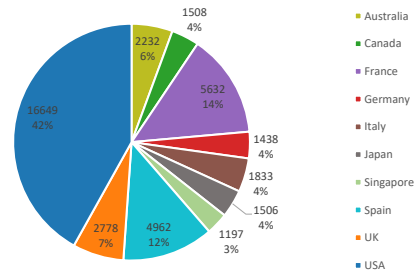
SALES BASED ON YEAR



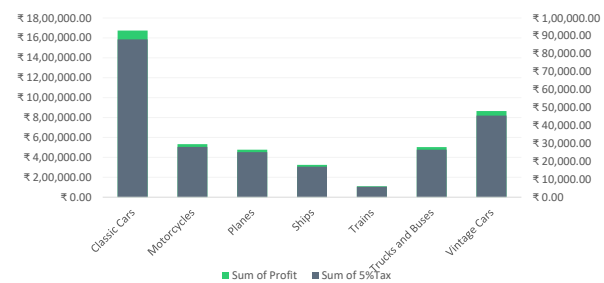
YEAR

2003
2004
2005

Top 10 Countries based on Quantity



Profit/Tax based on Product



PRODUCTS

Classic Cars
Motorcycles
Planes
Ships
Trains
Trucks and Buses
Vintage Cars

Dashboard Summary

In 2004, total Profit peaked at 44.8L, led by Classic Cars and USA with the highest quantity sold (16,648 units). Profit was highest in Classic Cars, while tax was relatively low in all segments