

HR ANALYTICS DASHBOARD

Bin Size
3

Employee Count



Gender



Department



KPI 1

Employee Count
1,470

KPI 2

Attrition Count
237

KPI 3

Attrition Rate
16.12%

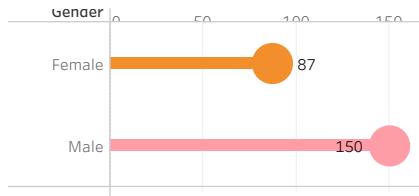
KPI 4

Active Employees
1,233

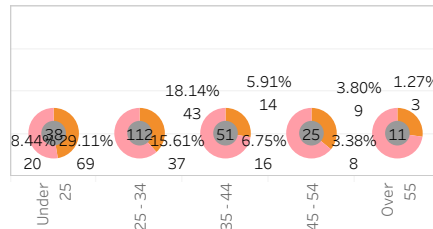
KPI 5

Avg. Age
36.92

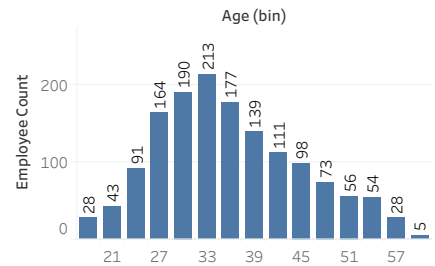
Attrition by gender



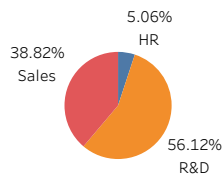
Attrition rate by gender for different age group



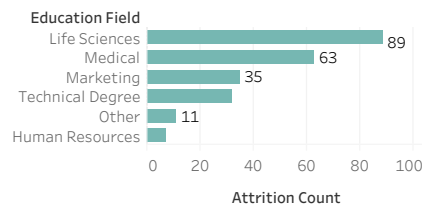
No. of employees by age



Department wise attrition



Education field wise attrition



Job satisfaction rating

Job Role	Job Satisfaction				Grand Total
	1	2	3	4	
Healthcare	26	19	43	43	131
Human Resources	10	16	13	13	52
Laboratory	56	48	75	80	259
Manager	21	21	27	33	102
Manufacturing	26	32	49	38	145
Research	15	16	27	38	80
Research	54	53	67	67	292
Sales Executive	69	54	91	113	326
Sales Representative	12	21	27	23	83
Grand Total	289	280	442	459	1,470