

# Chocolates Sales Dataset

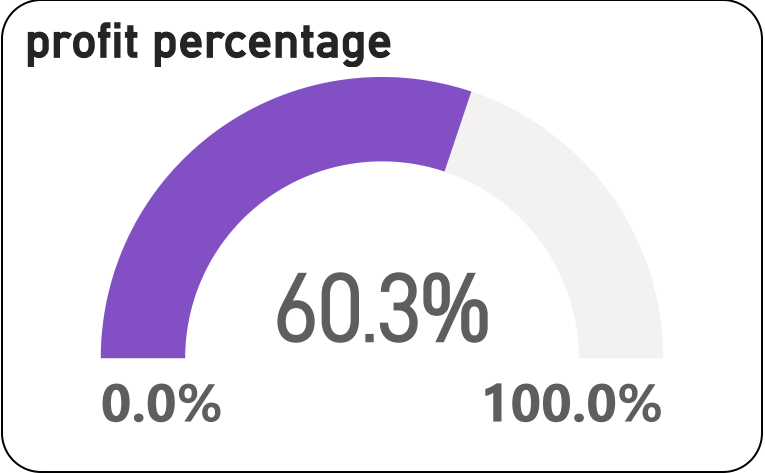
Category

Bars

Bites

Other

Total sales \$34.04M	Total boxes 2M	Total cost \$14M	total profit \$21M	LBS count 624
-------------------------	-------------------	---------------------	-----------------------	------------------



Total sales

Total boxes

Total shipments

Total cost

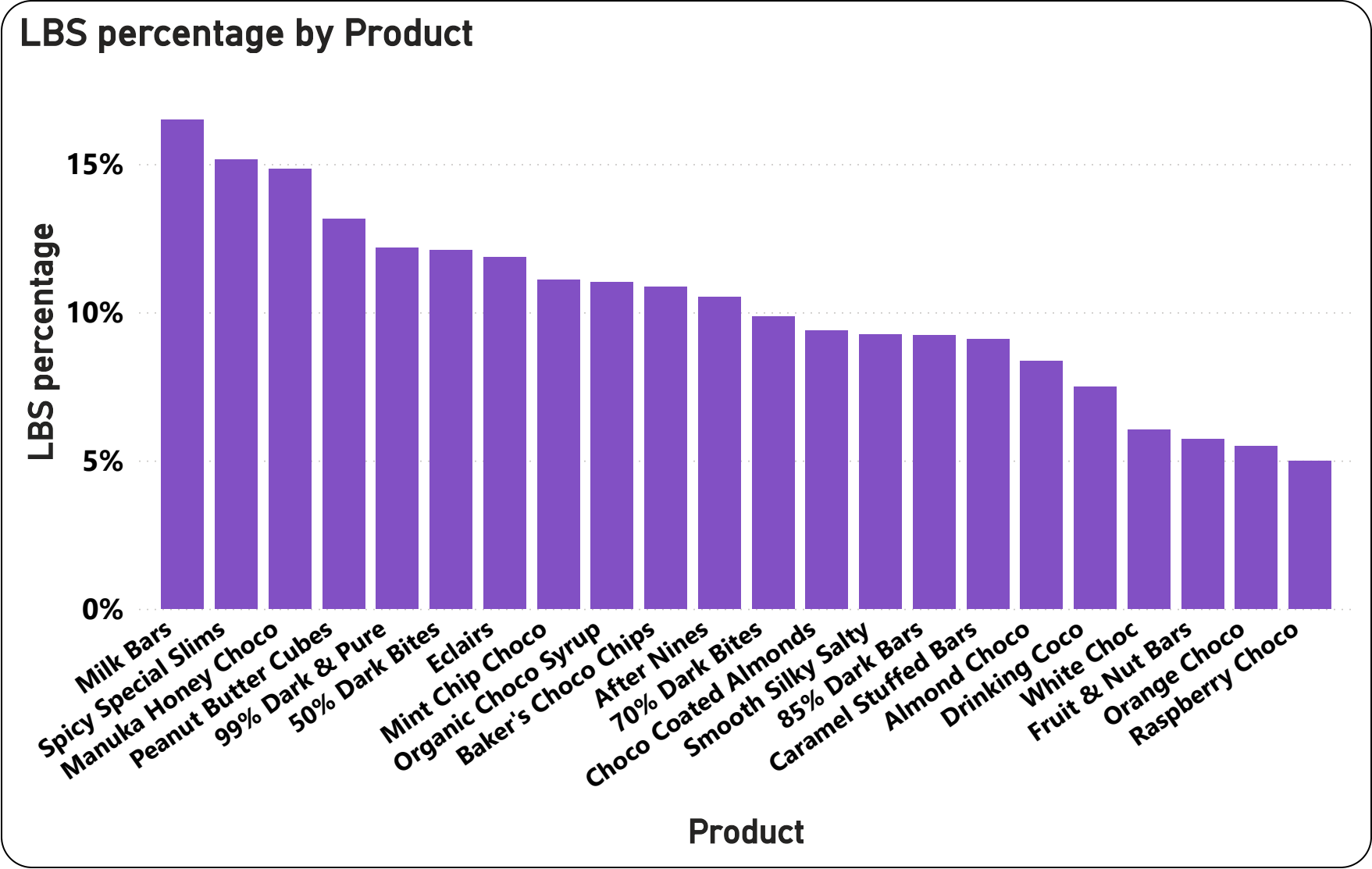
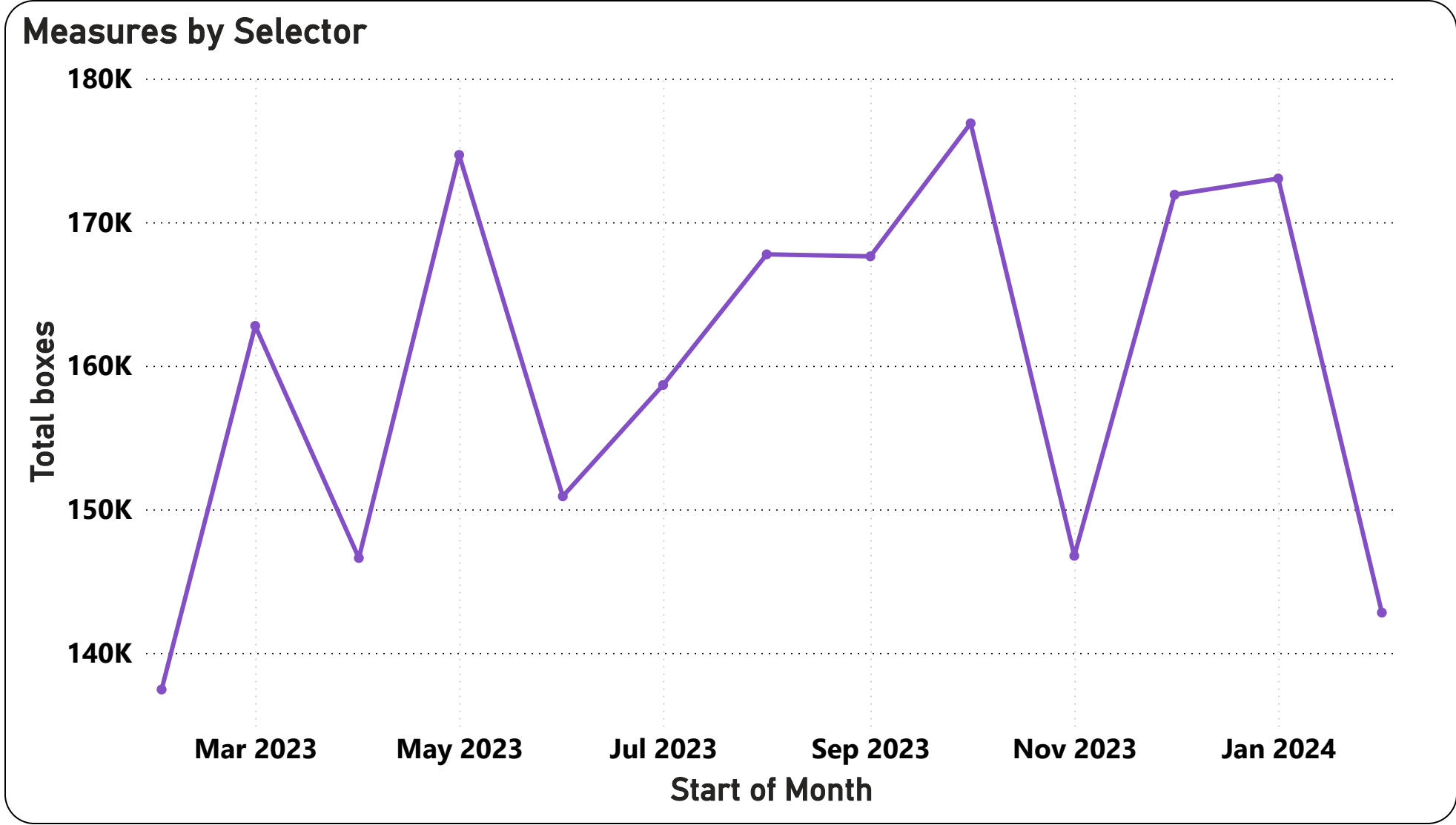
total profit

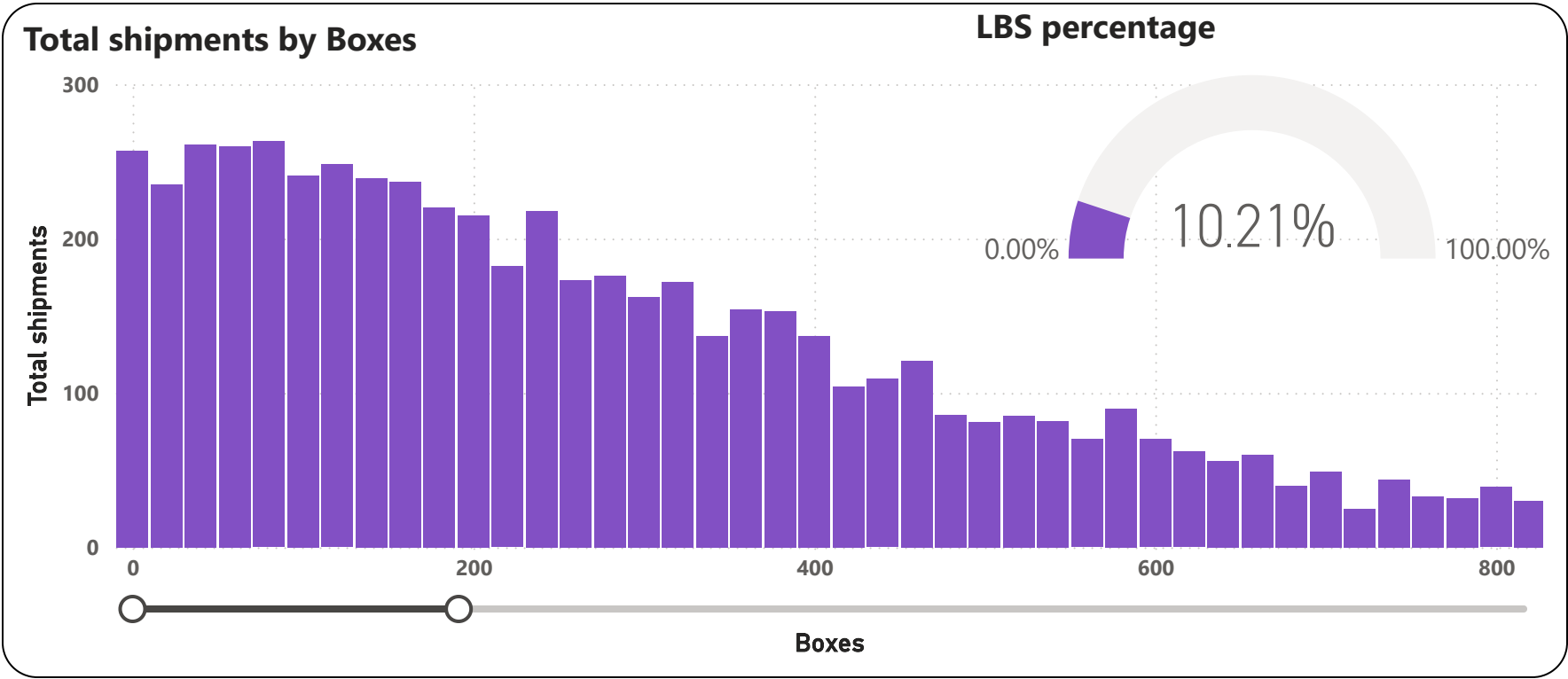
Sales Person

All

Geography

All





Product	sales	profit	profit percentage	LBS percentage
50% Dark Bites	\$13,35,388.50	\$3,63,063	27.2%	12.09%
70% Dark Bites	\$12,23,093.25	\$7,12,511	58.3%	9.85%
85% Dark Bars	\$12,92,051.25	\$4,62,129	35.8%	9.23%
99% Dark & Pure	\$19,75,833.00	\$14,61,680	74.0%	12.19%
After Nines	\$18,23,679.00	\$10,13,054	55.6%	10.53%
Almond Choco	\$17,88,435.00	\$12,80,686	71.6%	8.36%
Baker's Choco Chips	\$14,70,161.25	\$2,55,272	17.4%	10.87%
Caramel Stuffed Bars	\$16,11,429.75	\$6,23,206	38.7%	9.09%
Choco Coated Almonds	\$12,36,267.00	\$9,44,329	76.4%	9.39%
Drinking Coco	\$14,20,798.50	\$3,79,067	26.7%	7.49%

Picture	Sales person	sales	profit	profit percentage	LBS percentage	
	Brien Boise	\$13,07,101.50	\$8,14,999	62.4%	9.62%	✓
	Camilla Castle	\$13,98,226.50	\$8,53,802	61.1%	11.89%	✓
	Curtice Advani	\$13,86,668.25	\$8,35,607	60.3%	8.98%	✓
	Dotty Strutley	\$14,23,993.50	\$8,92,576	62.7%	12.08%	✓
	Gigi Bohling	\$13,65,106.50	\$8,58,416	62.9%	9.88%	✓
	Gunar Cockshoot	\$13,82,373.00	\$8,60,284	62.2%	10.74%	✓
	Husein Augar	\$14,73,072.75	\$9,26,895	62.9%	13.28%	✓
	Jehu Rudeforth	\$13,88,151.00	\$8,53,163	61.5%	7.26%	✓
	Kaine Padly	\$13,80,399.75	\$8,44,962	61.2%	10.93%	✓
	Kelci Walkden	\$15,17,602.50	\$9,88,320	65.1%	10.53%	✓
	Marney O'Breen	\$13,25,385.00	\$8,84,148	66.7%	13.48%	✓
	Rafaelita Blaksland	\$15,02,559.00	\$9,58,816	63.8%	8.24%	✓

