

# Cucumber Report

06-Dec-2024, 12:19:22 pm

Start : Dec 06, 11:56:16.918 am

End : Dec 06, 12:19:21.232 pm

Duration : 23 m 4.314 s

Features

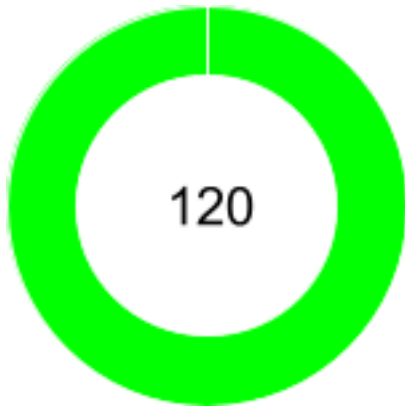
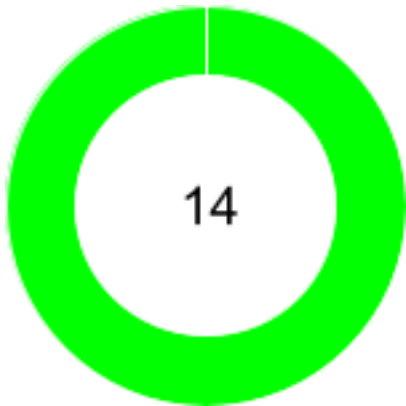
Scenarios

Steps

PASSED - 1  
FAILED - 0  
SKIPPED - 0

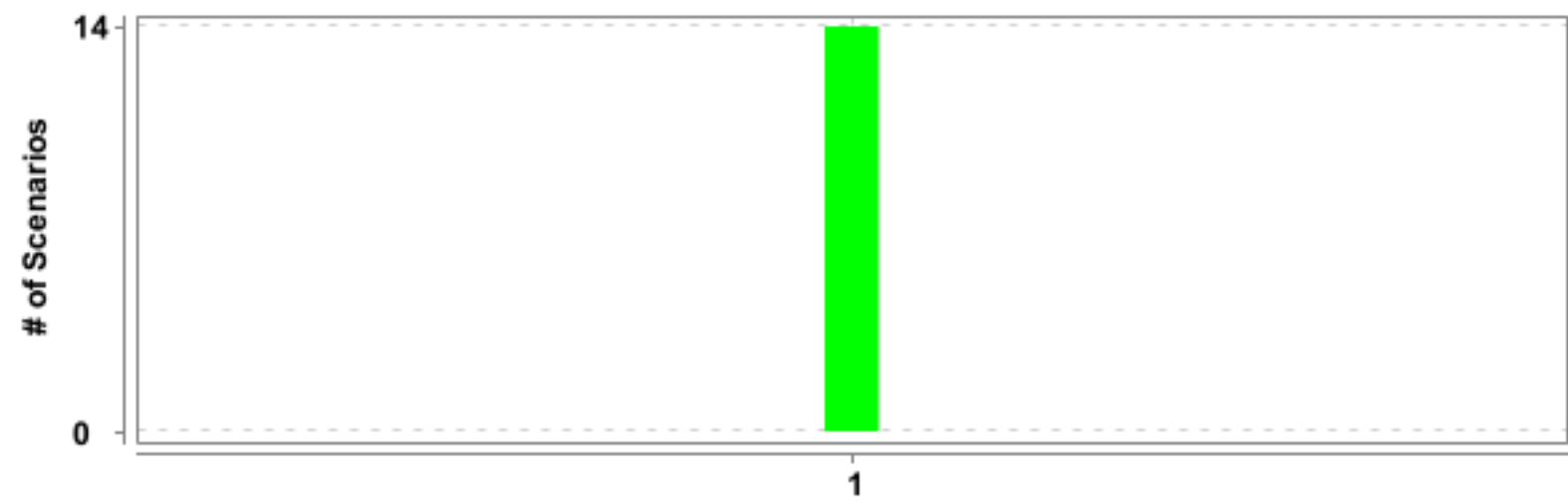
PASSED - 14  
FAILED - 0  
SKIPPED - 0

PASSED - 120  
FAILED - 0  
SKIPPED - 0

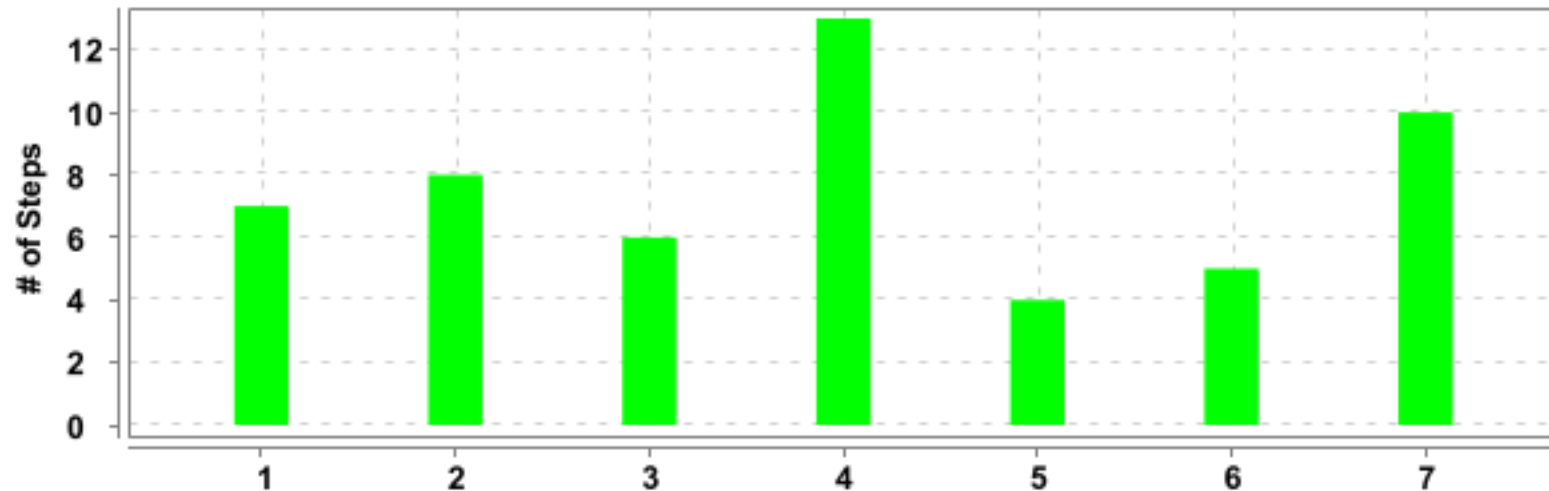


Feature		Scenario				Step			
Name	Duration	T	P	F	S	T	P	F	S
<u>Cirque Healthcare! Application it has managing the patients treatment process</u>	23 m 4.314 s	14	14	0	0	120	120	0	0

<b>Tag</b>	<b>Scenario</b>				<b>Feature</b>			
<b>Name</b>	<b><i>T</i></b>	<b><i>P</i></b>	<b><i>F</i></b>	<b><i>S</i></b>	<b><i>T</i></b>	<b><i>P</i></b>	<b><i>F</i></b>	<b><i>S</i></b>
@login	1	1	0	0	1	1	0	0
@Add	12	12	0	0	1	1	0	0

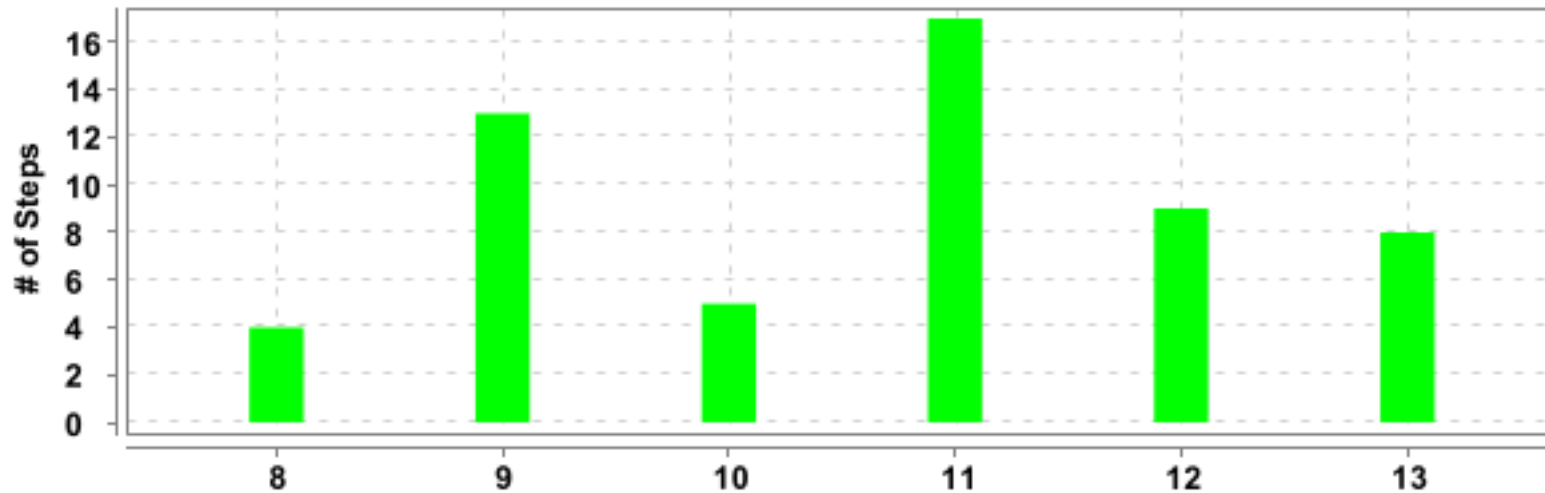


#	Feature Name	T	P	F	S	Duration
1	<u>Cirque Healthcare! Application it has managing the patients treatment process</u>	14	14	0	0	23 m 4.314 s



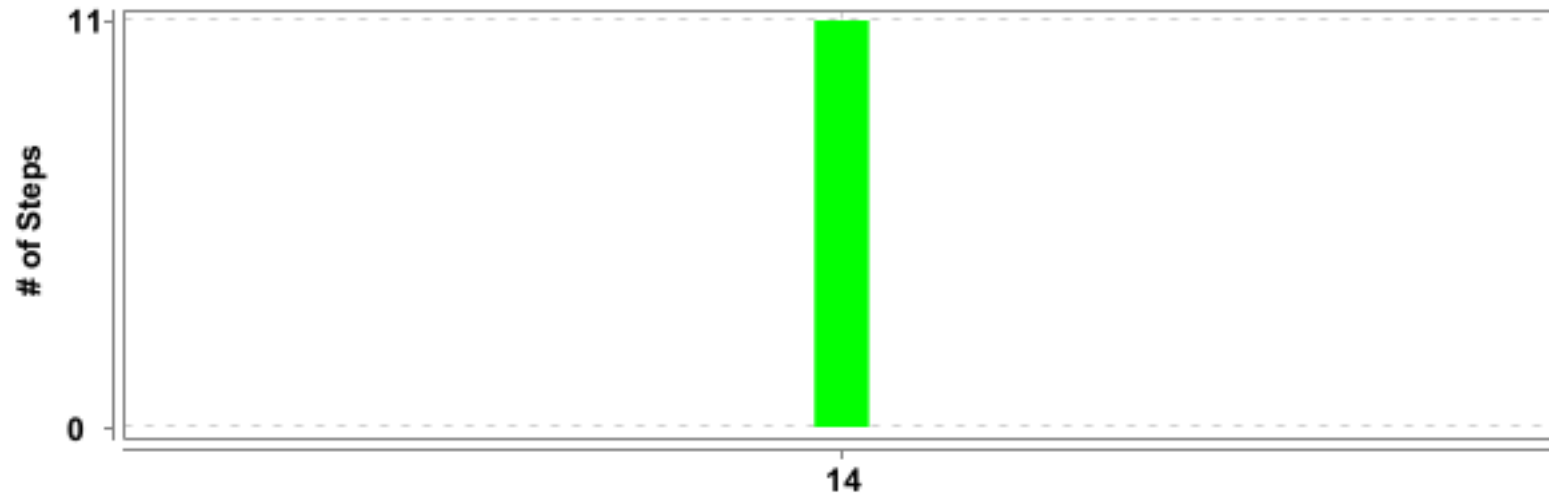
#	Feature Name	Scenario Name	T	P	F	S	Duration
1	<u>Cirque Healthcare! Application it has managing the patients treatment *</u>	<u>User was login into the Application</u>	7	7	0	0	56.168 s
2	<u>Cirque Healthcare! Application it has managing the patients treatment *</u>	<u>User Navigated to Account Manager Menu and Add New Account Manager</u>	8	8	0	0	1 m 18.773 s
3	<u>Cirque Healthcare! Application it has managing the patients treatment *</u>	<u>Edit Account Manager Information</u>	6	6	0	0	55.148 s
4	<u>Cirque Healthcare! Application it has managing the patients treatment *</u>	<u>User Navigated to Service Location Menu and Add Service Location</u>	13	13	0	0	2 m 41.668 s
5	<u>Cirque Healthcare! Application it has managing the patients treatment *</u>	<u>Edit Service Location Information in Service Location Menu</u>	4	4	0	0	1 m 3.161 s
6	<u>Cirque Healthcare! Application it has managing the patients treatment *</u>	<u>User can able to assign the form to service location in Manage Form Menu</u>	5	5	0	0	2 m 10.666 s
7	<u>Cirque Healthcare! Application it has managing the patients treatment *</u>	<u>User Can add new provider in Manage Providers Menu</u>	10	10	0	0	2 m 17.393 s

\* The feature name and/or scenario name has been cropped to fit in the available space.



#	Feature Name	Scenario Name	T	P	F	S	Duration
8	<u>Cirque Healthcare! Application it has managing the patients treatment *</u>	<u>Edit Provider Information in Manage Providers Menu</u>	4	4	0	0	1 m 13.803 s
9	<u>Cirque Healthcare! Application it has managing the patients treatment *</u>	<u>User can able to send Patient Registration Invite Link in Manage Patient Menu</u>	13	13	0	0	1 m 44.529 s
10	<u>Cirque Healthcare! Application it has managing the patients treatment *</u>	<u>Patient was Login into Patient Registration Portal</u>	5	5	0	0	50.079 s
11	<u>Cirque Healthcare! Application it has managing the patients treatment *</u>	<u>Patient was entering the Patient Information details</u>	17	17	0	0	2 m 32.866 s
12	<u>Cirque Healthcare! Application it has managing the patients treatment *</u>	<u>Admin Login the Application to verify the Patient payment transaction was succeeded</u>	9	9	0	0	2 m 1.676 s
13	<u>Cirque Healthcare! Application it has managing the patients treatment *</u>	<u>User Check the Patient Census Lists in Census List Menu</u>	8	8	0	0	1 m 43.951 s



\* The feature name and/or scenario name has been cropped to fit in the available space.



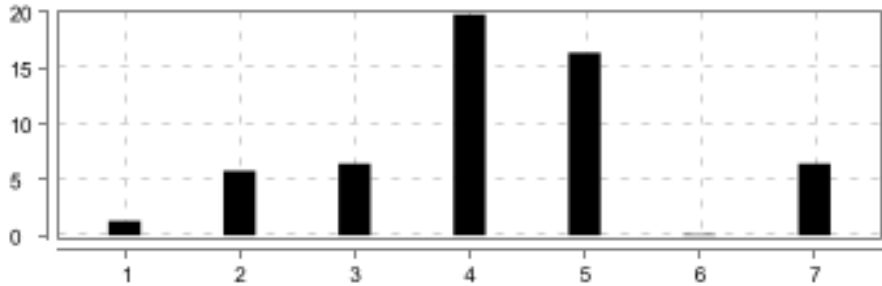

#	Feature Name	Scenario Name	T	P	F	S	Duration
14	<u>Cirque Healthcare! Application it has managing the patients treatment *</u>	<u>User can change the Password by themselves</u>	11	11	0	0	1 m 34.202 s

\* The feature name and/or scenario name has been cropped to fit in the available space.

## Cirque Healthcare! Application it has managing the patients treatment process

<b>PASSED</b>	<b>DURATION - 23 m 4.314 s</b>	Scenarios Total - 14 Pass - 14 Fail - 0 Skip - 0		Steps Total - 120 Pass - 120 Fail - 0 Skip - 0	
/ 11:56:16.918 am // 12:19:21.232 pm /					

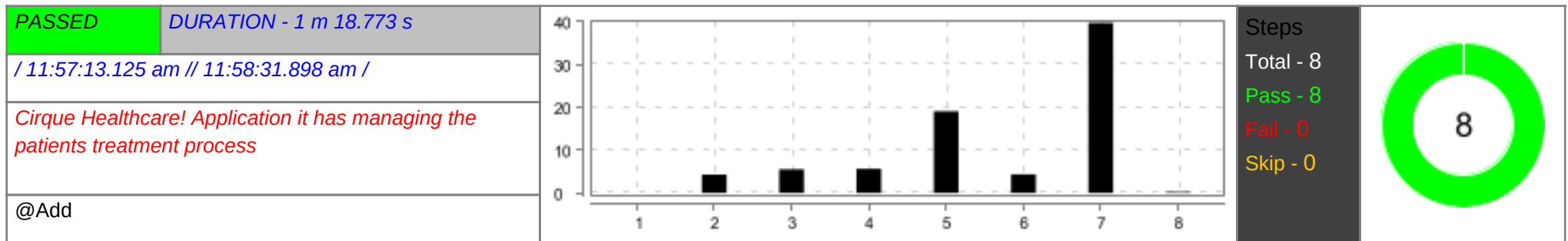
## User was login into the Application

<b>PASSED</b>	<b>DURATION - 56.168 s</b>		Steps Total - 7 Pass - 7 Fail - 0 Skip - 0	
/ 11:56:16.922 am // 11:57:13.090 am /				
Cirque Healthcare! Application it has managing the patients treatment process				
@login				

#	Step / Hook Details	Status	Duration
1	Given User launch the URL "https://cirque.sgssys.info/login"	PASSED	1.290 s
2	When Verify the User has been navigated to Application login page	PASSED	5.764 s
3	And User enter the Username name into Username field	PASSED	6.410 s
4	And Enter Invalid Username and Valid Password	PASSED	19.808 s
5	And Enter Valid Username and Invalid Password	PASSED	16.372 s
6	And Click on the login Button	PASSED	0.078 s
7	Then Employer navigated to Employer Dashboard page	PASSED	6.413 s

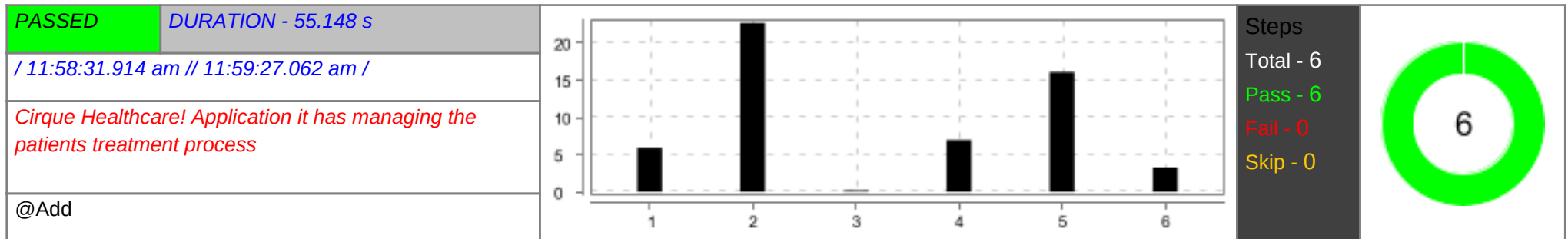
## User Navigated to Account Manager Menu and Add New Account Manager





#	Step / Hook Details	Status	Duration
1	Given User Click the Account Manager Menu	PASSED	0.007 s
2	When User click the Add Account Manager button	PASSED	4.274 s
3	And User enter input into the Last and First Name fields	PASSED	5.506 s
4	And User enter input into the Phone Number and Email address fields	PASSED	5.634 s
5	And User Choose the Commission Type	PASSED	19.082 s
6	And User Click the close Icon to get the Confirmation Popup	PASSED	4.343 s
7	And Enter the Account Manager details	PASSED	39.692 s
8	And Click the Add button to create the Account Manager	PASSED	0.221 s

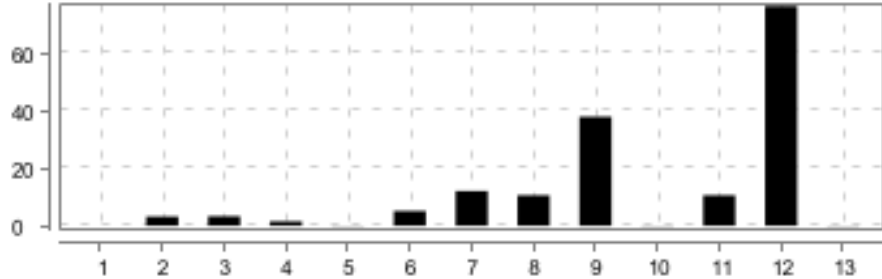
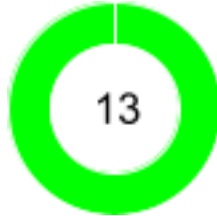
### Edit Account Manager Information



#	Step / Hook Details	Status	Duration
1	And Download the Excel and PDF files	PASSED	5.924 s
2	And Search the added Account Manager listed in the resultant Grid	PASSED	22.718 s
3	And User click the Edit the Account Manager Details	PASSED	0.158 s
4	And User Click the close Icon to getting the Confirmation popup	PASSED	6.944 s
5	And User again Click Edit icon to change the Account Manager informations	PASSED	16.109 s

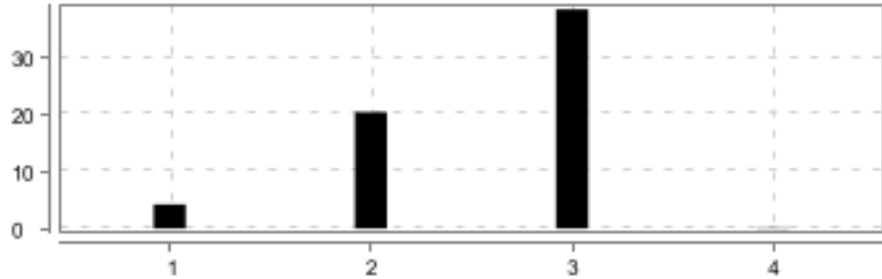

#	Step / Hook Details	Status	Duration
6	Then User Update the Account Manager Details	PASSED	3.289 s

### User Navigated to Service Location Menu and Add Service Location

PASSED	DURATION - 2 m 41.668 s		Steps Total - 13 Pass - 13 Fail - 0 Skip - 0	
/ 11:59:27.078 am // 12:02:08.746 pm /				
Cirque Healthcare! Application it has managing the patients treatment process				
@Add				

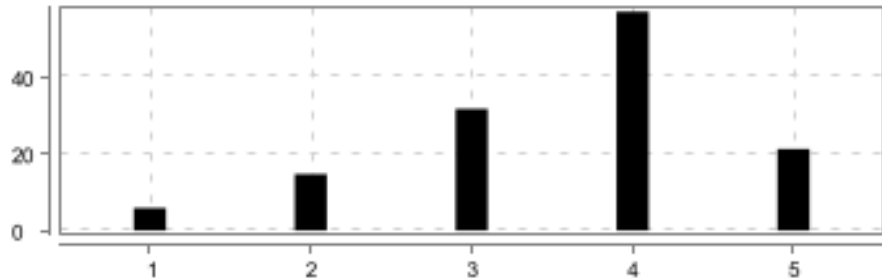

#	Step / Hook Details	Status	Duration
1	Given User click the Service Location Menu	PASSED	0.047 s
2	When User click the Add New Service Location button	PASSED	3.166 s
3	And User enter location input into Location Name field	PASSED	3.343 s
4	And User enter the Location Address1 and Address2	PASSED	1.466 s
5	And User enter the input into City field	PASSED	0.143 s
6	And User Select the value from State dropdown	PASSED	5.185 s
7	And User enter the input into zip code and Phone number fields	PASSED	12.176 s
8	And User enter the input into email and Website URL fields	PASSED	10.603 s
9	And User select the Account Manager and Procedures value from the dropdown	PASSED	38.026 s
10	And User choose the Service logo	PASSED	0.158 s
11	And User Click to close the Add Service location popup	PASSED	10.606 s
12	And User again Enter the Service Location details	PASSED	1 m 16.653 s
13	And Click the Add button to create the Service Location	PASSED	0.085 s

### Edit Service Location Information in Service Location Menu

<div>PASSED</div>	<div>DURATION - 1 m 3.161 s</div>	<div></div>	<div>Steps</div> <div>Total - 4</div> <div>Pass - 4</div> <div>Fail - 0</div> <div>Skip - 0</div>	<div></div>
<div>/ 12:02:08.758 pm // 12:03:11.919 pm /</div>				
<div>Cirque Healthcare! Application it has managing the patients treatment process</div>				
<div>@Add</div>				

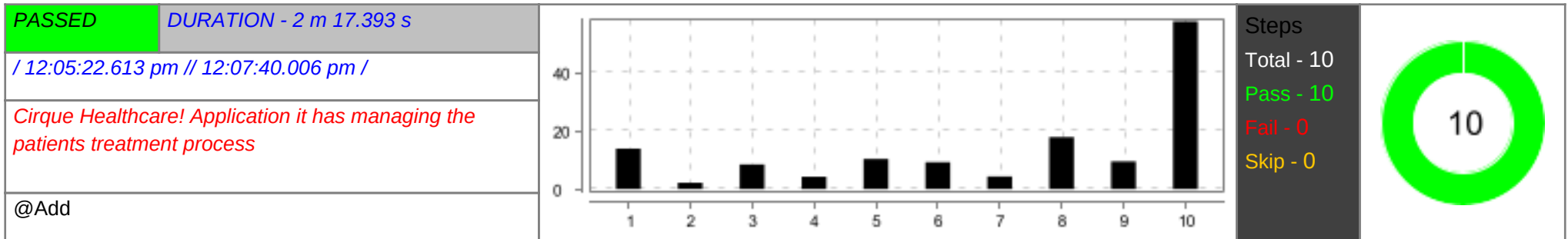
#	Step / Hook Details	Status	Duration
1	And Download the service location Excel and PDF files	PASSED	4.212 s
2	And User click the Edit the Service Location Details	PASSED	20.434 s
3	And User again Click Edit icon to change the Service Location informations	PASSED	38.417 s
4	Then User Update the Service Location Details	PASSED	0.094 s

### User can able to assign the form to service location in Manage Form Menu

<div>PASSED</div>	<div>DURATION - 2 m 10.666 s</div>	<div></div>	<div>Steps</div> <div>Total - 5</div> <div>Pass - 5</div> <div>Fail - 0</div> <div>Skip - 0</div>	<div></div>
<div>/ 12:03:11.932 pm // 12:05:22.598 pm /</div>				
<div>Cirque Healthcare! Application it has managing the patients treatment process</div>				
<div>@Add</div>				

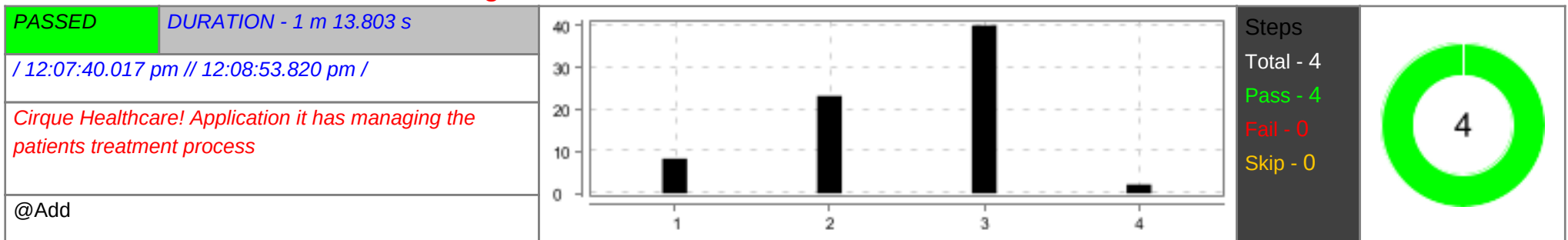
#	Step / Hook Details	Status	Duration
1	Given User Click to navigate Manage Form menu	PASSED	5.890 s
2	When User click View Icon to view the Forms	PASSED	14.720 s
3	And User click to Edit the Forms	PASSED	31.732 s
4	And User Assign the Service Location	PASSED	57.034 s
5	And User Update the assigned service Location	PASSED	21.286 s

### User Can add new provider in Manage Providers Menu



#	Step / Hook Details	Status	Duration
1	Given User Click to navigate Manage Providers menu	PASSED	13.845 s
2	And User click the Add Manager Providers button	PASSED	2.142 s
3	And User enter the provider Last Name and First Name	PASSED	8.474 s
4	And User select the provider suffix from the dropdown field	PASSED	4.189 s
5	And User enter the provider Phone Number and Email address	PASSED	10.363 s
6	And User select the provider State from the dropdown field.	PASSED	9.220 s
7	And User enter the provider Medical License Number and NPI number	PASSED	4.304 s
8	And User provider mapping the Account Manager from the dropdown field	PASSED	17.812 s
9	And User check the Cancel Confirmation popup is displayed	PASSED	9.496 s
10	And user Add the New Provider account	PASSED	57.517 s

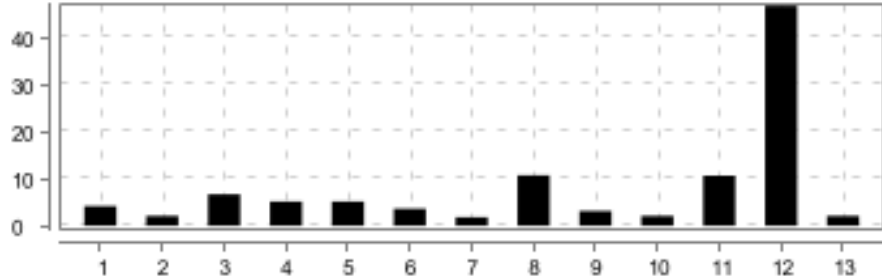
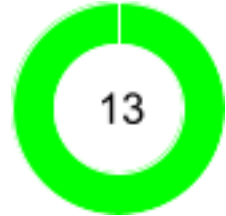
### Edit Provider Information in Manage Providers Menu



#	Step / Hook Details	Status	Duration
1	Given Download to Export Providers List to Excel and PDF files	PASSED	8.319 s
2	When User click the Edit button from the provider Grid list	PASSED	23.261 s
3	And User again Click Edit icon to change the Provider informations	PASSED	40.115 s

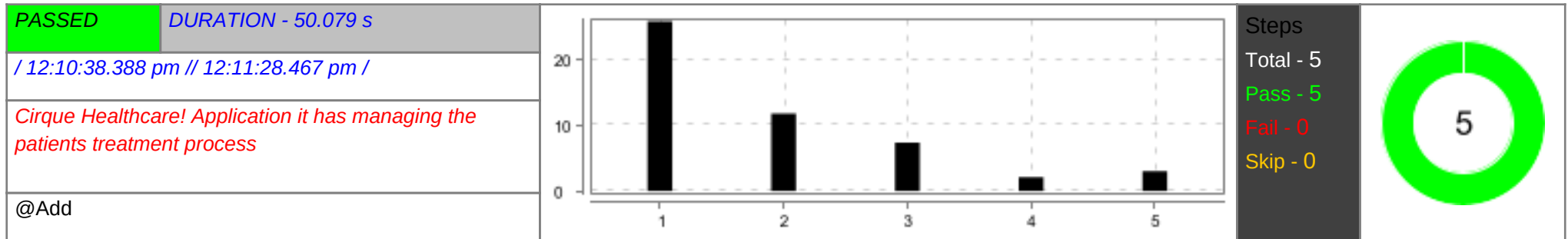
#	Step / Hook Details	Status	Duration
4	Then User Update the Provider Details	PASSED	2.103 s

### User can able to send Patient Registration Invite Link in Manage Patient Menu

PASSED	DURATION - 1 m 44.529 s		Steps Total - 13 Pass - 13 Fail - 0 Skip - 0	
/ 12:08:53.851 pm // 12:10:38.380 pm /				
Cirque Healthcare! Application it has managing the patients treatment process				
@Add				

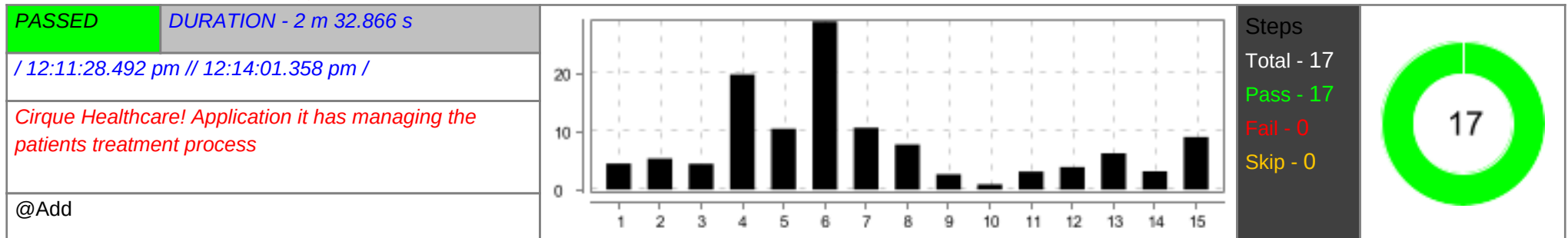
#	Step / Hook Details	Status	Duration
1	Given User click the Manage Patients Menu to redirected to manage patient page	PASSED	4.203 s
2	And User click the Add Manager patients button	PASSED	2.128 s
3	And User select the Service Location Name from the dropdown field	PASSED	6.730 s
4	And User select the Provider Name from the dropdown field	PASSED	5.197 s
5	And User select the Account Manager Name from the dropdown field	PASSED	5.191 s
6	And User enter the Patient Last Name and First Name	PASSED	3.607 s
7	And User select the Patient DOB from the Date picker	PASSED	1.833 s
8	And User enter the Patient Phone Number and Email Address	PASSED	10.715 s
9	And User select the Procedure Name from the dropdown field	PASSED	3.178 s
10	And User Select the invite sharing Preference	PASSED	2.130 s
11	And User Close the Add Patient Popup	PASSED	10.650 s
12	And User Click the Share Link button	PASSED	46.879 s
13	Then User Check the Invite has been received to Patient email address	PASSED	2.074 s

### Patient was Login into Patient Registration Portal



#	Step / Hook Details	Status	Duration
1	Given Patient Click the Registration Invite Link	PASSED	25.820 s
2	And Patient Enter the Last Name into LastName field	PASSED	11.796 s
3	And Patient Enter the DOB into DOB field	PASSED	7.347 s
4	And Patient click to verify button	PASSED	2.096 s
5	Then Patient should navigate to Patient Registration Page	PASSED	3.018 s

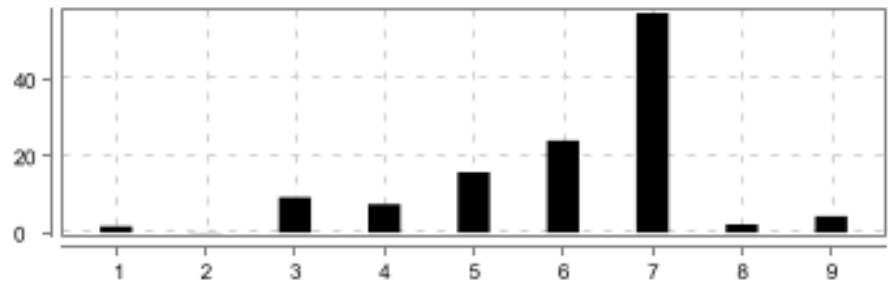

### Patient was entering the Patient Information details



#	Step / Hook Details	Status	Duration
1	Given patient entering patient SSN and Address	PASSED	4.462 s
2	When Patient entering city and Select state from the dropdown	PASSED	5.324 s
3	And Patient entering Zipcode and Modify the Phone and Email	PASSED	4.431 s
4	And Select is patient a minor radio button	PASSED	19.806 s
5	And Patient click the same As checkbox and unchecked up the sameAs checkbox	PASSED	10.460 s
6	And Patient entering Parent or Legal Guardian information	PASSED	28.876 s
7	And Patient select the insurance information radio button	PASSED	10.633 s
8	And Entering Patient Insurance information details	PASSED	7.757 s

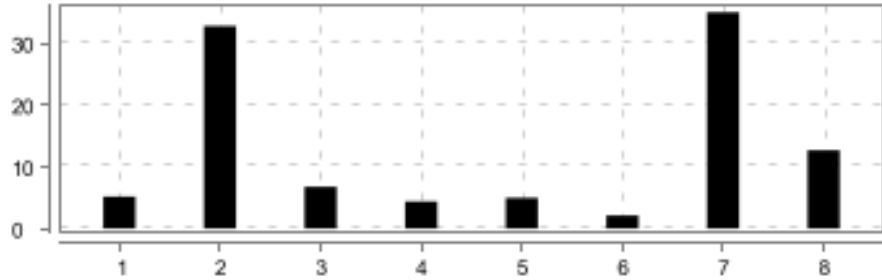

#	Step / Hook Details	Status	Duration
9	And User checkedUp the confirm this information is accurate checkbox	PASSED	2.623 s
10	And patient entering digital signature	PASSED	0.897 s
11	And Patient moved to next form tab by clicking the next button	PASSED	3.121 s
12	And User Entering the Digital signature	PASSED	3.891 s
13	And Click the Prev button to check the Patient Informations	PASSED	6.253 s
14	And Click the Proceed to Pay to redirected to payment Page	PASSED	3.128 s
15	And User Enter payment card details	PASSED	9.033 s
16	And User click the Pay button	PASSED	2.115 s
17	Then Patient should navigate the Payment Status page	PASSED	30.050 s

### Admin Login the Application to verify the Patient payment transaction was succeeded

PASSED		DURATION - 2 m 1.676 s			Steps Total - 9 Pass - 9 Fail - 0 Skip - 0	
/ 12:14:01.387 pm // 12:16:03.063 pm /						
Cirque Healthcare! Application it has managing the patients treatment process						
@Add						

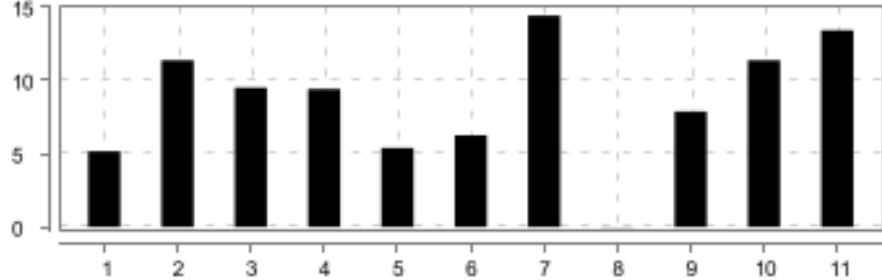

#	Step / Hook Details	Status	Duration
1	Given User navigated to Manage payment Menu	PASSED	1.651 s
2	When User click the Manage Payment Menu	PASSED	0.051 s
3	And User pick the From date and To date from the Date Picker	PASSED	9.164 s
4	And User filtering the Payment list by using Date Range filter	PASSED	7.401 s
5	And User Click the Search button to filter the data	PASSED	15.740 s
6	And User Click the Reset button to get all the datas	PASSED	24.003 s
7	And User filtering the data by using Quick search options	PASSED	57.267 s
8	And User Click the Payment receipt download icon	PASSED	2.129 s
9	Then User Exporting the payment lists to Excel and PDF file	PASSED	4.267 s

### User Check the Patient Census Lists in Census List Menu

<div>PASSED</div>	<div>DURATION - 1 m 43.951 s</div>	<div></div>	<div>Steps</div> <div>Total - 8</div> <div>Pass - 8</div> <div>Fail - 0</div> <div>Skip - 0</div>	<div></div>
<div>/ 12:16:03.070 pm // 12:17:47.021 pm /</div>				
<div>Cirque Healthcare! Application it has managing the patients treatment process</div>				
<div>@Add</div>				

#	Step / Hook Details	Status	Duration
1	Given User click Census List Menu to redirected to Census List Page	PASSED	5.183 s
2	When User filtering the Pending Census data by using Quick search options	PASSED	32.800 s
3	And User click the Edit Status icon in the Grid list	PASSED	6.781 s
4	And User change the Patient Status From the dropdown	PASSED	4.376 s
5	And User click Update button to change the Patient Status	PASSED	4.978 s
6	And User check the Changed Patient data moved to completed Grid list	PASSED	2.138 s
7	And User filtering the Completed Census data by using Quick search options	PASSED	35.006 s
8	Then User Exporting the Census lists to Excel and PDF file	PASSED	12.683 s

### User can change the Password by themselves

<div>PASSED</div>	<div>DURATION - 1 m 34.202 s</div>	<div></div>	<div><div>Steps</div><div>Total - 11</div><div>Pass - 11</div><div>Fail - 0</div><div>Skip - 0</div></div> <div></div>
<div>/ 12:17:47.030 pm // 12:19:21.232 pm /</div>			
<div>Cirque Healthcare! Application it has managing the patients treatment process</div>			

#	Step / Hook Details	Status	Duration
1	Given User click Settings menu to redirected to Change Password Page	PASSED	5.173 s
2	When User click entering Old Password into Old Password field	PASSED	11.368 s
3	And User entering the New Password into New Password Field	PASSED	9.497 s
4	And User entering the Confirm New Password into Confirm New Password Field	PASSED	9.419 s
5	And User check the New and Confirm New Password field with invalid input	PASSED	5.383 s



#	Step / Hook Details	Status	Duration
6	And User check the New and Confirm New Password field with valid input	PASSED	6.250 s
7	And User check the Confirmation Popup is presented	PASSED	14.418 s
8	And User check the successfully logged out from the Application after click the ok button	PASSED	0.019 s
9	And User verify the Login with old password	PASSED	7.878 s
10	And User verify the login with newly changed Password	PASSED	11.373 s
11	Then User should be logged in to Application	PASSED	13.417 s