


# MANUAL DE INSTALACION DE PROYECTO FINAL APP BOTICA

## 1. PRIMERO IREMOS A NUESTRO NAVEGADOR Y DESCARGAMOS LA IDE DE NETBEANS 17 , JUNTO CON SU JDK COMPATIBLE



localhost / 127.0.0.1 / botica / cc x susanaarbu/proyectobotica x Apache Downloads x +

apache.org/dyn/closer.cgi/netbeans/netbeans-installers/17/Apache-NetBeans-17-bin-windows-x64.exe

News About Make a Donation The Apache Way Join Us Downloads

THE APACHE SOFTWARE FOUNDATION ESTABLISHED 1999

COMMUNITY-LED DEVELOPMENT "THE APACHE WAY"

Projects People Community License Sponsors

We suggest the following site for your download:  
<https://d1cdn.apache.org/netbeans/netbeans-installers/17/Apache-NetBeans-17-bin-windows-x64.exe>

Alternative download locations are suggested below.

It is essential that you verify the integrity of the downloaded file using the PGP signature (.asc file) or a hash (.md5 or .sha\* file).

### HTTP

<https://d1cdn.apache.org/netbeans/netbeans-installers/17/Apache-NetBeans-17-bin-windows-x64.exe>

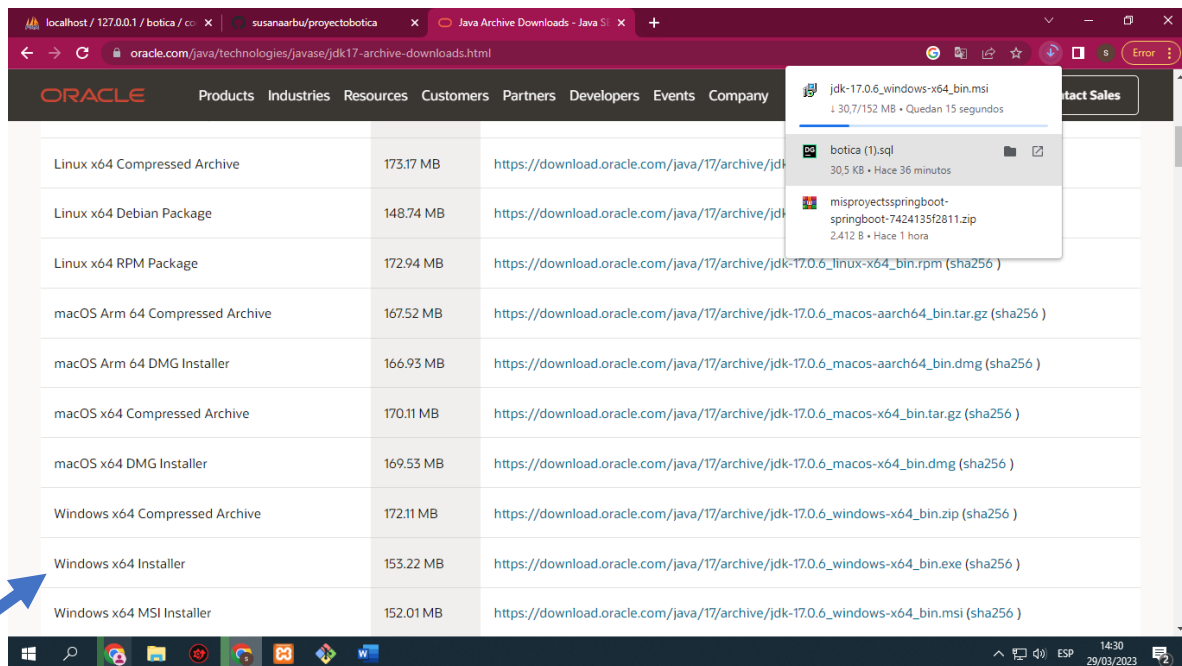
### BACKUP SITE

<https://d1cdn.apache.org/netbeans/netbeans-installers/17/Apache-NetBeans-17-bin-windows-x64.exe>

### VERIFY THE INTEGRITY OF THE FILES

It is essential that you verify the integrity of the downloaded file using the PGP signature (.asc file) or a hash (.md5 or .sha\* file). Please read Verifying Apache Software Foundation Releases for more information on why you should verify our releases.

<https://d1cdn.apache.org/netbeans/netbeans-installers/17/Apache-NetBeans-17-bin-windows-x64.exe> as well as the .asc signature file for the relevant distribution.



localhost / 127.0.0.1 / botica / cc x susanaarbu/proyectobotica x Java Archive Downloads - Java SE x +

oracle.com/java/technologies/javase/jdk17-archive-downloads.html

ORACLE Products Industries Resources Customers Partners Developers Events Company

Linux x64 Compressed Archive	173.17 MB	<a href="https://download.oracle.com/java/17/archive/jdk-17.0.6_linux-x64_bin.tar.gz">https://download.oracle.com/java/17/archive/jdk-17.0.6_linux-x64_bin.tar.gz</a> (sha256 )
Linux x64 Debian Package	148.74 MB	<a href="https://download.oracle.com/java/17/archive/jdk-17.0.6_linux-x64_bin.deb">https://download.oracle.com/java/17/archive/jdk-17.0.6_linux-x64_bin.deb</a> (sha256 )
Linux x64 RPM Package	172.94 MB	<a href="https://download.oracle.com/java/17/archive/jdk-17.0.6_linux-x64_bin.rpm">https://download.oracle.com/java/17/archive/jdk-17.0.6_linux-x64_bin.rpm</a> (sha256 )
macOS Arm 64 Compressed Archive	167.52 MB	<a href="https://download.oracle.com/java/17/archive/jdk-17.0.6_macos-aarch64_bin.tar.gz">https://download.oracle.com/java/17/archive/jdk-17.0.6_macos-aarch64_bin.tar.gz</a> (sha256 )
macOS Arm 64 DMG Installer	166.93 MB	<a href="https://download.oracle.com/java/17/archive/jdk-17.0.6_macos-aarch64_bin.dmg">https://download.oracle.com/java/17/archive/jdk-17.0.6_macos-aarch64_bin.dmg</a> (sha256 )
macOS x64 Compressed Archive	170.11 MB	<a href="https://download.oracle.com/java/17/archive/jdk-17.0.6_macos-x64_bin.tar.gz">https://download.oracle.com/java/17/archive/jdk-17.0.6_macos-x64_bin.tar.gz</a> (sha256 )
macOS x64 DMG Installer	169.53 MB	<a href="https://download.oracle.com/java/17/archive/jdk-17.0.6_macos-x64_bin.dmg">https://download.oracle.com/java/17/archive/jdk-17.0.6_macos-x64_bin.dmg</a> (sha256 )
Windows x64 Compressed Archive	172.11 MB	<a href="https://download.oracle.com/java/17/archive/jdk-17.0.6_windows-x64_bin.zip">https://download.oracle.com/java/17/archive/jdk-17.0.6_windows-x64_bin.zip</a> (sha256 )
Windows x64 Installer	153.22 MB	<a href="https://download.oracle.com/java/17/archive/jdk-17.0.6_windows-x64_bin.exe">https://download.oracle.com/java/17/archive/jdk-17.0.6_windows-x64_bin.exe</a> (sha256 )
Windows x64 MSI Installer	152.01 MB	<a href="https://download.oracle.com/java/17/archive/jdk-17.0.6_windows-x64_bin.msi">https://download.oracle.com/java/17/archive/jdk-17.0.6_windows-x64_bin.msi</a> (sha256 )

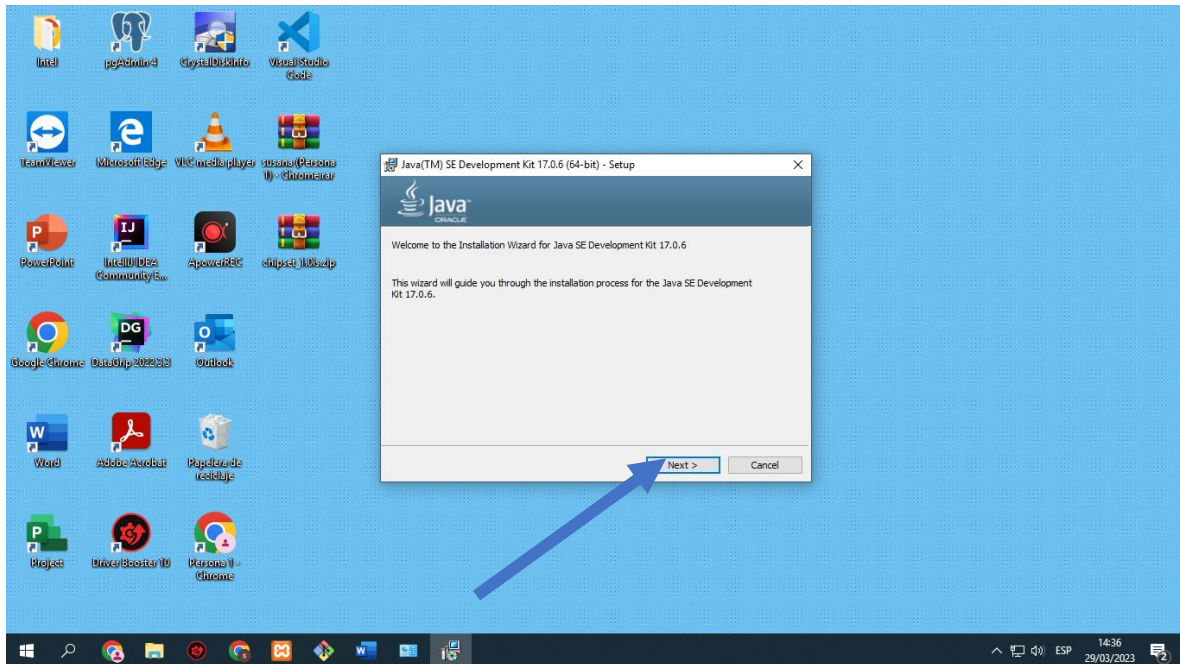
jdk-17.0.6\_windows-x64\_bin.msi  
↓ 30.7/152 MB • Quedan 15 segundos

botica (1).sql  
30.5 KB • Hace 36 minutos

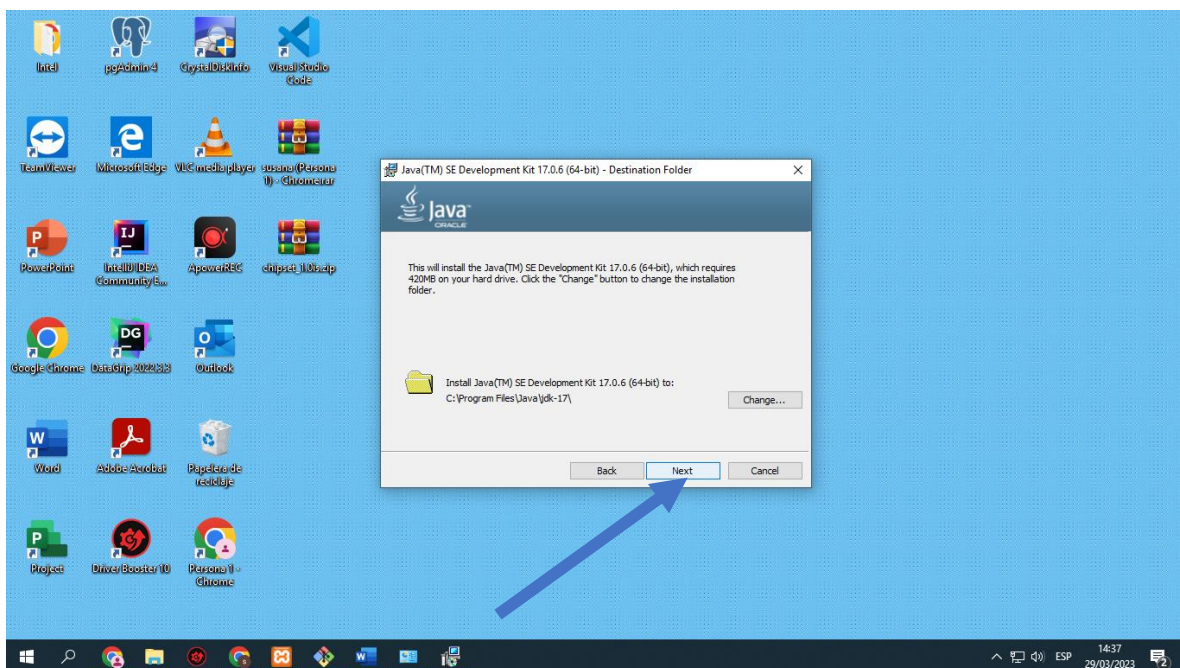
misproyectspringboot-springboot-7424135f2811.zip  
2.412 B • Hace 1 hora

## 2 .LUEGO INSTALAMOS EL JDK

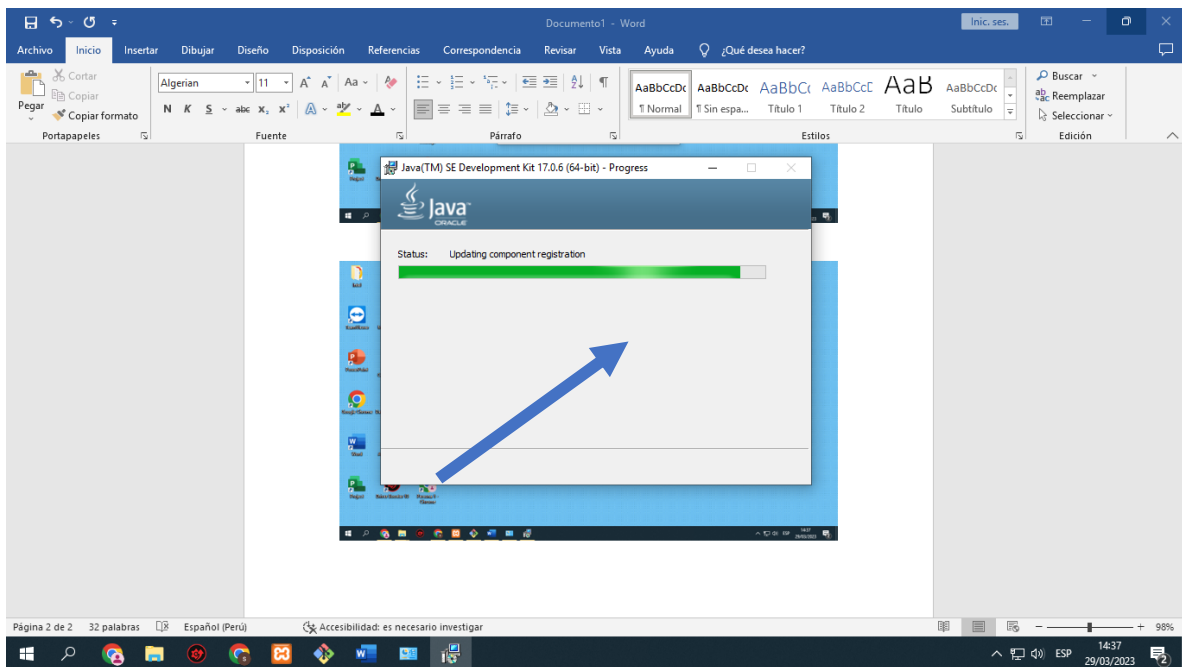
### - PASO 1



### - PASO 2

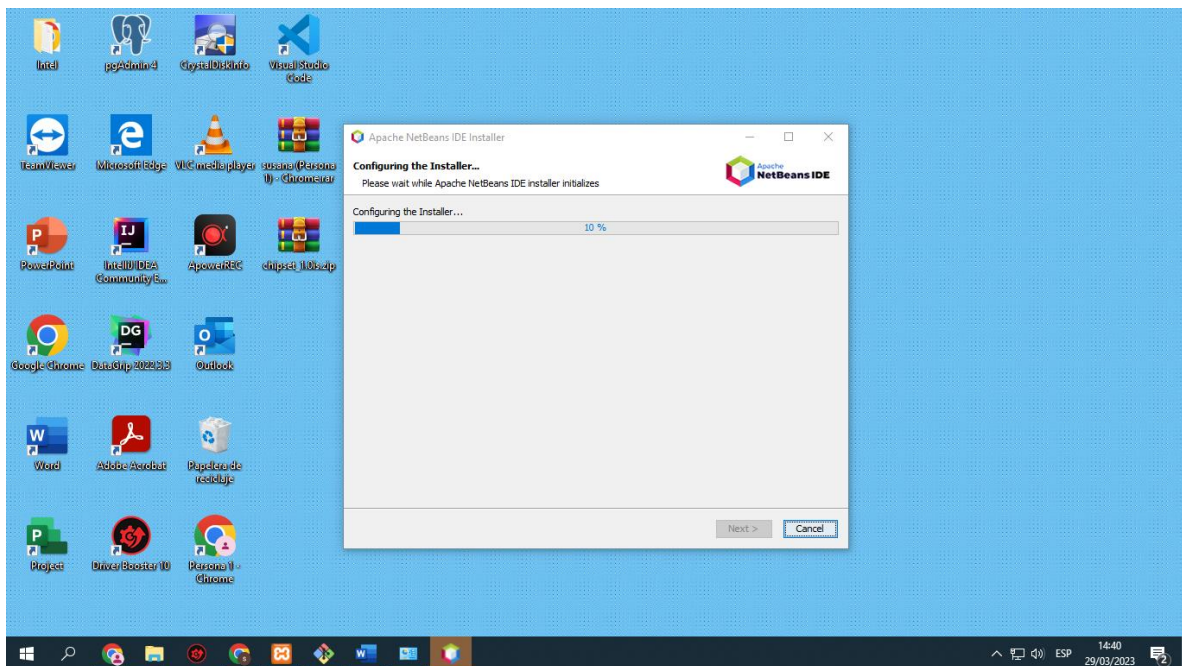


## -PASO 3

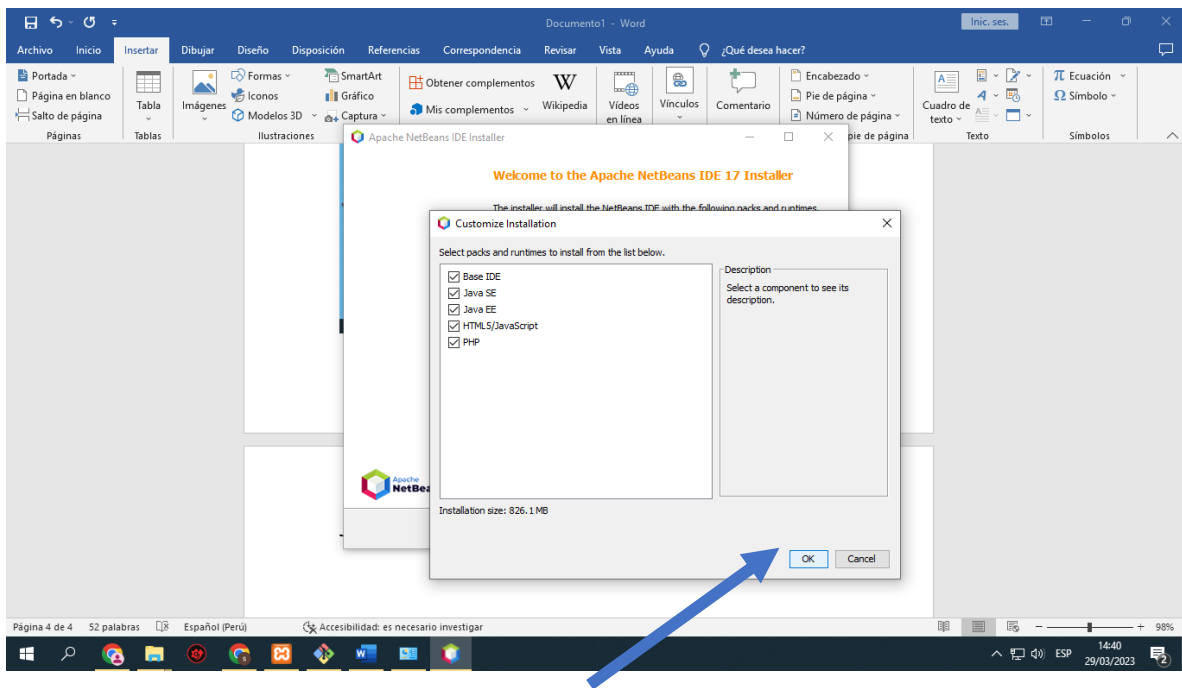


## 3. INSTALAMOS EL IDE NETBEANS VERSIÓN 17

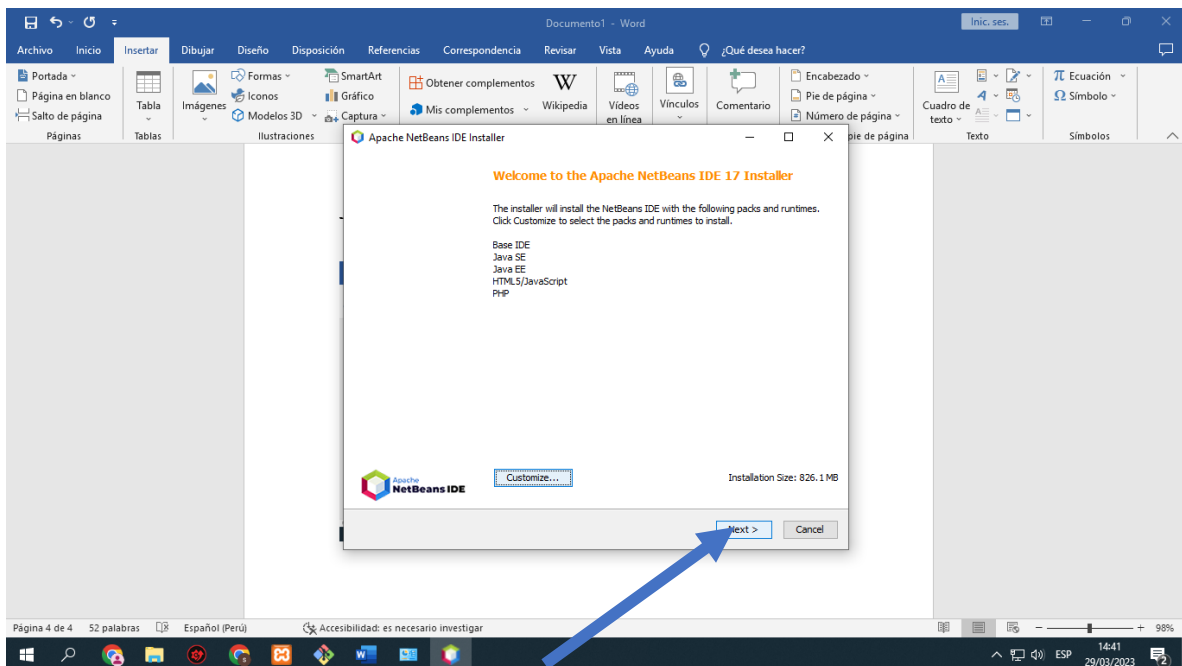
### - PASO 1



## -PASO 2

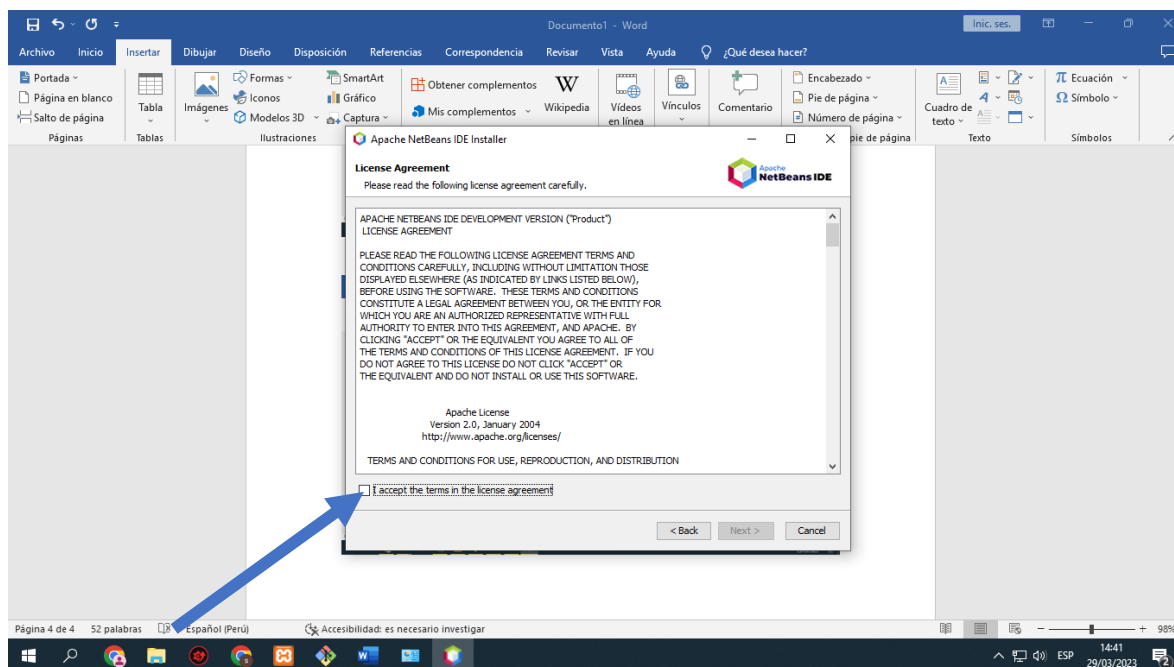


## - PASO 3 : DAMOS CLIC EN SIGUIENTE O NEXT

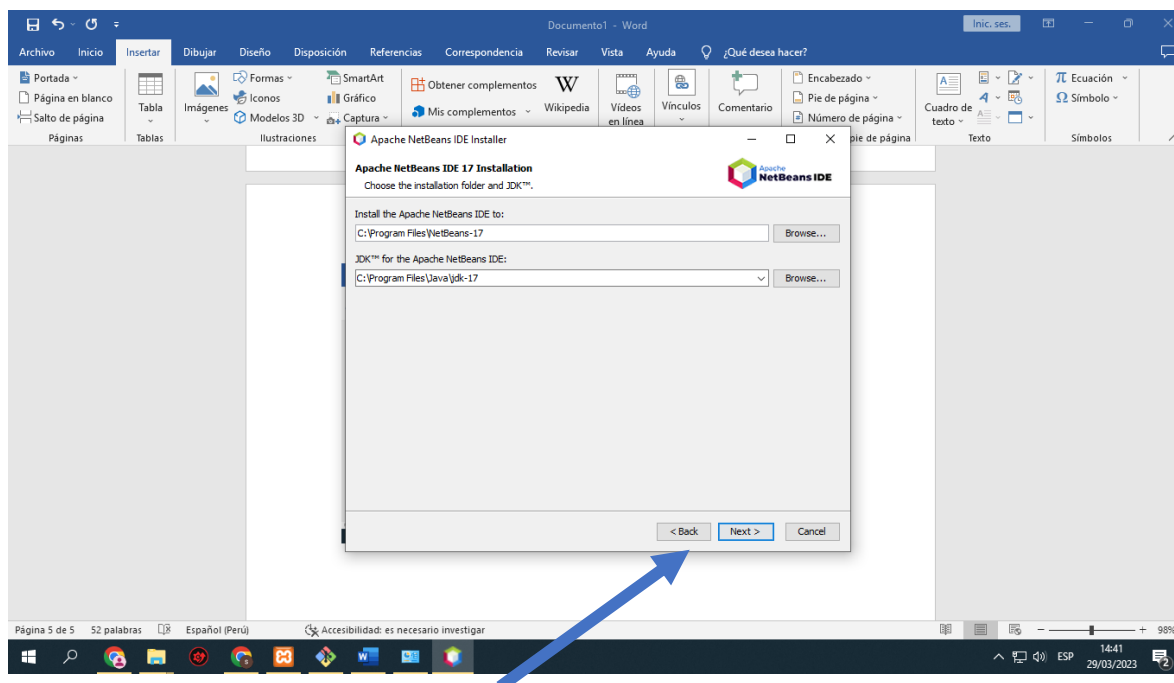




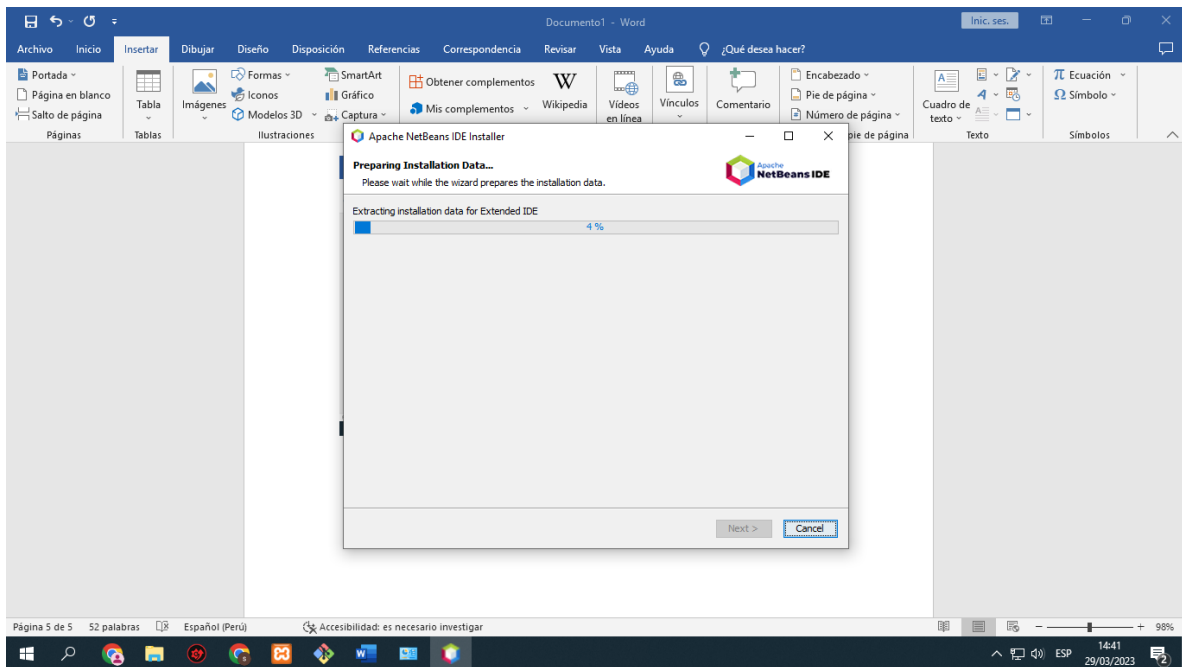
#### -PASO 4 : ACEPTAMOS LOS TÉRMINOS Y CLIC EN SIGUIENTE



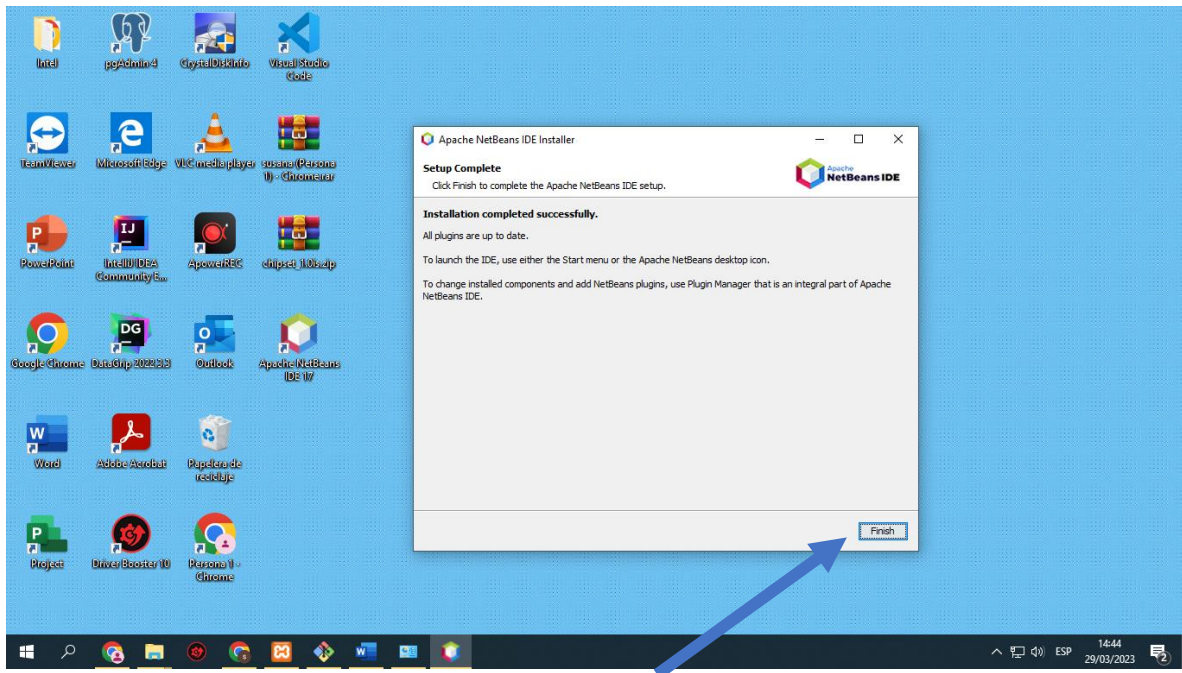
#### PASO 5 : ELEGIMOS LA RUTA A INSTALAR



## - PASO 6 : ESPERAMOS EL PROCESO DE INSTALACIÓN

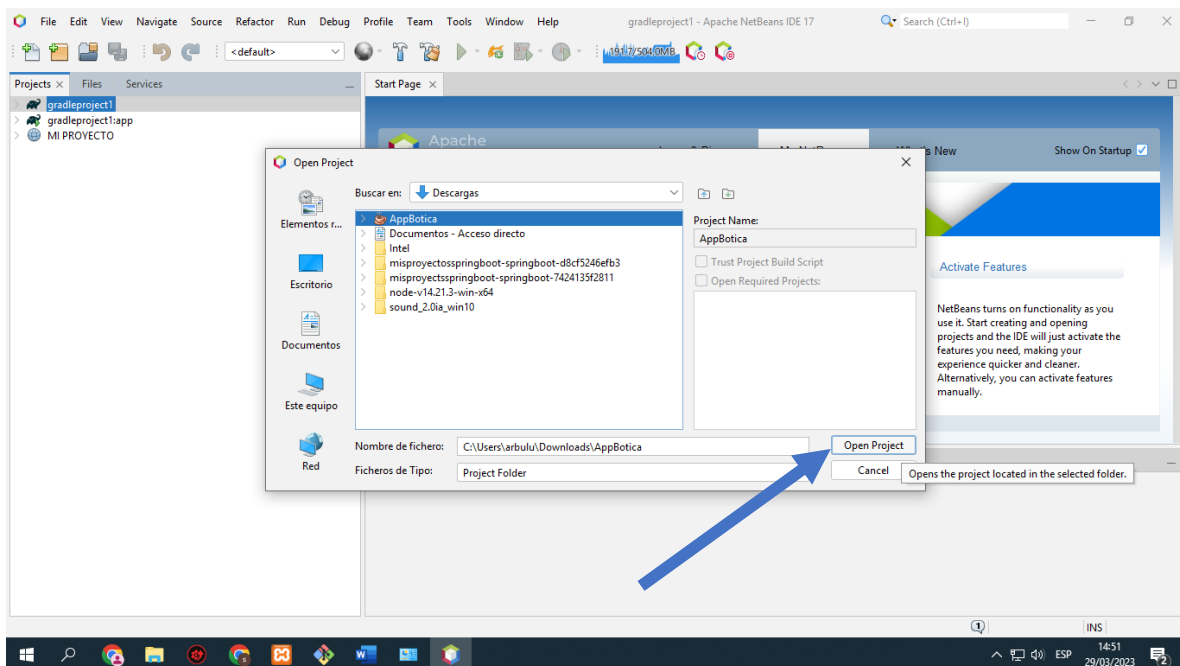
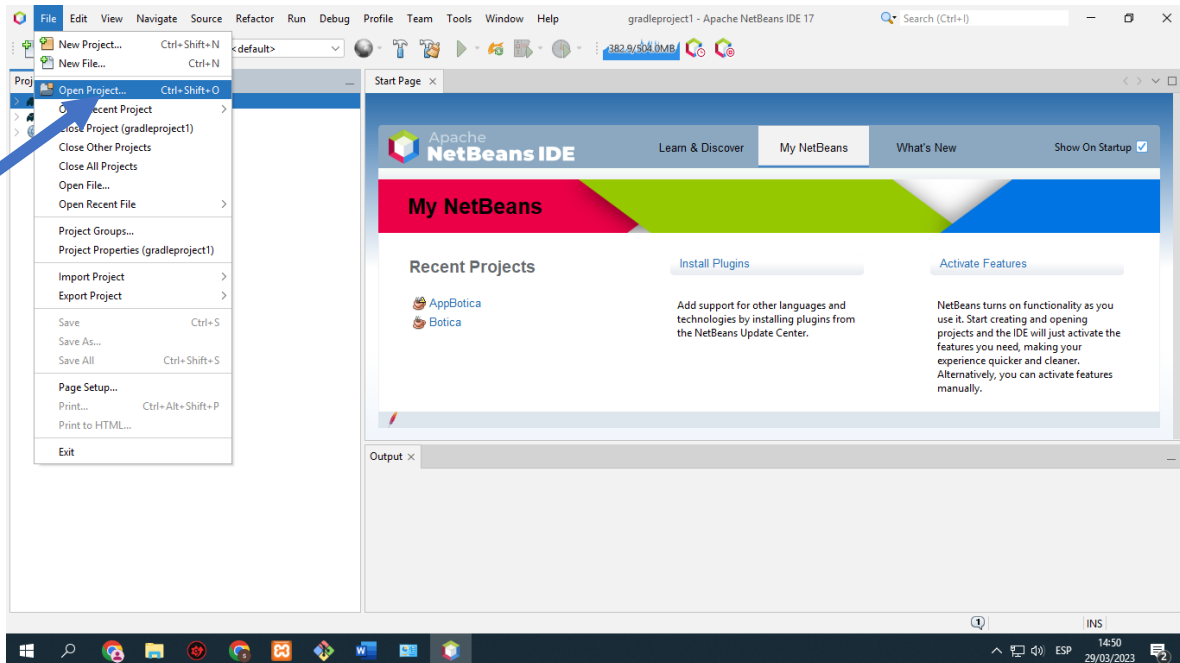


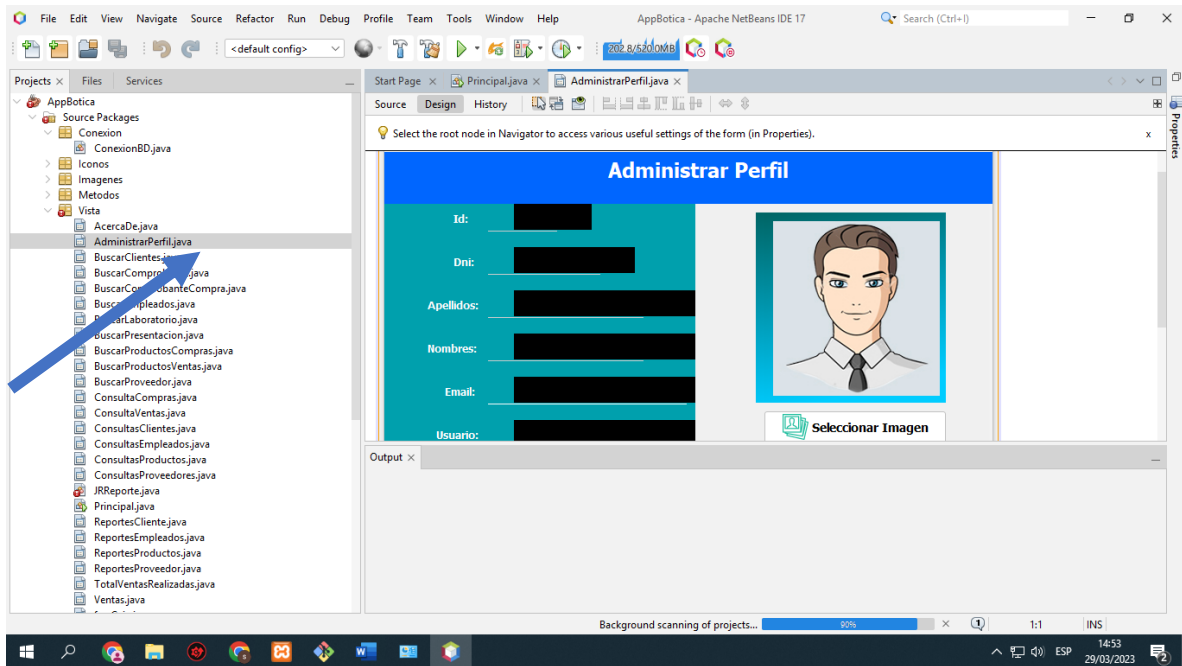
## - PASO 7 : YA TENEMOS NUESTRO IDE ACTIVADO



#### 4. VAMOS A ABRIR NUESTRO PROYECTO DESARROLLADO EN EL IDE

- NOS DIRIGIMOS A FILE Y LUEGO A OPEN PROJECTS





## 5. PARA PODER EJECUTAR NUESTRO PROYECTO DEBEMOS ENTRAR AL FORMULARIO PRINCIPAL

