

# How to Register



16th - 19th January 2024

## Viz-A-Thon 2.0

Event sponsored by



Get your creative hats on and join us on this incredible ride to build something out of the box.

[Click here to Register →](#)

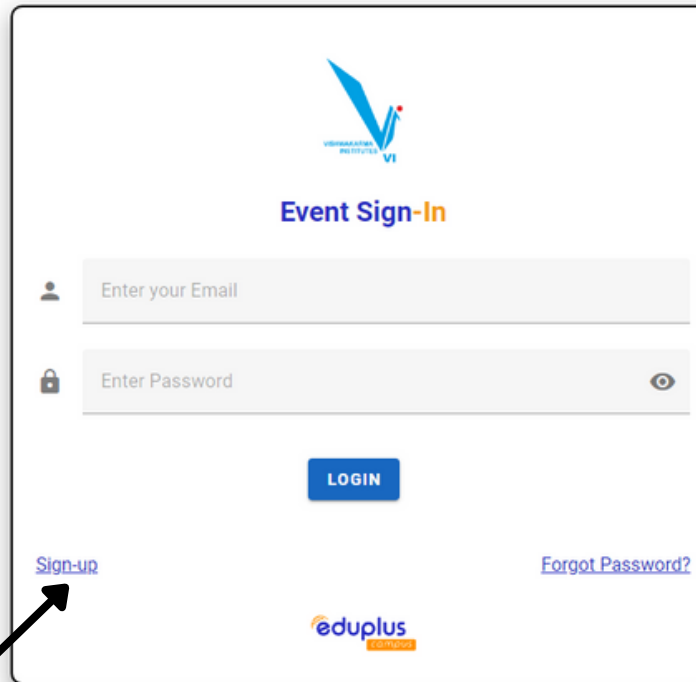
[Viz-A-Thon 2.0 Overview](#)

### What is Viz-A-Thon?

STEP :- 1

Click on the Button

# How to Register



The image shows a screenshot of a web form titled "Event Sign-In". At the top is the Vishwakarma Institutes (VI) logo. Below the title are two input fields: "Enter your Email" with a person icon and "Enter Password" with a lock icon and a toggle eye icon. A blue "LOGIN" button is centered below the fields. At the bottom left is a blue "Sign-up" link, and at the bottom right is a blue "Forgot Password?" link. The Eduplus Campus logo is at the very bottom.

Register if New

If already Registered  
Enter Your Credentials to login/  
Use Forget Password to Retrieve

# How to Register

## Sign - Up

### Enter Your Mail for OTP



Event Sign-Up

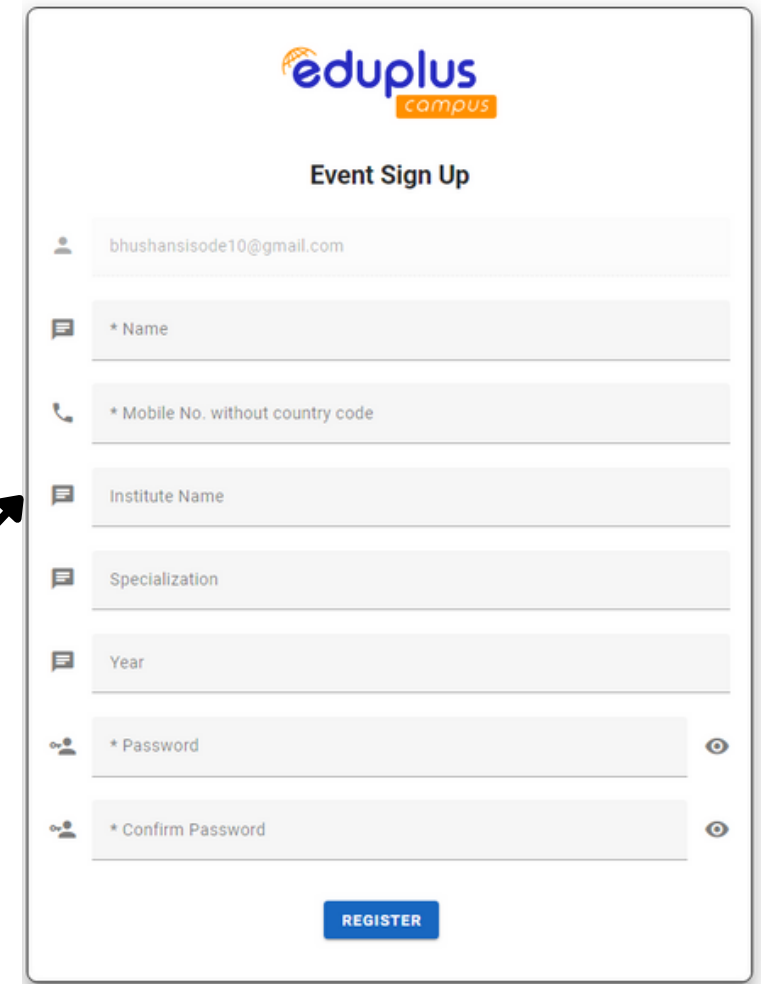
Enter Your Email id without space

Email must be valid

SEND OTP

OTP will be sent to your email id

### Enter Details for Registration



eduplus  
campus

Event Sign Up

bhushansisode10@gmail.com

\* Name

\* Mobile No. without country code

Institute Name

Specialization

Year

\* Password

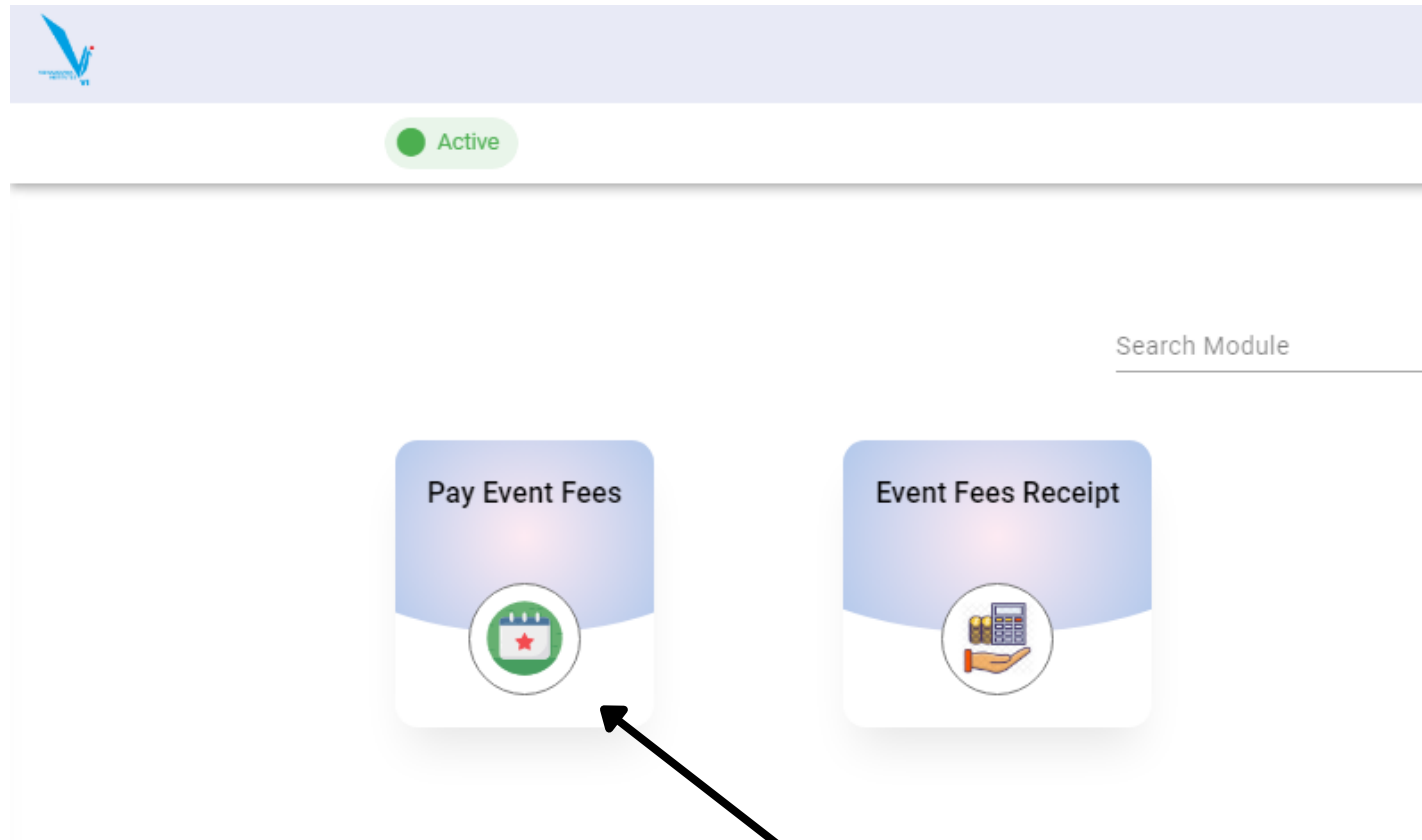
\* Confirm Password

REGISTER

After That  
Login using your Credentials

# How to Register

## Sign - Up



Click On Pay Event Fees

STEP :- 4

# How to Register

## Sign - Up

Home / Choose Event

### Pay Event Fees

Organizing Institute  
VIIT, Pune

Event

Viz-A-Thon 2.0'

Organizing Institute :-  
VIIT,Pune

Event :- Viz-A-Thon 2.0

STEP :- 5