

HR ANALYTICS DASHBOARD

Human Resources

Research &
Development

Sales

Attrition by Gender

Male

150

Female

87

Count of Employee

1470

Count of Attrition

237

Attrition Rate

16.12%

Avg Employee Age

36.92

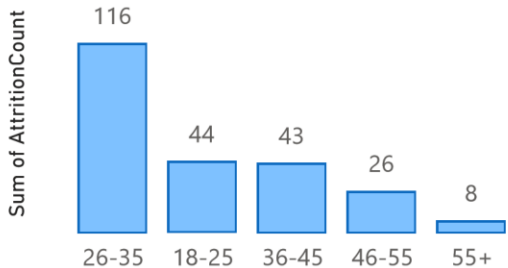
Avg Monthly Income

6.50K

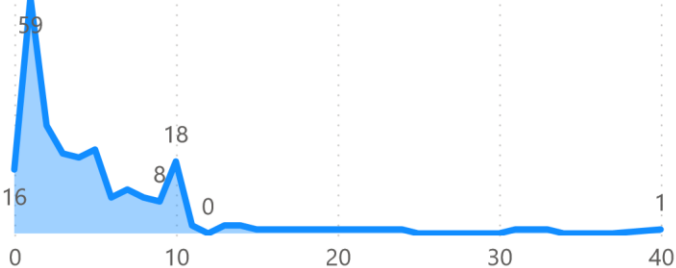
AVG Years Company

7.01

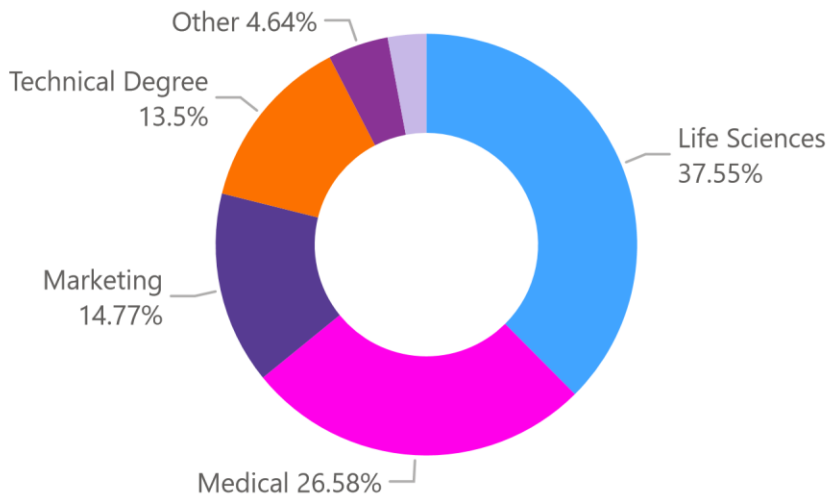
Attrition Members by Age



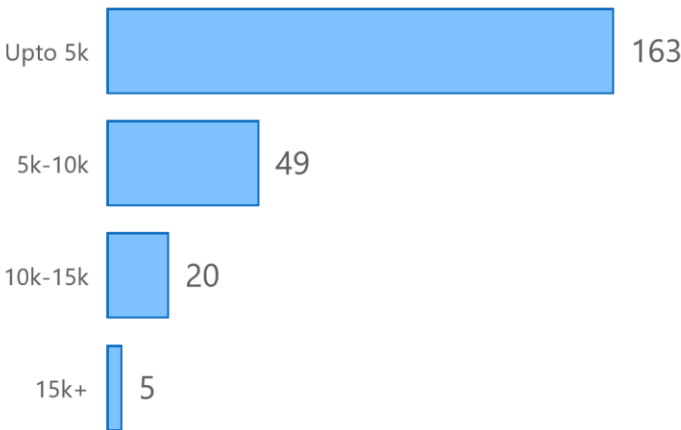
Attrition Members by YearsAtCompany



Sum of AttritionCount by EducationField



Attrition Members by Salary



Sum of AttritionCount

Job Satisfaction

JobRole	1	2	3	4	Total
Healthcare Representative	2	2	1	4	9
Human Resources	5	2	3	2	12
Laboratory Technician	20	8	21	13	62
Manager	1	2	1	1	5
Manufacturing Director	2	2	4	2	10
Research Director	0	1	1	0	2
Research Scientist	13	10	15	9	47
Sales Executive	16	9	18	14	57
Sales Representative	7	10	9	7	33
Total	66	46	73	52	237