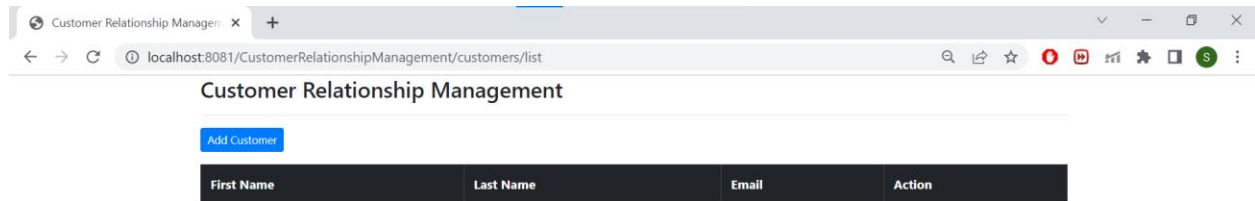
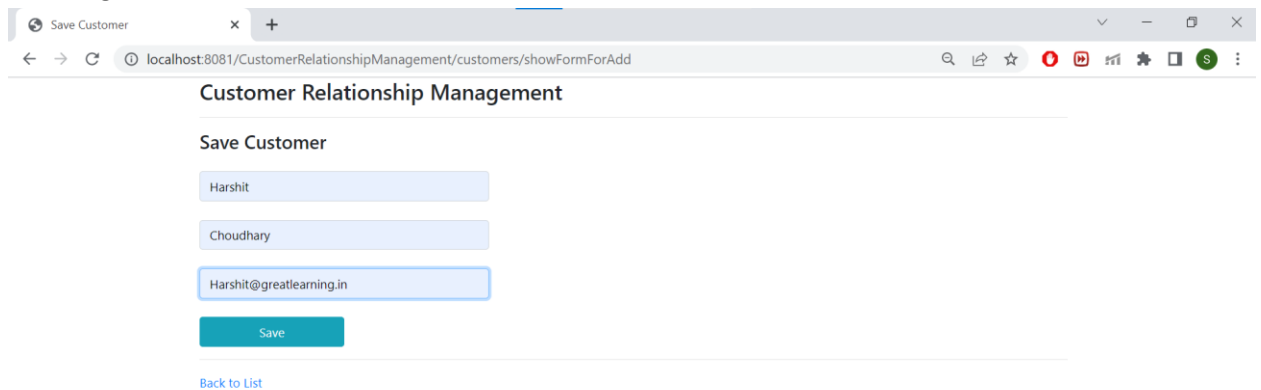


Screenshot of ORM & Spring MVC Assignment Solution

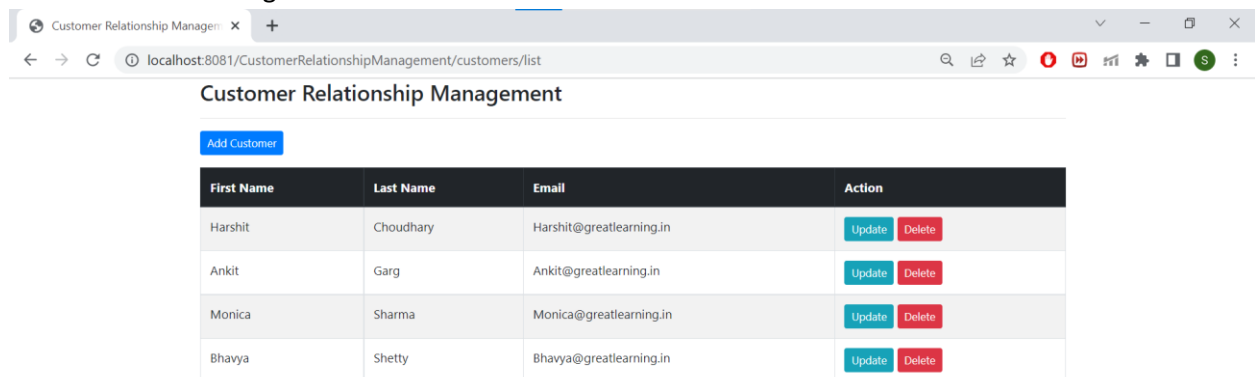
1. Before Insert new records into the table:



2. Inserting new records into the table:



3. After Inserting new records into the table:



4. Updating Ankit's email Id

Save Customer

localhost:8081/CustomerRelationshipManagement/customers/showFormForUpdate?customerId=11

Customer Relationship Management

Save Customer

Ankit

Garg

Ankit@gmail.com

Save

[Back to List](#)

5. After Updating Ankit's email Id

Customer Relationship Management

[Add Customer](#)

First Name	Last Name	Email	Action
Harshit	Choudhary	Harshit@greatlearning.in	Update Delete
Ankit	Garg	Ankit@gmail.com	Update Delete
Monica	Sharma	Monica@greatlearning.in	Update Delete
Bhavya	Shetty	Bhavya@greatlearning.in	Update Delete

6. Deleting the customer 'Monica'

Customer Relationship Management

[Add Customer](#)

localhost:8081 says
Are you sure you want to delete this Customer

[OK](#) [Cancel](#)

First Name	Last Name	Email	Action
Harshit	Choudhary	Harshit@greatlearning.in	Update Delete
Ankit	Garg	Ankit@gmail.com	Update Delete
Monica	Sharma	Monica@greatlearning.in	Update Delete
Bhavya	Shetty	Bhavya@greatlearning.in	Update Delete

7. After Deleting the Student 'Tanya'

Customer Relationship Management

[Add Customer](#)

First Name	Last Name	Email	Action
Harshit	Choudhary	Harshit@greatlearning.in	Update Delete
Ankit	Garg	Ankit@gmail.com	Update Delete
Bhavya	Shetty	Bhavya@greatlearning.in	Update Delete