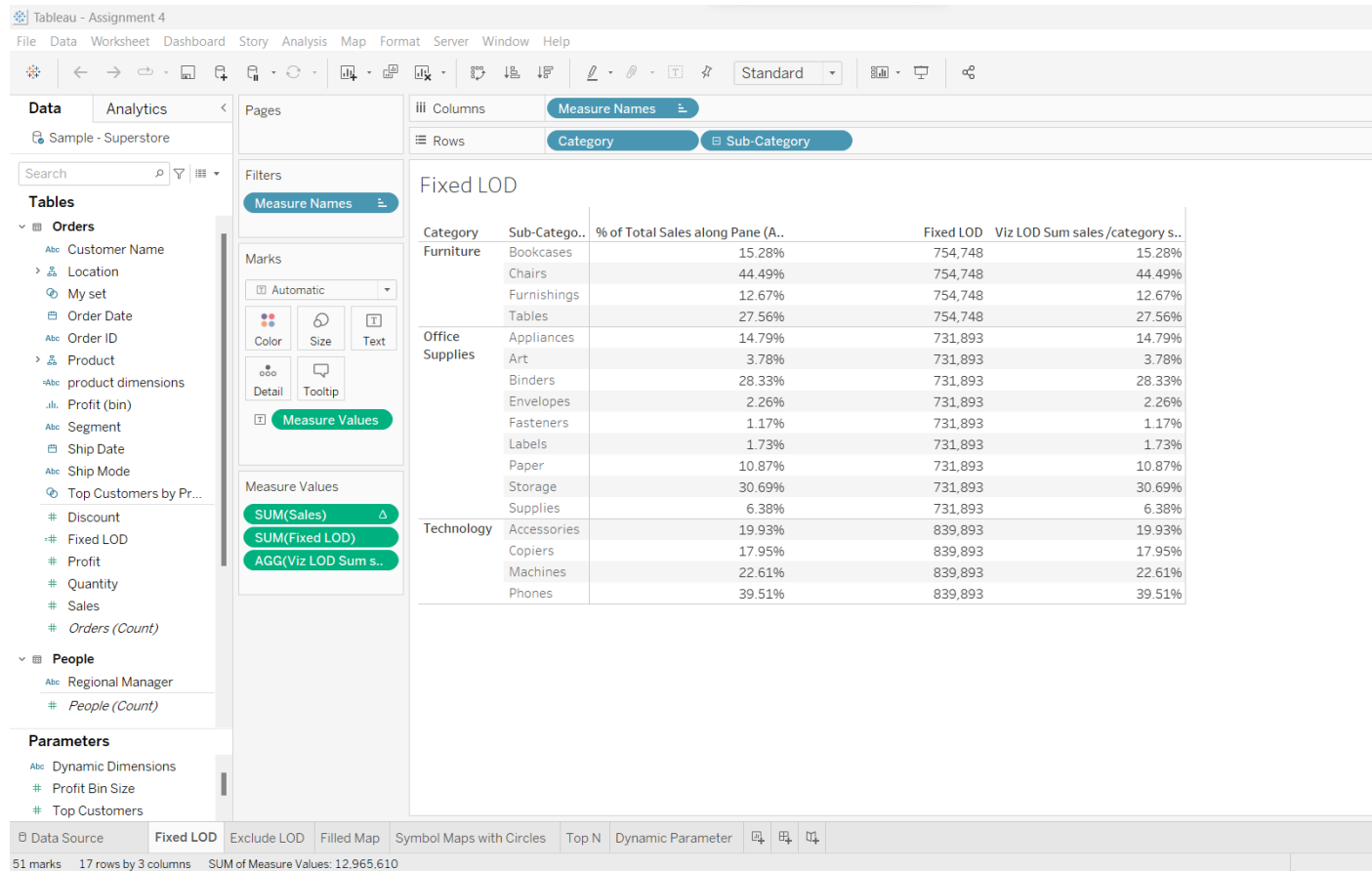


Assignment 4

Fixed LOD



Fixed LOD is Designed to apply calculations only on the Specific Dimensions.

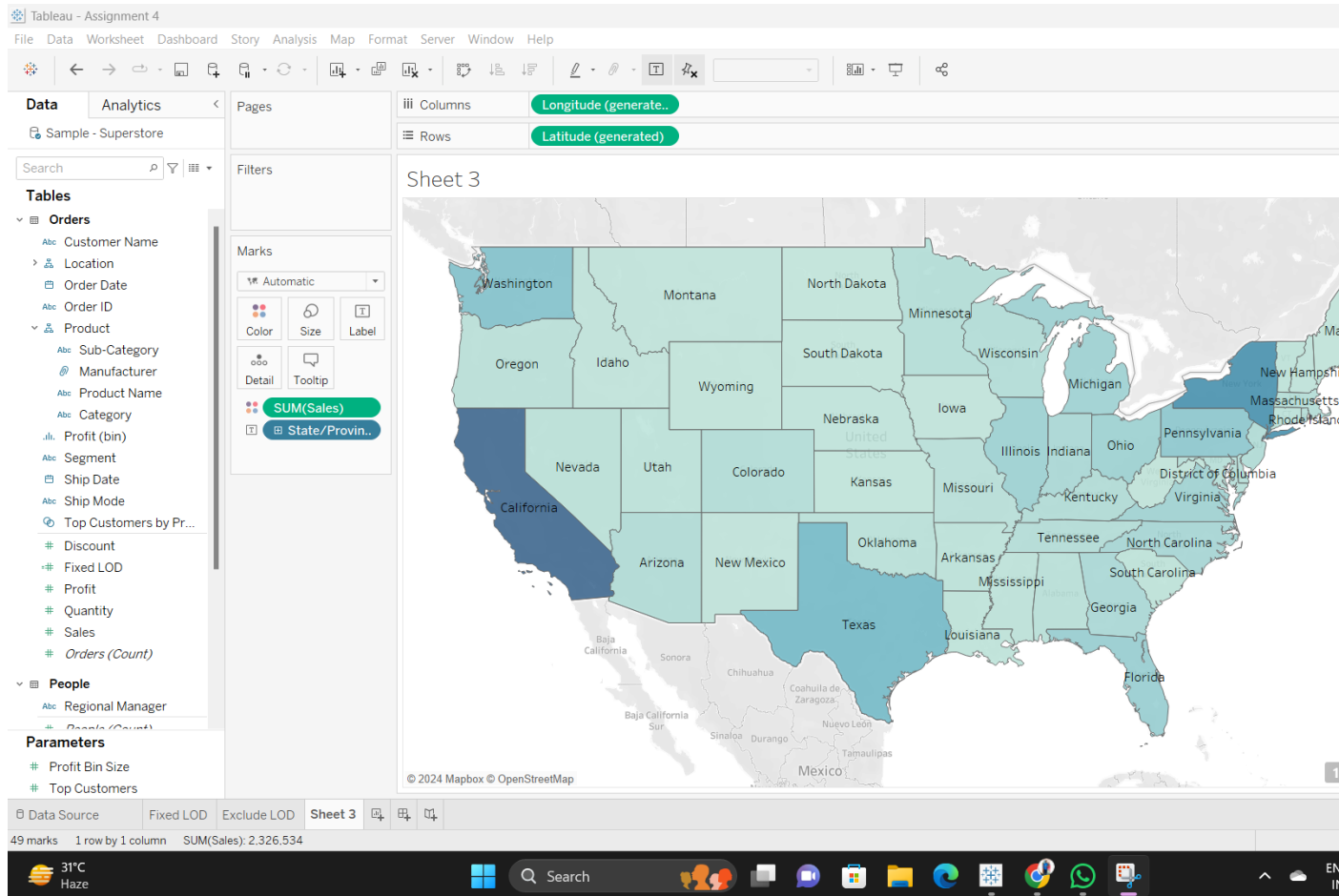
Exclude LOD

Data <div> <div>Analytics</div> <div>Sample - Superstore</div> <div>Search</div> <div> <div>Tables</div> <div> <div>Orders</div> <div> <div>Customer Name</div> <div>Location</div> <div>My set</div> <div>Order Date</div> <div>Order ID</div> <div>Product</div> <div>product dimensions</div> <div>Profit (bin)</div> <div>Segment</div> <div>Ship Date</div> <div>Ship Mode</div> <div>Top Customers by Pr...</div> <div>Discount</div> <div>Fixed LOD</div> <div>Profit</div> <div>Quantity</div> <div>Sales</div> <div>Orders (Count)</div> </div> </div> <div>People</div> <div> <div>Regional Manager</div> <div>People (Count)</div> </div> </div> <div> <div>Parameters</div> <div> <div>Dynamic Dimensions</div> <div>Profit Bin Size</div> <div>Top Customers</div> </div> </div> </div>	Pages <div> <div>Filters</div> <div>Measure Names</div> <div> <div>Marks</div> <div> <div>Automatic</div> <div>Color</div> <div>Size</div> <div>Text</div> <div>Detail</div> <div>Tooltip</div> <div>Measure Values</div> </div> </div> <div>Measure Values</div> <div> <div>ATTR(Exclude LOD)</div> <div>SUM(Sales)</div> </div> </div>	Columns <div>Measure Names</div> Rows <div> <div>Category</div> <div>Sub-Category</div> </div>
---	--	--

Category	Sub-Catego..	Exclude LOD	Sales
Furniture	Bookcases	754,748	115,361
	Chairs	754,748	335,768
	Furnishings	754,748	95,598
	Tables	754,748	208,020
Office Supplies	Appliances	731,893	108,213
	Art	731,893	27,659
	Binders	731,893	207,355
	Envelopes	731,893	16,528
	Fasteners	731,893	8,532
	Labels	731,893	12,695
	Paper	731,893	79,541
	Storage	731,893	224,645
	Supplies	731,893	46,725
	Accessories	839,893	167,380
Technology	Copiers	839,893	150,745
	Machines	839,893	189,925
	Phones	839,893	331,843

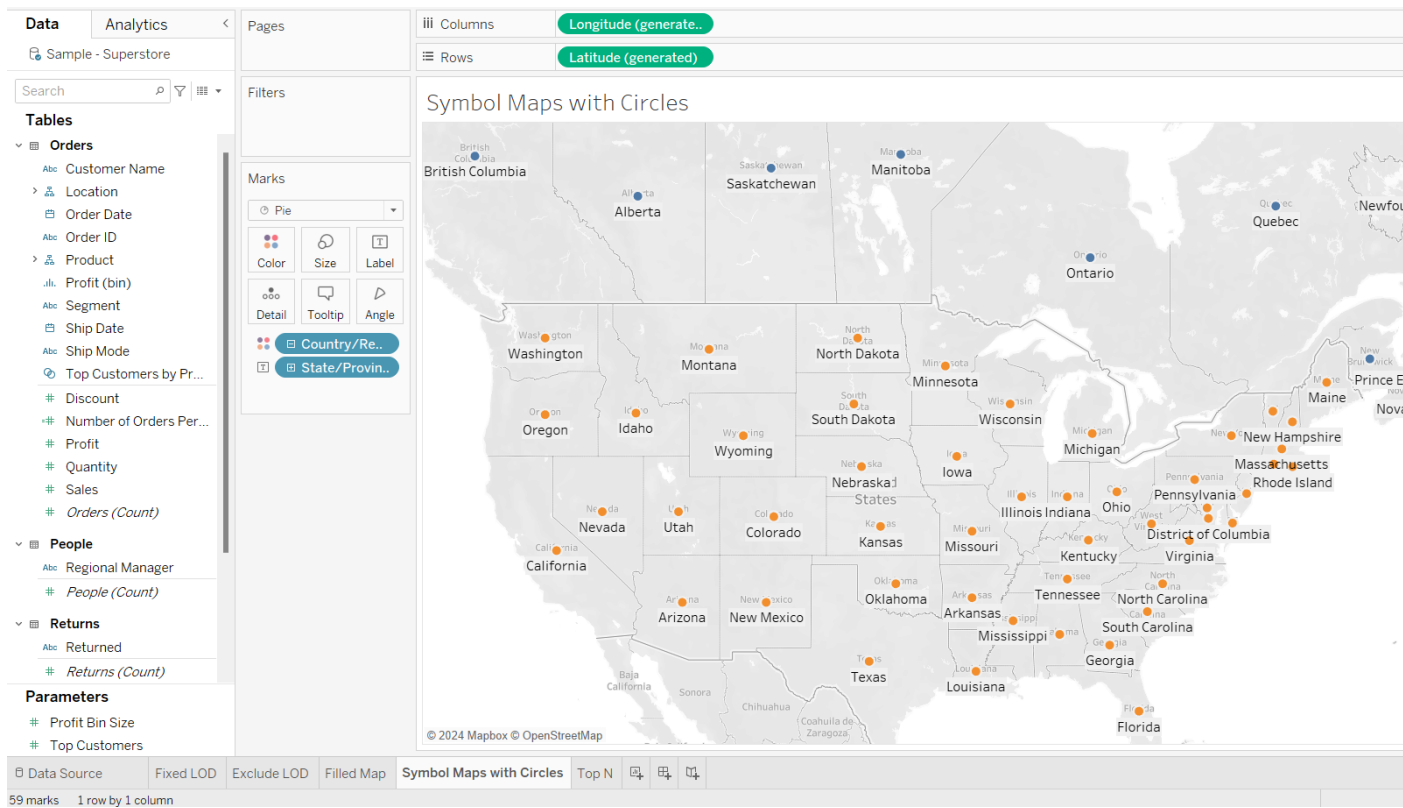
Exclude LOD expressions are designed to perform set of dimensions from the calculation.

Filled Map



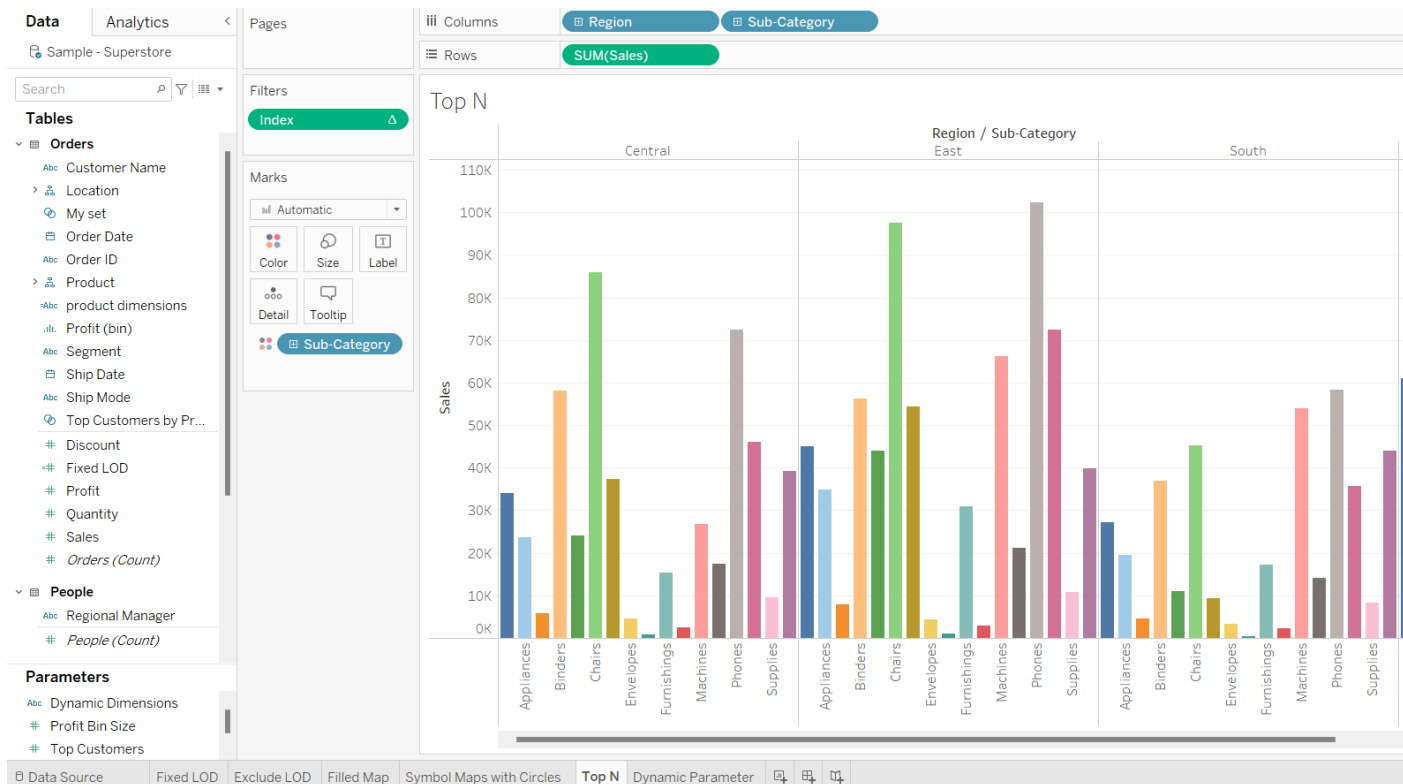
Filled Map is a type of map that displays polygon shapes such as Country Borders or State Borders.

Symbol Maps with Circles



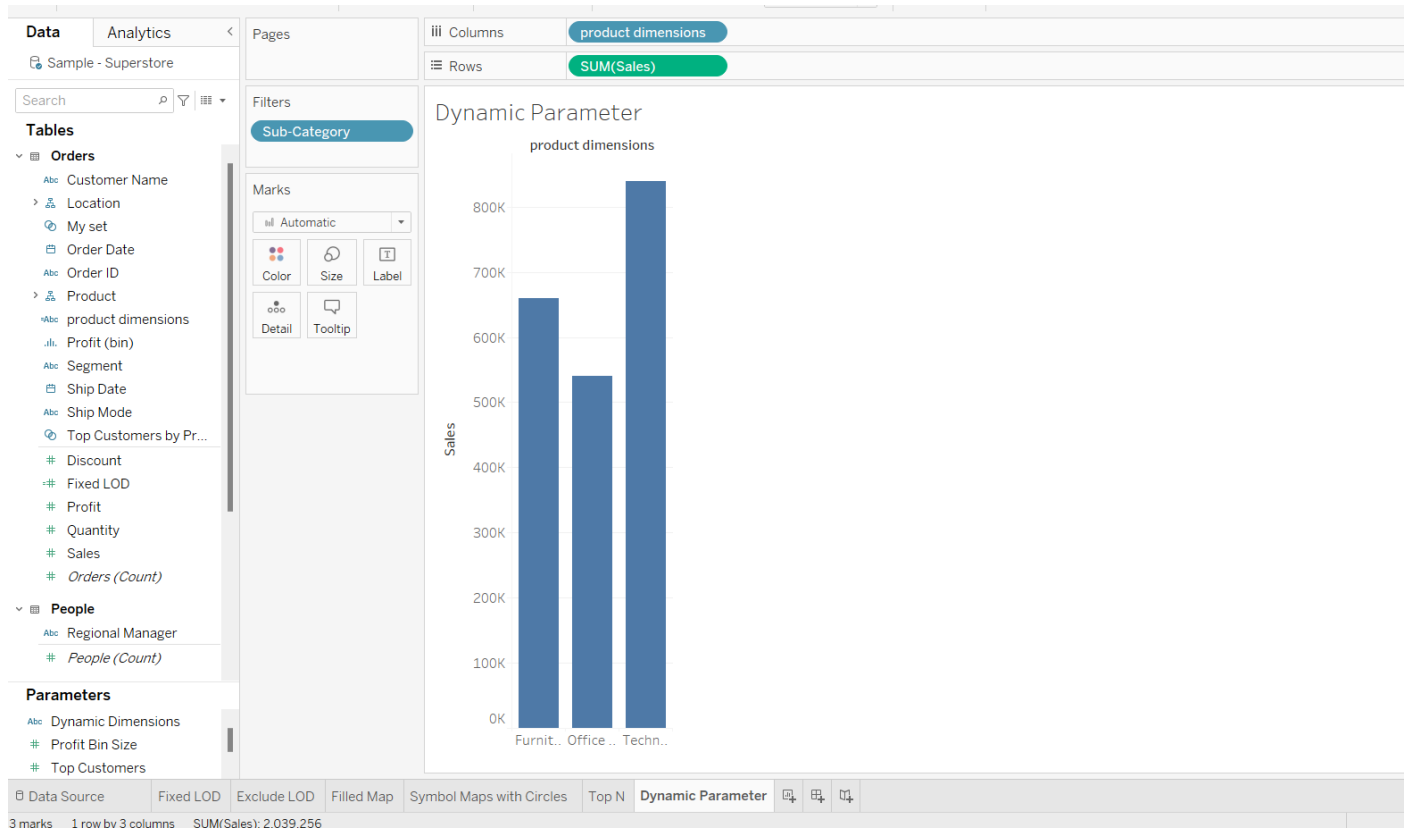
Symbol Map can be used to show location or another form of data that can be applied to geographical locations.

Top N Parameters



Top N parameters allows user to filter and display a certain percentage of their data.

Dynamic Parameter



Dynamic Parameter is a Special type of Parameters in tableau.