

SALES DASHBOARD

All

01-01-2015

31-12-2015

BUSIEST DAYS & TIMES

DAYS

Orders are highest on Friday and Thursday. On Weekends Saturday/Sunday

MONTHLY

Orders are highest in the month from the month of July and January

817.86K

TotalRevenue

50K

TotalPizzaSold

38.31

Avg Order value

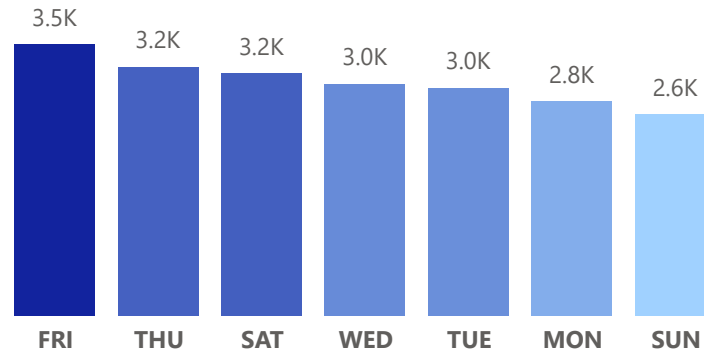
21.35K

Total Orders

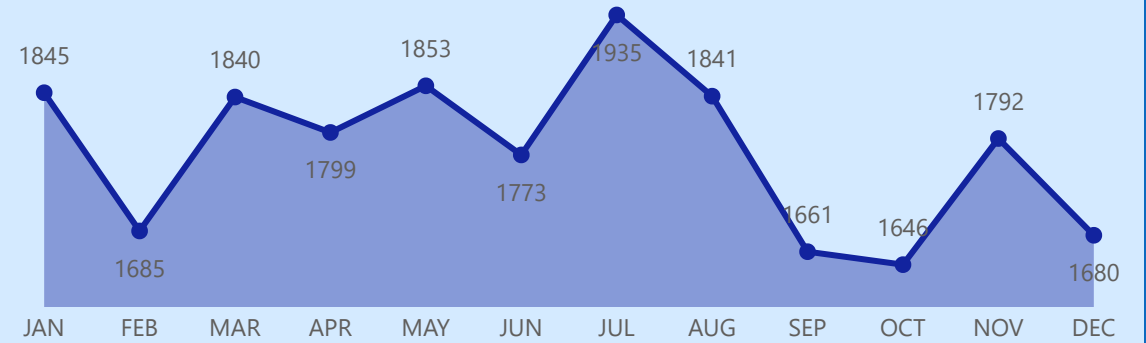
2.32

Avg Pizzas per order

Total Orders by Order Day



Total Orders by Order Month



SALES PERFORMANCE

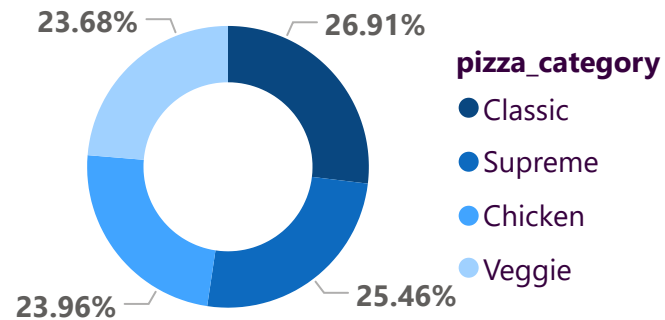
CATEGORY

Classic Category contributes to maximum sales and order.

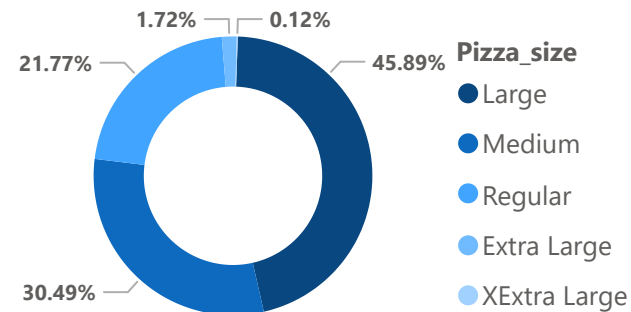
PIZZA SIZE

Large Pizza Size contributes more to the maximum sales and order.

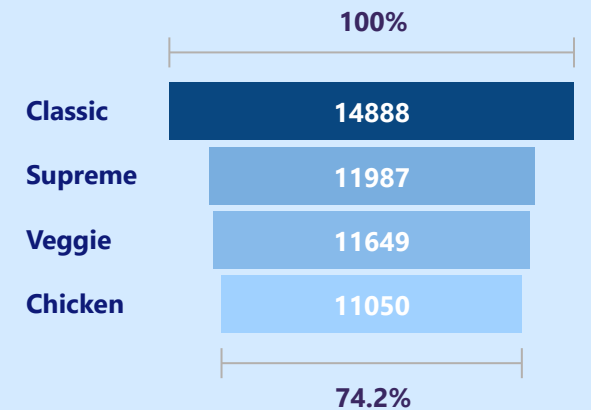
Total Revenue by pizza_category



Total Revenue by pizza_size



Total PizzaSold by pizza_category



SALES DASHBOARD

All



01-01-2015



31-12-2015



BEST SELLERS

REVENUE

Thai Chicken Pizza contributes to maximum sales and order.

QUANTITY

The Classic Deluxe Pizza contributes more to the maximum sales and order

TOTAL ORDERS

The Classic Deluxe Pizza contributes more to the maximum sales and order.

817.86K

TotalRevenue

50K

TotalPizzaSold

38.31

Avg Order value


21.35K

Total Orders

2.32


Avg Pizzas per order

Top 5 Revenue by pizza_name



TotalRevenue

Top 5 Pizza by Quantity



Sum of quantity

Top 5 Pizzas by Total orders



Total Orders

WORST SELLERS

REVENUE

The Brie Carre Pizza contributes to minimum sales and order.

QUANTITY

The Brie Carre Pizza contributes minimum sales and order.

TOTAL ORDERS

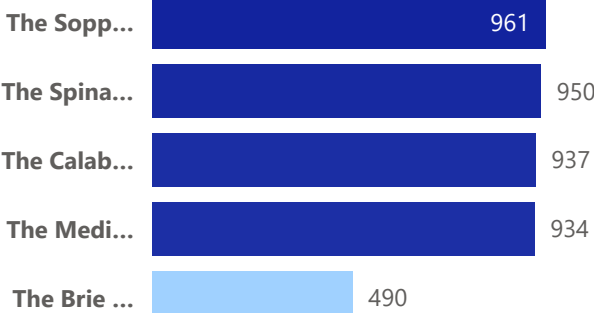
The Brie Carre Pizza Pizza contributes more to the minimum sales and order.

Bottom 5 Revenue by pizza_name



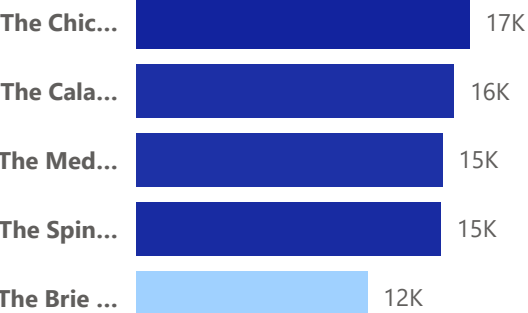
TotalRevenue

Bottom 5 Pizzas by Quantity



Sum of quantity

Bottom 5 Pizzas by Total orders



TotalRevenue