

# CREDIT CARD CUSTOMER REPORT

Count of client\_num by qtr



week\_start\_date  
All

Sum of Revenue by gender



Count of client\_num by use\_chip



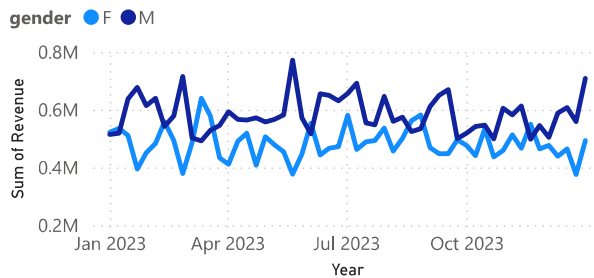
CSS  
**3.19**  
Sum of interest\_earned

**7.98M**  
Sum of interest\_earned

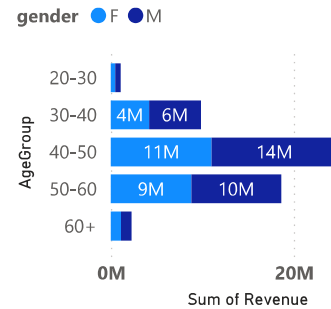
**588M**  
Sum of income

**57M**  
Sum of Revenue

Sum of Revenue by Year, Quarter, Month, Day and gender

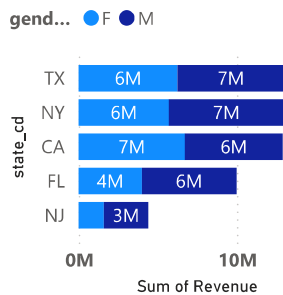


Revenue by AgeGroup

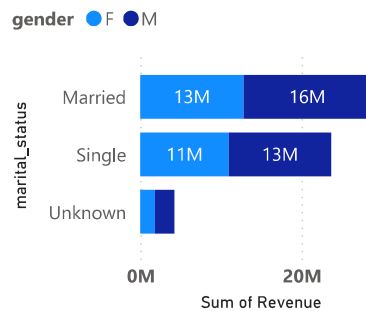


customer_job	Sum of Revenue	Sum of income	Sum of interest_earned
Retirees	4617448	49619308	6,41,692.22
Blue-collar	7040606	73516911	9,67,751.42
Selfemployeed	8542826	77659931	11,41,510.40
Govt	8335534	90834727	11,82,230.84
White-collar	10283124	105618475	14,64,690.92
Businessman	17697472	190350431	25,84,604.01
<b>Total</b>	<b>56517011</b>	<b>587599783</b>	<b>79,82,479.81</b>

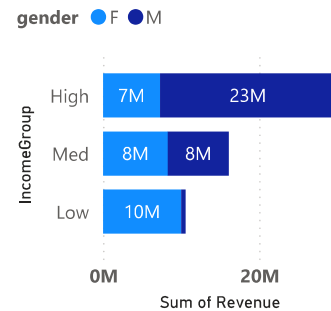
state top 5



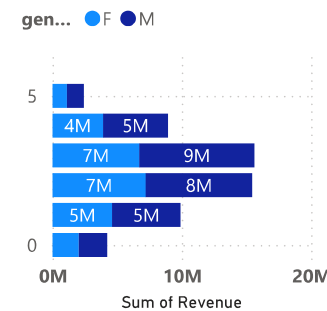
Revenue by material status



Revenue by IncomeGroup



Revenue by dependent



Revenue by education

