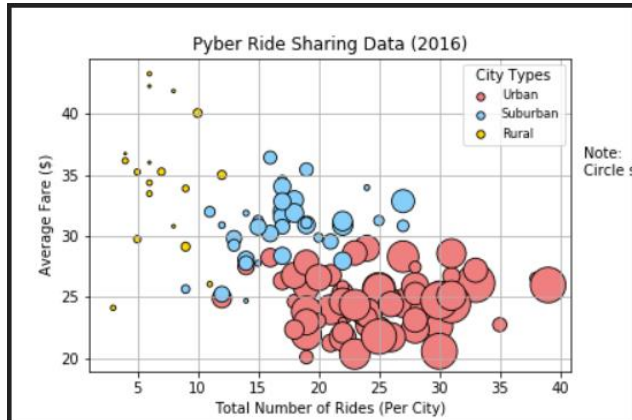


Pyber Starter

Suvrangshu Ghosh

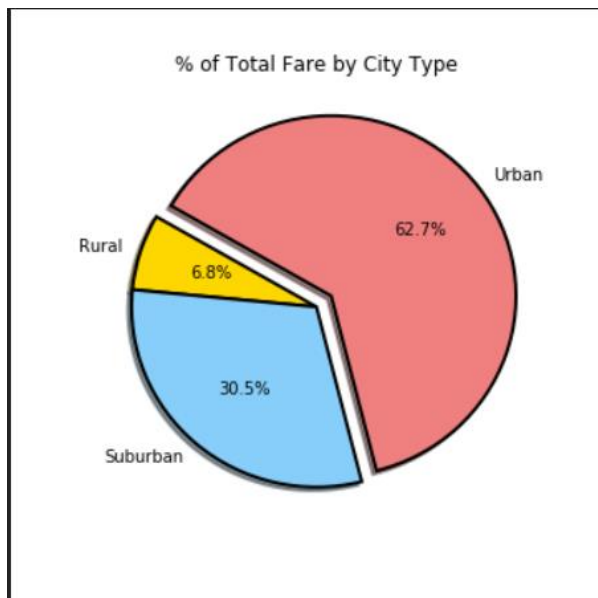
Observations:

Maximum business in : Urban area then in Suburban areas



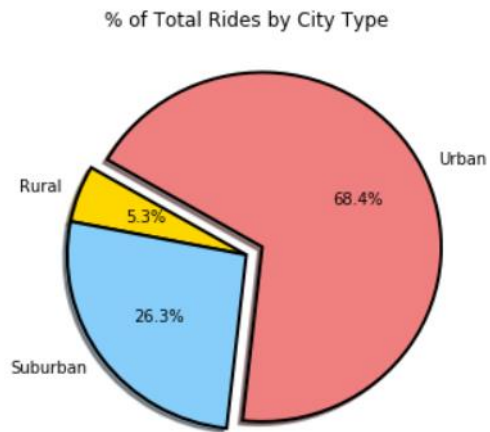
Total fare by city type:

City has more fares – 62.7%, followed by Suburban (30.5%) and Rural(6.8%) :



Total rides by city type:

Urban – 68.4% , Suburban – 26.3%, Rural – 5.3%



Total drivers by city type:

Urban – 80.9%, Suburban – 16.5%, Rural – 2.6%

