

HR-Employee-Attrition Dashboard



Total Employee

1470

Male



60%

882

Female



40%

588

Employee Overview

Salary Overview

EducationField

All

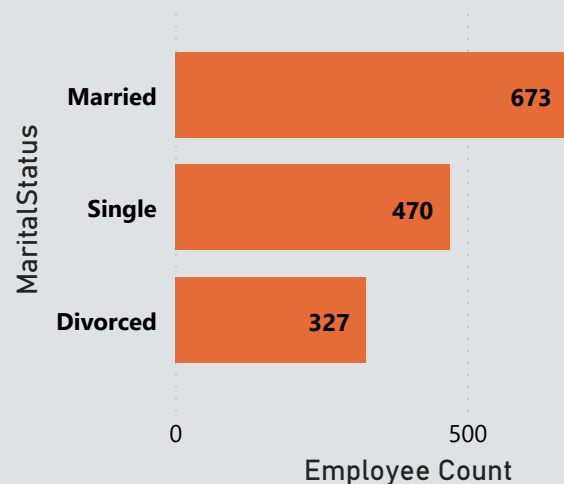
Attrition

All

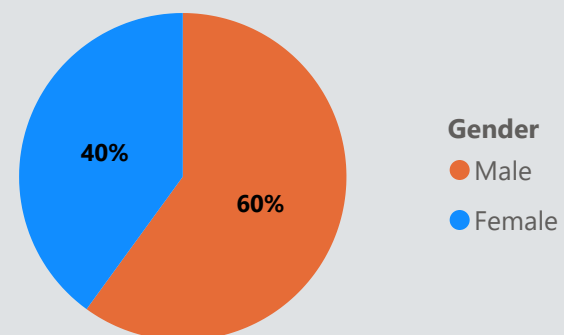
Department

All

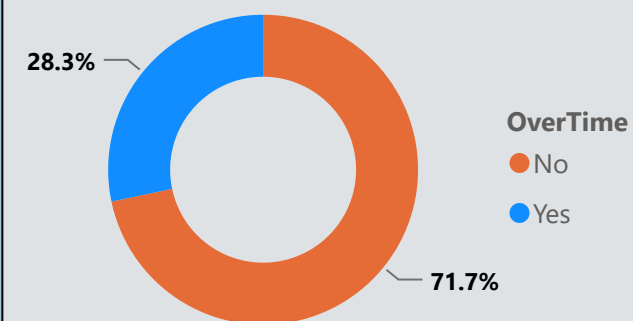
Employee Count by MaritalStatus



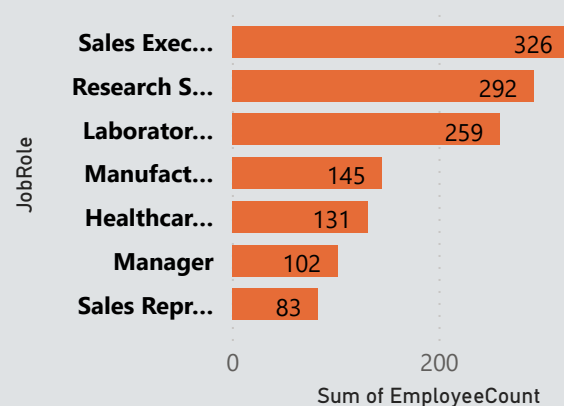
Sum of EmployeeCount by Gender



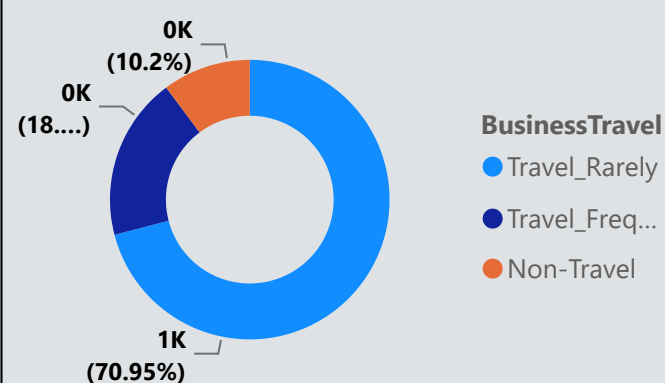
Employee Count by OverTime



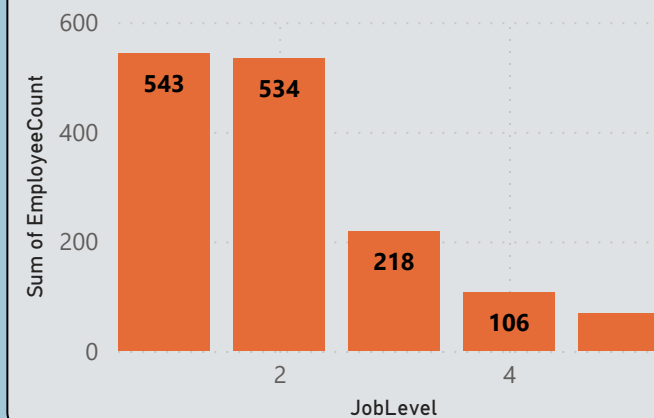
Sum of EmployeeCount by JobRole



Total Employees by BusinessTravel



Sum of EmployeeCount by JobLevel





HR-Employee-Attrition Dashboard



Total Employee

1470



Male

60%

882



Female

40%

588

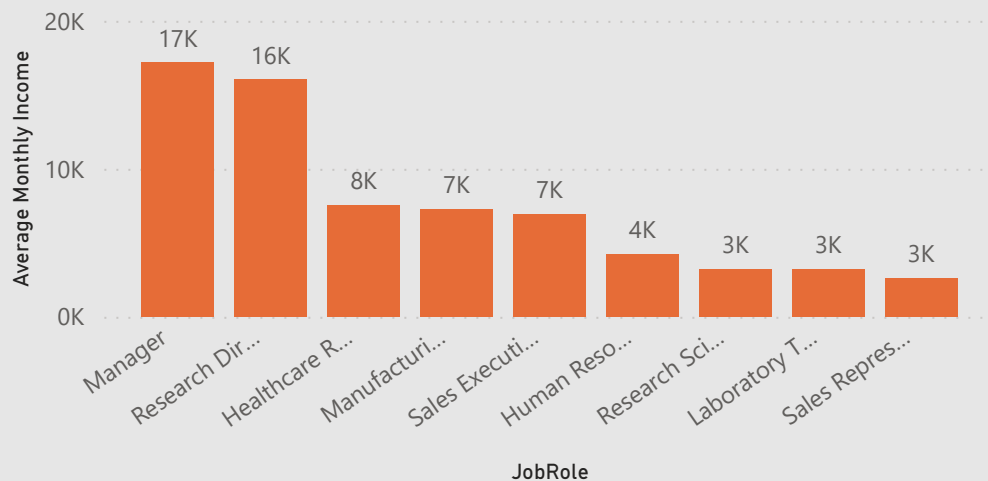
EducationField

- ☐ Human Resourc...
- ☐ Life Sciences
- ☐ Marketing
- ☐ Medical
- ☐ Other
- ☐ Technical Degree

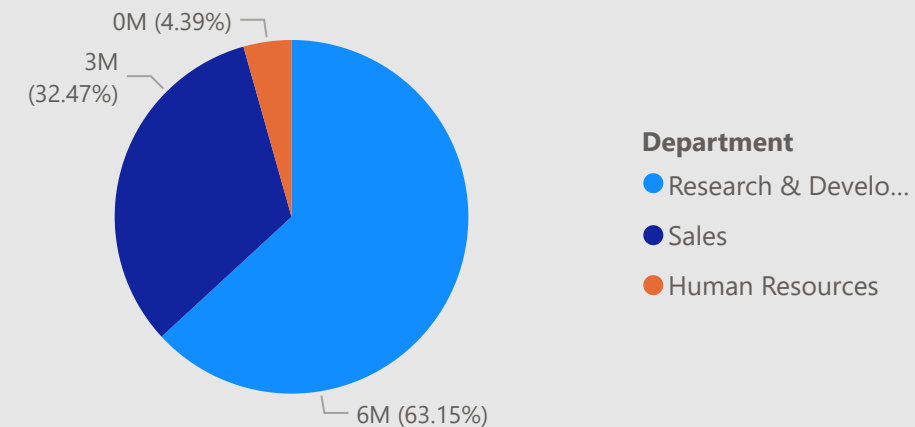
Attrition

- ☐ No
- ☐ Yes

Average Monthly Income by JobRole



Sum of MonthlyIncome by Department



Maximum Salary

20K

Minimum Salary

1009

JobRole	Average Age	Total Employees	Sum of JobSatisfaction	Max salary	Min salary	Average Monthl
Sales Representative	30.36	83	227	6632	1052	
Laboratory Technician	34.10	259	697	7403	1102	
Research Scientist	34.24	292	810	9724	1009	
Human Resources	35.50	52	133	10725	1555	
Total	36.92	1470	4011	19999	1009	