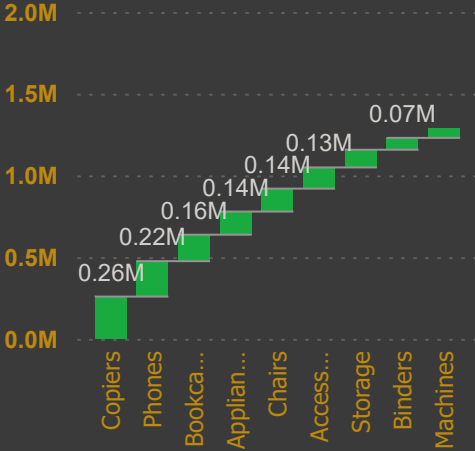




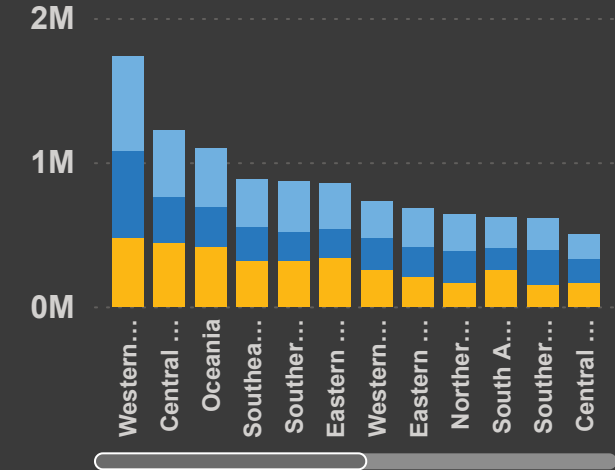
### Sum of Profit by Sub-Category

● Increase ● Decrease ● Total



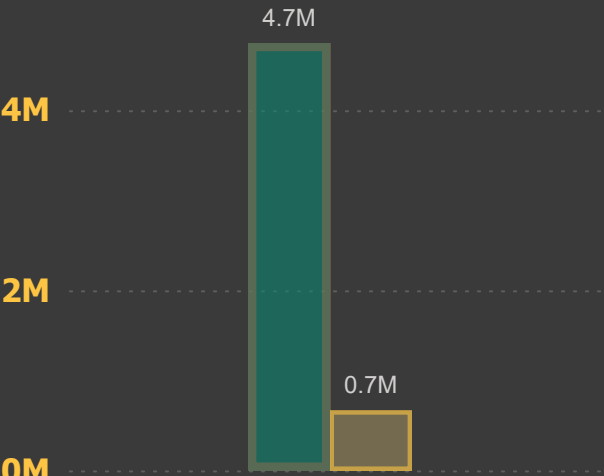
### Sales by Region and Category

Category ● Furniture ● Office Su... ● Technology



### Sales by Category

● Sum of Sales ● Sum of Profit



Technology

Sub-Category

- Tables
- Supplies
- Storage
- Phones
- Paper
- Machines
- Labels
- Furnishings
- Fasteners
- Envelopes
- Copiers
- Chairs
- Bookcases

12.64M

Sales

1.47M

Profit

7.33K


Sum of Discount

178K

Sum of Quantity

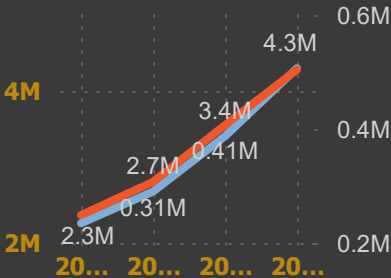
### Sum of Sales by Region and Category

Region ● Western Europe ● Central Europe



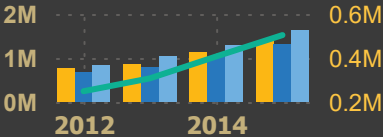
### Sales by Year

● Sum of Sales ● Sum of Profit

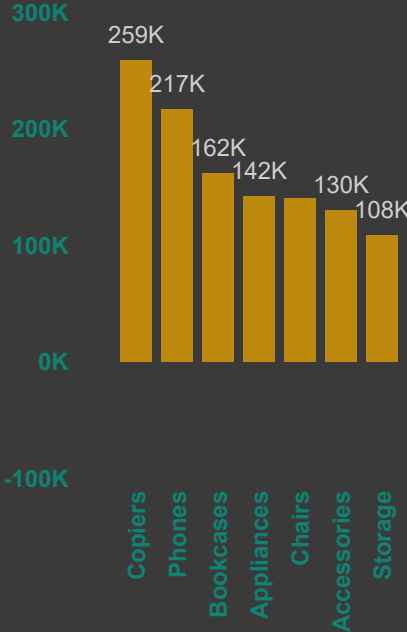


### Sum of Sales and Sum of Profit by Year and Category

● Furniture ● Office Supplies



### Profit by Sub-Category



### Sum of Sales by Country and Category

Category ● Furniture ● Office Supplies ● Technology



Max Profit  
Appliances

Bookcases

Chairs

Copiers

Phones

Max Sales  
Bookcases

Chairs

Copiers

Phones

Storage