

HR DATAANALYTICS DASHBOARD

Associates D...

Bachelor's De...

Doctoral Deg...

High School

Master's Deg...

Overall Employee

1470

Attrition

237

Attrition Rate

16.12%

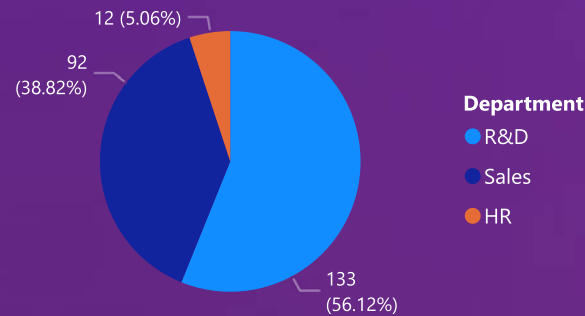
Active employee

1233

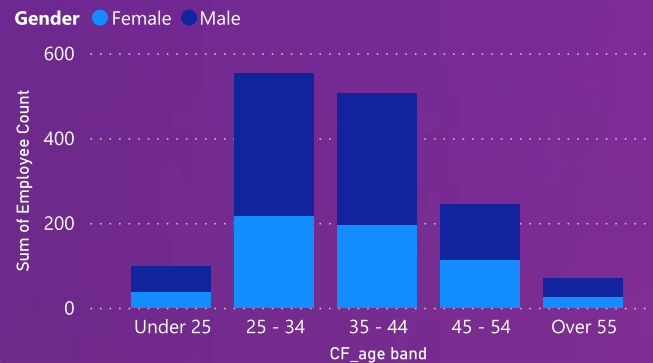
Average Age

36.92

Department wise attrition

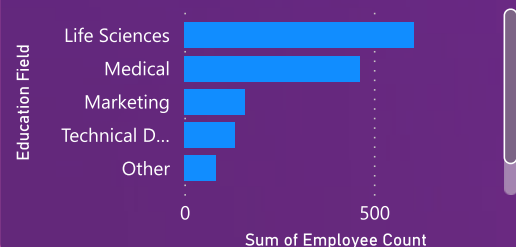


Sum of Employee Count by CF_age band and Gender



Job Role	1	2	3	4	Total
Sales Representative	12	21	27	23	83
Sales Executive	69	54	91	112	326
Research Scientist	54	53	90	95	292
Research Director	15	16	27	22	80
Manufacturing Director	26	32	49	38	145
Manager	21	21	27	33	102
Laboratory Technician	56	48	75	80	259
Human Resources	10	16	13	13	52
Healthcare Representative	26	19	43	43	131
Total	289	280	442	459	1470

Sum of Employee Count by Education Field



Attrition rate by gender for Different age Groups

