


# SWTES1301-T163 (1.0) - [TG3] [Svetoslav] Login positive with e-mail and password as User


## Details

|                |   |
|----------------|---|
| Key            | SWTES1301-T163  |
| Name           | [TG3] [Svetoslav] Login positive with e-mail and password as User   |
| Objective      | The main purpose of the the test case is to check if the user can log in the application with correct email and correct password                  |
| Precondition   | <ol style="list-style-type: none"><li>1. The user can load the application</li><li>2. The user has registration and granted permissions</li></ol> |
| Folder         | TestGroup3/Svetoslav/Login functionality  |
| Status         | Draft   |
| Priority       | High  |
| Component      | -   |
| Owner          | Svetoslav Angelov   |
| Estimated Time | -   |
| Labels         |   |
| Traceability   | Polling App - Software Requirement Specification  |
| Attachments    |   |
| Dates          | Created on 02/03/2022 08:54:47 by Svetoslav Angelov<br>Updated on 02/07/2022 11:41:45 by Svetoslav Angelov  |

## Test Script

|   |   |
|---|---|
| 1 | <b>Step</b><br>Go to the URL link and start the application   |
|   | <b>Test Data</b><br><a href="http://poll-app5-20220113.softacad.bg/polls">http://poll-app5-20220113.softacad.bg/polls</a> |
|   | <b>Expected Result</b><br>The application is loaded successfully  |

|   |  |
|---|--|
| 2 | <b>Step</b><br>Click on the button Login on the top right corner of the screen   |
|   | <b>Test Data</b><br>  |
|   | <b>Expected Result</b><br>The login form is visualized.<br><b>Login</b><br>Username or Email<br><input type="text"/><br>Password<br><input type="password"/><br><input type="button" value="Login"/> |
| 3 | <b>Step</b><br>Enter the correct Email credentials   |
|   | <b>Test Data</b><br><a href="mailto:test@test.org">test@test.org</a>   |
|   | <b>Expected Result</b><br>The Email is visualized and accepted   |
| 4 | <b>Step</b><br>Enter the correct password credentials  |
|   | <b>Test Data</b><br>123456   |
|   | <b>Expected Result</b><br>The entered password is masked and accepted.   |
| 5 | <b>Step</b><br>Click on the button Login   |
|   | <b>Test Data</b><br><input type="button" value="Login"/>   |

|   |   |
|---|---|
|   | <div></div>   |
|   | <div><div>Expected Result</div><div>The user is successfully logged in the application</div></div>                          |
| 6 | <div><div>Step</div><div>Click on the button on the right top corner of the screen</div></div>                              |
|   | <div><div>Test Data</div><div></div></div> |
|   | <div><div>Expected Result</div><div>The user is logged with the correct account- Ivan Ivanov</div></div>                    |

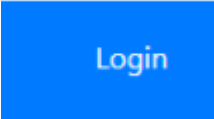
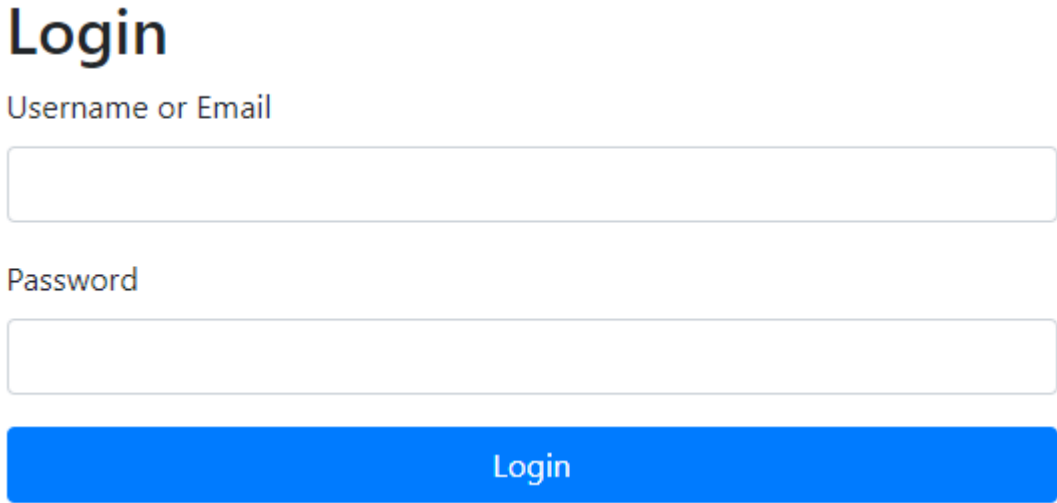
# SWTES1301-T187 (1.0) - [TG3] [Svetoslav] Login positive with username and password as User


## Details

|                |   |
|----------------|---|
| Key            | SWTES1301-T187  |
| Name           | [TG3] [Svetoslav] Login positive with username and password as User   |
| Objective      | The main purpose of the the test case is to check if the user can log in the application with correct username and correct password               |
| Precondition   | <ol style="list-style-type: none"><li>1. The user can load the application</li><li>2. The user has registration and granted permissions</li></ol> |
| Folder         | TestGroup3/Svetoslav/Login functionality  |
| Status         | Draft   |
| Priority       | High  |
| Component      | -   |
| Owner          | Svetoslav Angelov   |
| Estimated Time | -   |
| Labels         |   |
| Traceability   | Polling App - Software Requirement Specification  |
| Attachments    |   |
| Dates          | Created on 02/03/2022 11:58:33 by Svetoslav Angelov<br>Updated on 02/07/2022 11:44:57 by Svetoslav Angelov  |

## Test Script

|   |   |
|---|---|
| 1 | <b>Step</b><br>Go to the URL link and start the application   |
|   | <b>Test Data</b><br><a href="http://poll-app5-20220113.softacad.bg/polls">http://poll-app5-20220113.softacad.bg/polls</a> |
|   | <b>Expected Result</b><br>The application is loaded successfully  |

|   |   |
|---|---|
| 2 | <div data-bbox="191 111 1502 210"> <p><b>Step</b></p> <p>Click on the button Login on the top right corner of the screen</p> </div> <div data-bbox="191 210 1502 420"> <p><b>Test Data</b></p>  </div> <div data-bbox="191 420 1502 1050"> <p><b>Expected Result</b></p> <p>The login form is visualized.</p>  </div> |
| 3 | <div data-bbox="191 1071 1502 1169"> <p><b>Step</b></p> <p>Enter the correct Username credentials</p> </div> <div data-bbox="191 1169 1502 1289"> <p><b>Test Data</b></p> <p>normalUser1</p> </div> <div data-bbox="191 1289 1502 1402"> <p><b>Expected Result</b></p> <p>The Username is visualized and accepted</p> </div>  |
| 4 | <div data-bbox="191 1423 1502 1522"> <p><b>Step</b></p> <p>Enter the correct password credentials</p> </div> <div data-bbox="191 1522 1502 1642"> <p><b>Test Data</b></p> <p>123456</p> </div> <div data-bbox="191 1642 1502 1755"> <p><b>Expected Result</b></p> <p>The entered password is masked and accepted.</p> </div>  |
| 5 | <div data-bbox="191 1776 1502 1875"> <p><b>Step</b></p> <p>Click on the button Login</p> </div> <div data-bbox="191 1875 1502 1934"> <p><b>Test Data</b></p> </div>   |

|   |   |
|---|---|
|   | <div>Login</div>  |
|   | <div>Expected Result</div> <div>The user is successfully logged in the application</div>                          |
| 6 | <div>Step</div> <div>Click on the button on the right top corner of the screen</div>                              |
|   | <div>Test Data</div> <div></div> |
|   | <div>Expected Result</div> <div>The user is logged with the correct account- Ivan Ivanov</div>                    |


# SWTES1301-T190 (1.0) - [TG3] [Svetoslav] Login negative with incorrect username as User

## Details

|                |   |
|----------------|---|
| Key            | SWTES1301-T190  |
| Name           | [TG3] [Svetoslav] Login negative with incorrect username as User  |
| Objective      | The main purpose of the test case is to test if the user can log in the application with incorrect username and correct password.                 |
| Precondition   | <ol style="list-style-type: none"><li>1. The user can load the application</li><li>2. The user has registration and granted permissions</li></ol> |
| Folder         | TestGroup3/Svetoslav/Login functionality  |
| Status         | Draft   |
| Priority       | High  |
| Component      | -   |
| Owner          | Svetoslav Angelov   |
| Estimated Time | -   |
| Labels         |   |
| Traceability   | Polling App - Software Requirement Specification  |
| Attachments    |   |
| Dates          | Created on 02/03/2022 13:17:55 by Svetoslav Angelov<br>Updated on 02/07/2022 11:45:43 by Svetoslav Angelov  |

## Test Script

|   |   |
|---|---|
| 1 | <b>Step</b><br>Go to the URL address and start the application  |
|   | <b>Test Data</b><br><a href="http://poll-app5-20220113.softacad.bg/polls">http://poll-app5-20220113.softacad.bg/polls</a> |
|   | <b>Expected Result</b><br>The application is loaded successfully  |

|   |   |
|---|---|
| 2 | <b>Step</b><br>Go to the button Login at the top right corner   |
|   | <b>Test Data</b><br> |
|   | <b>Expected Result</b><br>The login page is loaded successfully                                       |
| 3 | <b>Step</b><br>The user types incorrect username  |
|   | <b>Test Data</b><br>alabala   |
|   | <b>Expected Result</b><br>The username is visualized and accepted                                     |
| 4 | <b>Step</b><br>The user types correct password  |
|   | <b>Test Data</b><br>123456  |
|   | <b>Expected Result</b><br>The password is hidden and accepted   |
| 5 | <b>Step</b><br>Click on the button Login  |
|   | <b>Test Data</b>  |

**Login**

Username or Email

Password



|  |   |
|--|---|
|  | <p><b>Expected Result</b></p> <p>The user cannot login the application. There is a message for bad credentials and the user is turned back to the Login screen.</p> |
|--|---|


# SWTES1301-T192 (1.0) - [TG3] [Svetoslav] Login negative with incorrect Email as User

## Details

|                |   |
|----------------|---|
| Key            | SWTES1301-T192  |
| Name           | [TG3] [Svetoslav] Login negative with incorrect Email as User   |
| Objective      | The main purpose of the test case is to test if the user can log in the application with incorrect Email and correct password.                    |
| Precondition   | <ol style="list-style-type: none"><li>1. The user can load the application</li><li>2. The user has registration and granted permissions</li></ol> |
| Folder         | TestGroup3/Svetoslav/Login functionality  |
| Status         | Draft   |
| Priority       | High  |
| Component      | -   |
| Owner          | Svetoslav Angelov   |
| Estimated Time | -   |
| Labels         |   |
| Traceability   | Polling App - Software Requirement Specification  |
| Attachments    |   |
| Dates          | Created on 02/03/2022 13:26:51 by Svetoslav Angelov<br>Updated on 02/07/2022 11:46:16 by Svetoslav Angelov  |

## Test Script

|   |   |
|---|---|
| 1 | <b>Step</b><br>Go to the URL address and start the application  |
|   | <b>Test Data</b><br><a href="http://poll-app5-20220113.softacad.bg/polls">http://poll-app5-20220113.softacad.bg/polls</a> |
|   | <b>Expected Result</b><br>The application is loaded successfully  |

|   |   |
|---|---|
| 2 | <b>Step</b><br>Go to the button Login at the top right corner   |
|   | <b>Test Data</b><br> |
|   | <b>Expected Result</b><br>The login page is loaded successfully                                       |
| 3 | <b>Step</b><br>The user types incorrect Email address   |
|   | <b>Test Data</b><br>alabala@abv.bg  |
|   | <b>Expected Result</b><br>The Email is visualized and accepted  |
| 4 | <b>Step</b><br>The user types correct password  |
|   | <b>Test Data</b><br>123456  |
|   | <b>Expected Result</b><br>The password is hidden and accepted   |
| 5 | <b>Step</b><br>Click on the button Login  |
|   | <b>Test Data</b>  |

Login

Username or Email

Password

|  |   |
|--|---|
|  |   |
|  | <p><b>Expected Result</b></p> <p>The user cannot login the application. There is a message for bad credentials and the user is turned back to the Login screen.</p> |


# SWTES1301-T228 (1.0) - [TG3] [Svetoslav] Login negative with correct email and missing password as User

## Details

|                |   |
|----------------|---|
| Key            | SWTES1301-T228  |
| Name           | [TG3] [Svetoslav] Login negative with correct email and missing password as User  |
| Objective      | The purpose of the test case is to check if the user entering correct email and no password, will be able to log into the application             |
| Precondition   | <ol style="list-style-type: none"><li>1. The user can load the application</li><li>2. The user has registration and granted permissions</li></ol> |
| Folder         | TestGroup3/Svetoslav/Login functionality  |
| Status         | Draft   |
| Priority       | High  |
| Component      | -   |
| Owner          | Svetoslav Angelov   |
| Estimated Time | -   |
| Labels         |   |
| Traceability   | Polling App - Software Requirement Specification  |
| Attachments    |   |
| Dates          | Created on 02/03/2022 17:11:40 by Svetoslav Angelov<br>Updated on 02/07/2022 11:46:47 by Svetoslav Angelov  |

## Test Script

|   |   |
|---|---|
| 1 | <b>Step</b><br>Go to the URL address and start the application  |
|   | <b>Test Data</b><br><a href="http://poll-app5-20220113.softacad.bg/polls">http://poll-app5-20220113.softacad.bg/polls</a> |
|   | <b>Expected Result</b><br>The application is loaded successfully  |

|   |  |
|---|--|
| 2 | <p><b>Step</b></p> <p>Go to the button Login at the top right corner</p> <p><b>Test Data</b></p>  <p><b>Expected Result</b></p> <p>The login page is loaded successfully</p>  |
| 3 | <p><b>Step</b></p> <p>The user types correct Email</p> <p><b>Test Data</b></p> <p>test@test.orgg</p> <p><b>Expected Result</b></p> <p>The Email is visualized and accepted</p>   |
| 4 | <p><b>Step</b></p> <p>The user types nothing in the password field and press the Login button</p> <p><b>Test Data</b></p> <p><b>Login</b></p> <p>Username or Email</p> <input data-bbox="198 1449 781 1491" type="text" value="test@test.orgg"/> <p>Password</p> <input data-bbox="198 1543 781 1585" type="password"/> <p>Please input your Password!</p> <p>Login</p> <p><b>Expected Result</b></p> <p>The user receive a message that the password should be entered. The user cannot log into the application.</p> |


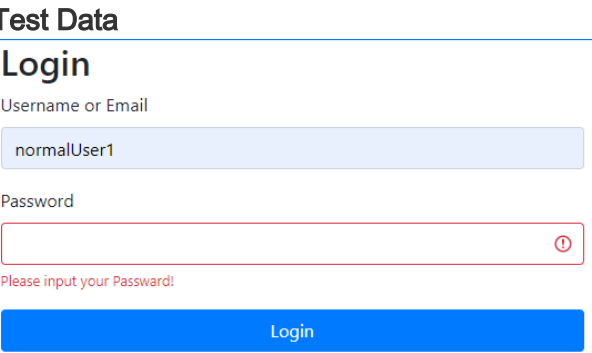
# SWTES1301-T229 (1.0) - [TG3] [Svetoslav] Login negative with correct Username and missing password as User

## Details

|                |   |
|----------------|---|
| Key            | SWTES1301-T229  |
| Name           | [TG3] [Svetoslav] Login negative with correct Username and missing password as User   |
| Objective      | The purpose of the test case is to check if the user entering correct Username and no password, will be able to log into the application          |
| Precondition   | <ol style="list-style-type: none"><li>1. The user can load the application</li><li>2. The user has registration and granted permissions</li></ol> |
| Folder         | TestGroup3/Svetoslav/Login functionality  |
| Status         | Draft   |
| Priority       | High  |
| Component      | -   |
| Owner          | Svetoslav Angelov   |
| Estimated Time | -   |
| Labels         |   |
| Traceability   | Polling App - Software Requirement Specification  |
| Attachments    |   |
| Dates          | Created on 02/03/2022 17:19:31 by Svetoslav Angelov<br>Updated on 02/07/2022 11:47:27 by Svetoslav Angelov  |

## Test Script

|   |  |
|---|--|
| 1 | <b>Step</b>  |
|   | Go to the URL address and start the application                  |
|   | <b>Test Data</b><br>http://poll-app5-20220113.softacad.bg/polls  |
|   | <b>Expected Result</b><br>The application is loaded successfully |

|   |  |
|---|--|
| 2 | <p><b>Step</b></p> <p>Go to the button Login at the top right corner</p> <p><b>Test Data</b></p>  <p><b>Expected Result</b></p> <p>The login page is loaded successfully</p>  |
| 3 | <p><b>Step</b></p> <p>The user types correct Username</p> <p><b>Test Data</b></p> <p>normalUser1</p> <p><b>Expected Result</b></p> <p>The Username is visualized and accepted</p>  |
| 4 | <p><b>Step</b></p> <p>The user types nothing in the password field and press the Login button</p> <p><b>Test Data</b></p>  <p><b>Expected Result</b></p> <p>The user receive a message that the password should be entered. The user cannot log into the application.</p> |



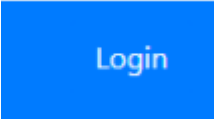
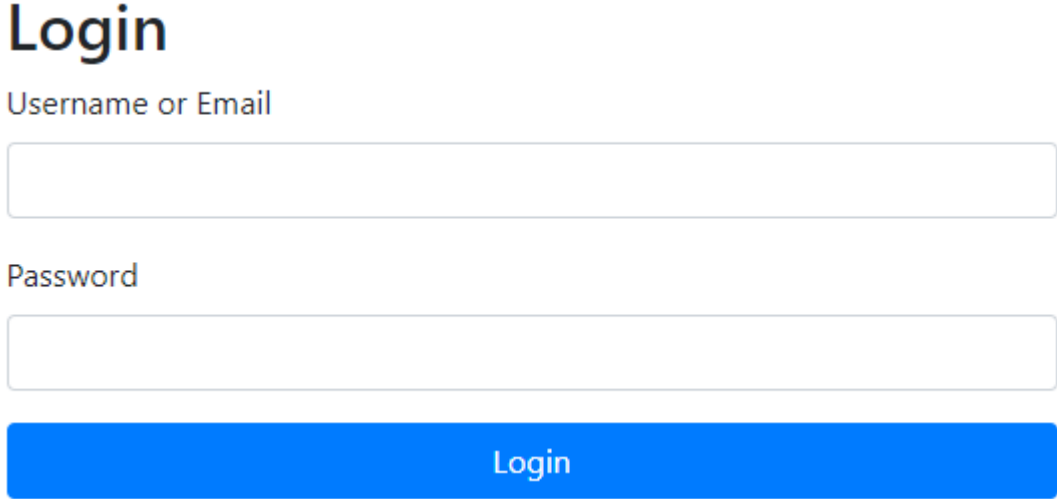
# SWTES1301-T559 (1.0) - [TG3] [Svetoslav] Login positive with e-mail and password as Admin


## Details

|                |   |
|----------------|---|
| Key            | SWTES1301-T559  |
| Name           | [TG3] [Svetoslav] Login positive with e-mail and password as Admin  |
| Objective      | The main purpose of the the test case is to check if the user (Admin) can log in the application with correct email and correct password          |
| Precondition   | <ol style="list-style-type: none"><li>1. The user can load the application</li><li>2. The user has registration and granted permissions</li></ol> |
| Folder         | TestGroup3/Svetoslav/Login functionality  |
| Status         | Draft   |
| Priority       | High  |
| Component      | -   |
| Owner          | Svetoslav Angelov   |
| Estimated Time | -   |
| Labels         |   |
| Traceability   | Polling App - Software Requirement Specification  |
| Attachments    |   |
| Dates          | Created on 02/06/2022 12:26:28 by Svetoslav Angelov<br>Updated on 02/07/2022 11:47:55 by Svetoslav Angelov  |

## Test Script

|   |  |
|---|--|
| 1 | <b>Step</b>                                  |
|   | Go to the URL link and start the application |
|   | <b>Test Data</b>                             |
|   | http://poll-app5-20220113.softacad.bg/polls  |
|   | <b>Expected Result</b>                       |
|   | The application is loaded successfully       |

|   |   |
|---|---|
| 2 | <div data-bbox="191 111 1502 210"> <p><b>Step</b></p> <p>Click on the button Login on the top right corner of the screen</p> </div> <div data-bbox="191 210 1502 420"> <p><b>Test Data</b></p>  </div> <div data-bbox="191 420 1502 1050"> <p><b>Expected Result</b></p> <p>The login form is visualized.</p>  </div> |
| 3 | <div data-bbox="191 1071 1502 1169"> <p><b>Step</b></p> <p>Enter the correct Email credentials</p> </div> <div data-bbox="191 1169 1502 1289"> <p><b>Test Data</b></p> <p><a href="mailto:tg3admin@test.org">tg3admin@test.org</a></p> </div> <div data-bbox="191 1289 1502 1404"> <p><b>Expected Result</b></p> <p>The Email is visualized and accepted</p> </div>   |
| 4 | <div data-bbox="191 1423 1502 1522"> <p><b>Step</b></p> <p>Enter the correct password credentials</p> </div> <div data-bbox="191 1522 1502 1642"> <p><b>Test Data</b></p> <p>123456</p> </div> <div data-bbox="191 1642 1502 1757"> <p><b>Expected Result</b></p> <p>The entered password is masked and accepted.</p> </div>  |
| 5 | <div data-bbox="191 1776 1502 1875"> <p><b>Step</b></p> <p>Click on the button Login</p> </div> <div data-bbox="191 1875 1502 1932"> <p><b>Test Data</b></p> </div>   |

|   |   |
|---|---|
|   | <div>Login</div>  |
|   | <div><div>Expected Result</div><div>The user is successfully logged in the application</div></div>                          |
| 6 | <div><div>Step</div><div>Click on the button on the right top corner of the screen</div></div>                              |
|   | <div><div>Test Data</div><div></div></div> |
|   | <div><div>Expected Result</div><div>The user is logged with the correct account</div></div>                                 |

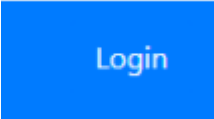
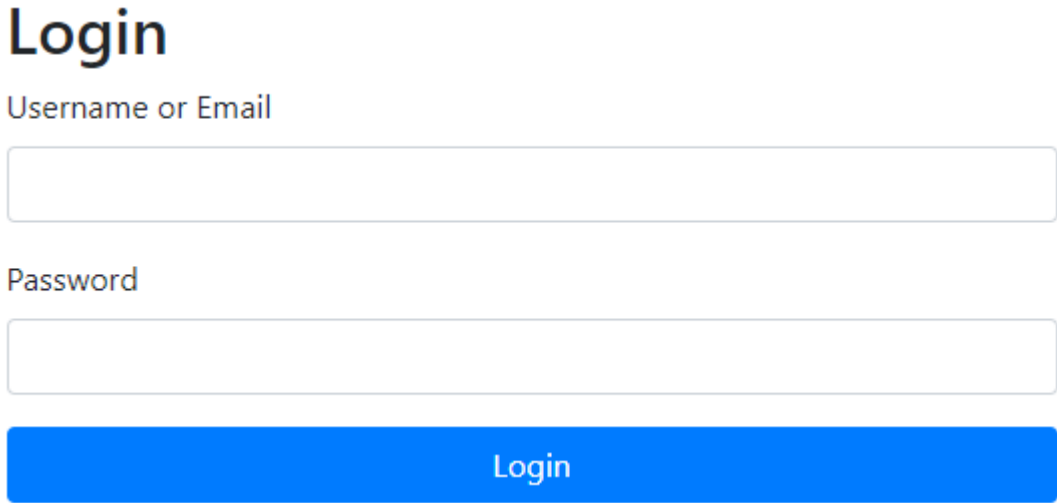
# SWTES1301-T560 (1.0) - [TG3] [Svetoslav] Login positive with username and password as Admin


## Details

|                |   |
|----------------|---|
| Key            | SWTES1301-T560  |
| Name           | [TG3] [Svetoslav] Login positive with username and password as Admin  |
| Objective      | The main purpose of the the test case is to check if the user (Admin) can log in the application with correct username and correct password       |
| Precondition   | <ol style="list-style-type: none"><li>1. The user can load the application</li><li>2. The user has registration and granted permissions</li></ol> |
| Folder         | TestGroup3/Svetoslav/Login functionality  |
| Status         | Draft   |
| Priority       | High  |
| Component      | -   |
| Owner          | Svetoslav Angelov   |
| Estimated Time | -   |
| Labels         |   |
| Traceability   | Polling App - Software Requirement Specification  |
| Attachments    |   |
| Dates          | Created on 02/06/2022 12:29:39 by Svetoslav Angelov<br>Updated on 02/07/2022 11:48:26 by Svetoslav Angelov  |

## Test Script

|   |   |
|---|---|
| 1 | <b>Step</b>   |
|   | Go to the URL link and start the application  |
|   | <b>Test Data</b>  |
|   | <a href="http://poll-app5-20220113.softacad.bg/polls">http://poll-app5-20220113.softacad.bg/polls</a> |
|   | <b>Expected Result</b>  |
|   | The application is loaded successfully  |

|   |   |
|---|---|
| 2 | <div data-bbox="191 111 1502 210"> <p><b>Step</b></p> <p>Click on the button Login on the top right corner of the screen</p> </div> <div data-bbox="191 210 1502 420"> <p><b>Test Data</b></p>  </div> <div data-bbox="191 420 1502 1050"> <p><b>Expected Result</b></p> <p>The login form is visualized.</p>  </div> |
| 3 | <div data-bbox="191 1071 1502 1169"> <p><b>Step</b></p> <p>Enter the correct username credentials</p> </div> <div data-bbox="191 1169 1502 1289"> <p><b>Test Data</b></p> <p>tg3admin</p> </div> <div data-bbox="191 1289 1502 1404"> <p><b>Expected Result</b></p> <p>The username is visualized and accepted</p> </div>   |
| 4 | <div data-bbox="191 1423 1502 1522"> <p><b>Step</b></p> <p>Enter the correct password credentials</p> </div> <div data-bbox="191 1522 1502 1642"> <p><b>Test Data</b></p> <p>123456</p> </div> <div data-bbox="191 1642 1502 1757"> <p><b>Expected Result</b></p> <p>The entered password is masked and accepted.</p> </div>  |
| 5 | <div data-bbox="191 1776 1502 1875"> <p><b>Step</b></p> <p>Click on the button Login</p> </div> <div data-bbox="191 1875 1502 1932"> <p><b>Test Data</b></p> </div>   |

|   |   |
|---|---|
|   | <div>Login</div>  |
|   | <div>Expected Result</div> <div>The user is successfully logged in the application</div>                          |
| 6 | <div>Step</div> <div>Click on the button on the right top corner of the screen</div>                              |
|   | <div>Test Data</div> <div></div> |
|   | <div>Expected Result</div> <div>The user is logged with the correct account</div>                                 |


# SWTES1301-T561 (1.0) - [TG3] [Svetoslav] Login negative with incorrect username as Admin

## Details

|                |   |
|----------------|---|
| Key            | SWTES1301-T561  |
| Name           | [TG3] [Svetoslav] Login negative with incorrect username as Admin   |
| Objective      | The main purpose of the test case is to test if the user (Admin) can log in the application with incorrect username and correct password.         |
| Precondition   | <ol style="list-style-type: none"><li>1. The user can load the application</li><li>2. The user has registration and granted permissions</li></ol> |
| Folder         | TestGroup3/Svetoslav/Login functionality  |
| Status         | Draft   |
| Priority       | High  |
| Component      | -   |
| Owner          | Svetoslav Angelov   |
| Estimated Time | -   |
| Labels         |   |
| Traceability   | Polling App - Software Requirement Specification  |
| Attachments    |   |
| Dates          | Created on 02/06/2022 12:34:14 by Svetoslav Angelov<br>Updated on 02/07/2022 11:48:56 by Svetoslav Angelov  |

## Test Script

|   |   |
|---|---|
| 1 | <b>Step</b><br>Go to the URL address and start the application  |
|   | <b>Test Data</b><br><a href="http://poll-app5-20220113.softacad.bg/polls">http://poll-app5-20220113.softacad.bg/polls</a> |
|   | <b>Expected Result</b><br>The application is loaded successfully  |
|   |   |

|   |   |
|---|---|
| 2 | <b>Step</b><br>Go to the button Login at the top right corner   |
|   | <b>Test Data</b><br> |
|   | <b>Expected Result</b><br>The login page is loaded successfully                                       |
| 3 | <b>Step</b><br>The user types incorrect username  |
|   | <b>Test Data</b><br>alabala   |
|   | <b>Expected Result</b><br>The username is visualized and accepted                                     |
| 4 | <b>Step</b><br>The user types correct password  |
|   | <b>Test Data</b><br>123456  |
|   | <b>Expected Result</b><br>The password is hidden and accepted   |
| 5 | <b>Step</b><br>Click on the button Login  |
|   | <b>Test Data</b>  |

**Login**

Username or Email

Password



|  |   |
|--|---|
|  | <p><b>Expected Result</b></p> <p>The user cannot login the application. There is a message for bad credentials and the user is turned back to the Login screen.</p> |
|--|---|


# SWTES1301-T562 (1.0) - [TG3] [Svetoslav] Login negative with incorrect Email as Admin

## Details

|                |   |
|----------------|---|
| Key            | SWTES1301-T562  |
| Name           | [TG3] [Svetoslav] Login negative with incorrect Email as Admin  |
| Objective      | The main purpose of the test case is to test if the user (Admin) can log in the application with incorrect Email and correct password.            |
| Precondition   | <ol style="list-style-type: none"><li>1. The user can load the application</li><li>2. The user has registration and granted permissions</li></ol> |
| Folder         | TestGroup3/Svetoslav/Login functionality  |
| Status         | Draft   |
| Priority       | High  |
| Component      | -   |
| Owner          | Svetoslav Angelov   |
| Estimated Time | -   |
| Labels         |   |
| Traceability   | Polling App - Software Requirement Specification  |
| Attachments    |   |
| Dates          | Created on 02/06/2022 12:38:56 by Svetoslav Angelov<br>Updated on 02/07/2022 11:49:28 by Svetoslav Angelov  |

## Test Script

|   |   |
|---|---|
| 1 | <b>Step</b><br>Go to the URL address and start the application  |
|   | <b>Test Data</b><br><a href="http://poll-app5-20220113.softacad.bg/polls">http://poll-app5-20220113.softacad.bg/polls</a> |
|   | <b>Expected Result</b><br>The application is loaded successfully  |

|   |   |
|---|---|
| 2 | <b>Step</b><br>Go to the button Login at the top right corner   |
|   | <b>Test Data</b><br> |
|   | <b>Expected Result</b><br>The login page is loaded successfully                                       |
| 3 | <b>Step</b><br>The user types incorrect Email address   |
|   | <b>Test Data</b><br>alabala@abv.bg  |
|   | <b>Expected Result</b><br>The Email is visualized and accepted  |
| 4 | <b>Step</b><br>The user types correct password  |
|   | <b>Test Data</b><br>123456  |
|   | <b>Expected Result</b><br>The password is hidden and accepted   |
| 5 | <b>Step</b><br>Click on the button Login  |
|   | <b>Test Data</b>  |

Login

Username or Email

Password

|  |   |
|--|---|
|  |   |
|  | <p><b>Expected Result</b></p> <p>The user cannot login the application. There is a message for bad credentials and the user is turned back to the Login screen.</p> |


# SWTES1301-T563 (1.0) - [TG3] [Svetoslav] Login negative with correct email and missing password as Admin

## Details

|                |   |
|----------------|---|
| Key            | SWTES1301-T563  |
| Name           | [TG3] [Svetoslav] Login negative with correct email and missing password as Admin   |
| Objective      | The purpose of the test case is to check if the user (Admin) entering correct email and no password, will be able to log into the application     |
| Precondition   | <ol style="list-style-type: none"><li>1. The user can load the application</li><li>2. The user has registration and granted permissions</li></ol> |
| Folder         | TestGroup3/Svetoslav/Login functionality  |
| Status         | Draft   |
| Priority       | High  |
| Component      | -   |
| Owner          | Svetoslav Angelov   |
| Estimated Time | -   |
| Labels         |   |
| Traceability   | Polling App - Software Requirement Specification  |
| Attachments    |   |
| Dates          | Created on 02/06/2022 12:43:13 by Svetoslav Angelov<br>Updated on 02/07/2022 11:50:07 by Svetoslav Angelov  |

## Test Script

|   |   |
|---|---|
| 1 | <b>Step</b><br>Go to the URL address and start the application  |
|   | <b>Test Data</b><br>http://poll-app5-20220113.softacad.bg/polls |
|   | <b>Expected Result</b>  |

|   |   |
|---|---|
|   | The application is loaded successfully  |
| 2 | <p><b>Step</b></p> <p>Go to the button Login at the top right corner</p> <p><b>Test Data</b></p>  <p><b>Expected Result</b></p> <p>The login page is loaded successfully</p>   |
| 3 | <p><b>Step</b></p> <p>The user types correct Email</p> <p><b>Test Data</b></p> <p><a href="mailto:tg3admin@test.org">tg3admin@test.org</a></p> <p><b>Expected Result</b></p> <p>The Email is visualized and accepted</p>  |
| 4 | <p><b>Step</b></p> <p>The user types nothing in the password field and press the Login button</p> <p><b>Test Data</b></p> <p><b>Login</b></p> <p>Username or Email</p> <input type="text" value="tg3admin@test.org"/> <p>Password</p> <input type="password"/> <p>Please input your Password!</p> <p>Login</p> <p><b>Expected Result</b></p> <p>The user receive a message that the password should be entered. The user cannot log into the application.</p> |


# SWTES1301-T566 (1.0) - [TG3] [Svetoslav] Login negative with correct Username and missing password as Admin

## Details

|                |  |
|----------------|--|
| Key            | SWTES1301-T566   |
| Name           | [TG3] [Svetoslav] Login negative with correct Username and missing password as Admin   |
| Objective      | The purpose of the test case is to check if the user ( Admin ) entering correct Username and no password, will be able to log into the application |
| Precondition   | <ol style="list-style-type: none"><li>1. The user can load the application</li><li>2. The user has registration and granted permissions</li></ol>  |
| Folder         | TestGroup3/Svetoslav/Login functionality   |
| Status         | Draft  |
| Priority       | High   |
| Component      | -  |
| Owner          | Svetoslav Angelov  |
| Estimated Time | -  |
| Labels         |  |
| Traceability   | Polling App - Software Requirement Specification   |
| Attachments    |  |
| Dates          | Created on 02/06/2022 12:46:43 by Svetoslav Angelov<br>Updated on 02/07/2022 11:50:34 by Svetoslav Angelov   |

## Test Script

|   |  |
|---|--|
| 1 | <b>Step</b>  |
|   | Go to the URL address and start the application                  |
|   | <b>Test Data</b><br>http://poll-app5-20220113.softacad.bg/polls  |
|   | <b>Expected Result</b><br>The application is loaded successfully |

|   |  |
|---|--|
| 2 | <p><b>Step</b></p> <p>Go to the button Login at the top right corner</p> <p><b>Test Data</b></p>  <p><b>Expected Result</b></p> <p>The login page is loaded successfully</p>  |
| 3 | <p><b>Step</b></p> <p>The user types correct Username</p> <p><b>Test Data</b></p> <p>tg3admin</p> <p><b>Expected Result</b></p> <p>The Username is visualized and accepted</p>   |
| 4 | <p><b>Step</b></p> <p>The user types nothing in the password field and press the Login button</p> <p><b>Test Data</b></p> <p><b>Login</b></p> <p>Username or Email</p> <input type="text" value="tg3admin"/> <p>Password</p> <input type="password"/> <p>Please input your Password!</p> <p>Login</p> <p><b>Expected Result</b></p> <p>The user receive a message that the password should be entered. The user cannot log into the application.</p> |




# SWTES1301-T769 (1.0) - [TG3] [Svetoslav] Login negative with missing email and correct password as User

## Details

|                |   |
|----------------|---|
| Key            | SWTES1301-T769  |
| Name           | [TG3] [Svetoslav] Login negative with missing email and correct password as User  |
| Objective      | The purpose of the test case is to check if the user entering no email and correct password, will be able to log into the application             |
| Precondition   | <ol style="list-style-type: none"><li>1. The user can load the application</li><li>2. The user has registration and granted permissions</li></ol> |
| Folder         | TestGroup3/Svetoslav/Login functionality  |
| Status         | Draft   |
| Priority       | High  |
| Component      | -   |
| Owner          | Svetoslav Angelov   |
| Estimated Time | -   |
| Labels         |   |
| Traceability   | Polling App - Software Requirement Specification  |
| Attachments    |   |
| Dates          | Created on 02/08/2022 08:55:41 by Svetoslav Angelov<br>Updated on 02/08/2022 09:08:24 by Svetoslav Angelov  |

## Test Script

|   |   |
|---|---|
| 1 | <b>Step</b><br>Go to the URL address and start the application  |
|   | <b>Test Data</b><br><a href="http://poll-app5-20220113.softacad.bg/polls">http://poll-app5-20220113.softacad.bg/polls</a> |
|   | <b>Expected Result</b><br>The application is loaded successfully  |

|   |  |
|---|--|
| 2 | <b>Step</b><br>Go to the button Login at the top right corner<br> |
|   | <b>Test Data</b>   |
|   | <b>Expected Result</b><br>The login page is loaded successfully  |
|   |  |
| 3 | <b>Step</b><br>The user types nothing in the Email field   |
|   | <b>Test Data</b>   |
|   | <b>Expected Result</b><br>The user receives a message that Email or username should be entered   |
|   | <b>Login</b><br>Username or Email<br><input data-bbox="207 1232 768 1272" type="text"/><br><small>Please input your username or email!</small>     |
| 4 | <b>Step</b><br>The user types the correct password and press the Login button  |
|   | <b>Test Data</b><br>123456   |
|   | <b>Expected Result</b><br>The password is accepted and hidden but the user is not be able to login.  |
|   |  |


# SWTES1301-T772 (1.0) - [TG3] [Svetoslav] Login negative with missing email and correct password as Admin

## Details

|                |   |
|----------------|---|
| Key            | SWTES1301-T772  |
| Name           | [TG3] [Svetoslav] Login negative with missing email and correct password as Admin   |
| Objective      | The purpose of the test case is to check if the user Admin entering no email and correct password, will be able to log into the application       |
| Precondition   | <ol style="list-style-type: none"><li>1. The user can load the application</li><li>2. The user has registration and granted permissions</li></ol> |
| Folder         | TestGroup3/Svetoslav/Login functionality  |
| Status         | Draft   |
| Priority       | High  |
| Component      | -   |
| Owner          | Svetoslav Angelov   |
| Estimated Time | -   |
| Labels         |   |
| Traceability   | Polling App - Software Requirement Specification  |
| Attachments    |   |
| Dates          | Created on 02/08/2022 09:37:53 by Svetoslav Angelov<br>Updated on 02/08/2022 09:42:32 by Svetoslav Angelov  |

## Test Script

|   |   |
|---|---|
| 1 | <b>Step</b><br>Go to the URL address and start the application  |
|   | <b>Test Data</b><br>http://poll-app5-20220113.softacad.bg/polls |
|   | <b>Expected Result</b>  |

|   |   |
|---|---|
|   | The application is loaded successfully  |
| 2 | <b>Step</b><br>Go to the button Login at the top right corner<br>  |
|   | <b>Test Data</b>  |
|   | <b>Expected Result</b><br>The login page is loaded successfully   |
| 3 | <b>Step</b><br>The user types nothing in the Email field  |
|   | <b>Test Data</b>  |
|   | <b>Expected Result</b><br>The user receives a message that Email or username should be entered<br><b>Login</b><br>Username or Email<br><input type="text"/><br><small>Please input your username or email!</small>  |
| 4 | <b>Step</b><br>The user types the correct password and press the Login button   |
|   | <b>Test Data</b><br>123456  |
|   | <b>Expected Result</b><br>The password is accepted and hidden but the user is not be able to login.<br><b>Login</b><br>Username or Email<br><input type="text"/><br><small>Please input your username or email!</small><br>Password<br><input type="password"/> |

|  |                  |
|--|------------------|
|  | <div>Login</div> |
|  |                  |


# SWTES1301-T773 (1.0) - [TG3] [Svetoslav] Login negative with missing Username and correct password as User

## Details

|                |   |
|----------------|---|
| Key            | SWTES1301-T773  |
| Name           | [TG3] [Svetoslav] Login negative with missing Username and correct password as User   |
| Objective      | The purpose of the test case is to check if the user entering no Username and correct password, will be able to log into the application          |
| Precondition   | <ol style="list-style-type: none"><li>1. The user can load the application</li><li>2. The user has registration and granted permissions</li></ol> |
| Folder         | TestGroup3/Svetoslav/Login functionality  |
| Status         | Draft   |
| Priority       | High  |
| Component      | -   |
| Owner          | Svetoslav Angelov   |
| Estimated Time | -   |
| Labels         |   |
| Traceability   | Polling App - Software Requirement Specification  |
| Attachments    |   |
| Dates          | Created on 02/08/2022 09:43:52 by Svetoslav Angelov<br>Updated on 02/08/2022 09:47:08 by Svetoslav Angelov  |

## Test Script

|   |   |
|---|---|
| 1 | <b>Step</b><br>Go to the URL address and start the application  |
|   | <b>Test Data</b><br>http://poll-app5-20220113.softacad.bg/polls |
|   | <b>Expected Result</b>  |

|   |   |
|---|---|
|   | The application is loaded successfully  |
| 2 | <b>Step</b><br>Go to the button Login at the top right corner<br>  |
|   | <b>Test Data</b>  |
|   | <b>Expected Result</b><br>The login page is loaded successfully   |
| 3 | <b>Step</b><br>The user types nothing in the Email/username field   |
|   | <b>Test Data</b>  |
|   | <b>Expected Result</b><br>The user receives a message that Email or username should be entered<br><b>Login</b><br>Username or Email<br><input data-bbox="207 1295 768 1337" type="text"/><br><small>Please input your username or email!</small>  |
| 4 | <b>Step</b><br>The user types the correct password and press the Login button   |
|   | <b>Test Data</b><br>123456  |
|   | <b>Expected Result</b><br>The password is accepted and hidden but the user is not be able to login.<br><b>Login</b><br>Username or Email<br><input data-bbox="207 1820 782 1862" type="text"/><br><small>Please input your username or email!</small><br>Password<br><input data-bbox="207 1942 782 1984" type="password"/> |

|  |                  |
|--|------------------|
|  | <div>Login</div> |
|  |                  |




# SWTES1301-T774 (1.0) - [TG3] [Svetoslav] Login negative with missing Username and correct password as Admin

## Details

|                |   |
|----------------|---|
| Key            | SWTES1301-T774  |
| Name           | [TG3] [Svetoslav] Login negative with missing Username and correct password as Admin  |
| Objective      | The purpose of the test case is to check if the user Admin entering no Username and correct password, will be able to log into the application    |
| Precondition   | <ol style="list-style-type: none"><li>1. The user can load the application</li><li>2. The user has registration and granted permissions</li></ol> |
| Folder         | TestGroup3/Svetoslav/Login functionality  |
| Status         | Draft   |
| Priority       | High  |
| Component      | -   |
| Owner          | Svetoslav Angelov   |
| Estimated Time | -   |
| Labels         |   |
| Traceability   | Polling App - Software Requirement Specification  |
| Attachments    |   |
| Dates          | Created on 02/08/2022 09:48:28 by Svetoslav Angelov<br>Updated on 02/08/2022 09:51:03 by Svetoslav Angelov  |

## Test Script

|   |   |
|---|---|
| 1 | <b>Step</b><br>Go to the URL address and start the application  |
|   | <b>Test Data</b><br>http://poll-app5-20220113.softacad.bg/polls |
|   | <b>Expected Result</b>  |

|   |  |
|---|--|
|   | The application is loaded successfully   |
| 2 | <b>Step</b><br>Go to the button Login at the top right corner<br>   |
|   | <b>Test Data</b>   |
|   | <b>Expected Result</b><br>The login page is loaded successfully  |
| 3 | <b>Step</b><br>The user types nothing in the Email/username field  |
|   | <b>Test Data</b>   |
|   | <b>Expected Result</b><br>The user receives a message that Email or username should be entered<br><b>Login</b><br>Username or Email<br><input data-bbox="207 1295 766 1337" type="text"/><br>Please input your username or email!  |
| 4 | <b>Step</b><br>The user types the correct password and press the Login button  |
|   | <b>Test Data</b><br>123456   |
|   | <b>Expected Result</b><br>The password is accepted and hidden but the user is not be able to login.<br><b>Login</b><br>Username or Email<br><input data-bbox="207 1820 782 1862" type="text"/><br>Please input your username or email!<br>Password<br><input data-bbox="207 1942 782 1984" type="password"/> |

|  |                  |
|--|------------------|
|  | <div>Login</div> |
|  |                  |



# SWTES1301-T775 (1.0) - [TG3] [Svetoslav] Login negative with missing email/ username and missing password as User

## Details

|                |   |
|----------------|---|
| Key            | SWTES1301-T775  |
| Name           | [TG3] [Svetoslav] Login negative with missing email/ username and missing password as User  |
| Objective      | The purpose of the test case is to check if the user entering no email/ no username and no password, will be able to log into the application     |
| Precondition   | <ol style="list-style-type: none"><li>1. The user can load the application</li><li>2. The user has registration and granted permissions</li></ol> |
| Folder         | TestGroup3/Svetoslav/Login functionality  |
| Status         | Draft   |
| Priority       | High  |
| Component      | -   |
| Owner          | Svetoslav Angelov   |
| Estimated Time | -   |
| Labels         |   |
| Traceability   | Polling App - Software Requirement Specification  |
| Attachments    |   |
| Dates          | Created on 02/08/2022 09:51:58 by Svetoslav Angelov<br>Updated on 02/08/2022 09:55:40 by Svetoslav Angelov  |

## Test Script

|   |   |
|---|---|
| 1 | <b>Step</b><br>Go to the URL address and start the application  |
|   | <b>Test Data</b><br>http://poll-app5-20220113.softacad.bg/polls |
|   | <b>Expected Result</b>  |

|   |  |
|---|--|
|   | The application is loaded successfully   |
| 2 | <b>Step</b><br>Go to the button Login at the top right corner<br>   |
|   | <b>Test Data</b>   |
|   | <b>Expected Result</b><br>The login page is loaded successfully  |
| 3 | <b>Step</b><br>The user types nothing in the Email/ username field   |
|   | <b>Test Data</b>   |
|   | <b>Expected Result</b><br>The user receives a message that Email or username should be entered<br><b>Login</b><br>Username or Email<br><input type="text"/><br><small>Please input your username or email!</small>   |
| 4 | <b>Step</b><br>The user types nothing in the password field and press the Login button   |
|   | <b>Test Data</b>   |
|   | <b>Expected Result</b><br>The the user is not be able to login.<br><b>Login</b><br>Username or Email<br><input type="text"/><br><small>Please input your username or email!</small><br>Password<br><input type="password"/><br><small>Please input your Password!</small><br> |

|  |                  |
|--|------------------|
|  | <div>Login</div> |
|  |                  |



# SWTES1301-T776 (1.0) - [TG3] [Svetoslav] Login negative with missing email/ username and missing password as Admin

## Details

|                |   |
|----------------|---|
| Key            | SWTES1301-T776  |
| Name           | [TG3] [Svetoslav] Login negative with missing email/ username and missing password as Admin   |
| Objective      | The purpose of the test case is to check if the user Admin entering no email/ no username and no password, will be able to log into the application |
| Precondition   | <ol style="list-style-type: none"><li>1. The user can load the application</li><li>2. The user has registration and granted permissions</li></ol>   |
| Folder         | TestGroup3/Svetoslav/Login functionality  |
| Status         | Draft   |
| Priority       | High  |
| Component      | -   |
| Owner          | Svetoslav Angelov   |
| Estimated Time | -   |
| Labels         |   |
| Traceability   | Polling App - Software Requirement Specification  |
| Attachments    |   |
| Dates          | Created on 02/08/2022 09:56:11 by Svetoslav Angelov<br>Updated on 02/08/2022 09:57:13 by Svetoslav Angelov  |

## Test Script

|   |   |
|---|---|
| 1 | <b>Step</b><br>Go to the URL address and start the application  |
|   | <b>Test Data</b><br>http://poll-app5-20220113.softacad.bg/polls |
|   | <b>Expected Result</b>  |

|   |  |
|---|--|
|   | The application is loaded successfully   |
| 2 | <b>Step</b><br>Go to the button Login at the top right corner<br>   |
|   | <b>Test Data</b>   |
|   | <b>Expected Result</b><br>The login page is loaded successfully  |
| 3 | <b>Step</b><br>The user types nothing in the Email/ username field   |
|   | <b>Test Data</b>   |
|   | <b>Expected Result</b><br>The user receives a message that Email or username should be entered<br><b>Login</b><br>Username or Email<br><input type="text"/><br><small>Please input your username or email!</small>   |
| 4 | <b>Step</b><br>The user types nothing in the password field and press the Login button   |
|   | <b>Test Data</b>   |
|   | <b>Expected Result</b><br>The the user is not be able to login.<br><b>Login</b><br>Username or Email<br><input type="text"/><br><small>Please input your username or email!</small><br>Password<br><input type="password"/><br><small>Please input your Password!</small><br> |



|  |                  |
|--|------------------|
|  | <div>Login</div> |
|  |                  |

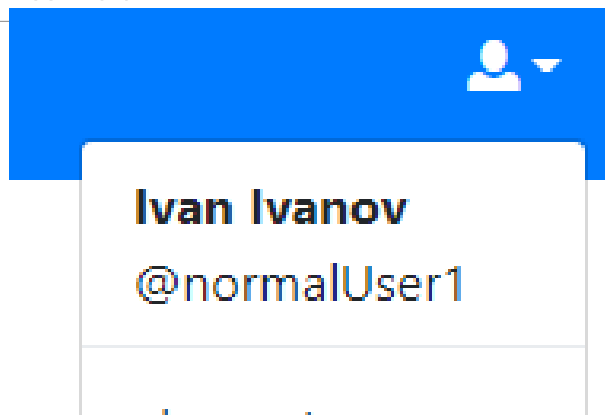
# SWTES1301-T777 (1.0) - [TG3] [Svetoslav] Logout as normal User

## Details

|                |  |
|----------------|--|
| Key            | SWTES1301-T777   |
| Name           | [TG3] [Svetoslav] Logout as normal User  |
| Objective      | The purpose of the test case is to check if the user will be able to log out of the application successfully |
| Precondition   | The user is logged into the application as Normal user   |
| Folder         | TestGroup3/Svetoslav/Logout functionality  |
| Status         | Draft  |
| Priority       | High   |
| Component      | -  |
| Owner          | Svetoslav Angelov  |
| Estimated Time | -  |
| Labels         |  |
| Traceability   | Polling App - Software Requirement Specification   |
| Attachments    |  |
| Dates          | Created on 02/08/2022 10:37:43 by Svetoslav Angelov<br>Updated on 02/08/2022 10:37:43 by Svetoslav Angelov   |

## Test Script

|   |  |
|---|--|
| 1 | <b>Step</b><br>Navigate to the top right corner to the profile icon and click on it. |
|   | <b>Test Data</b>   |



Logout

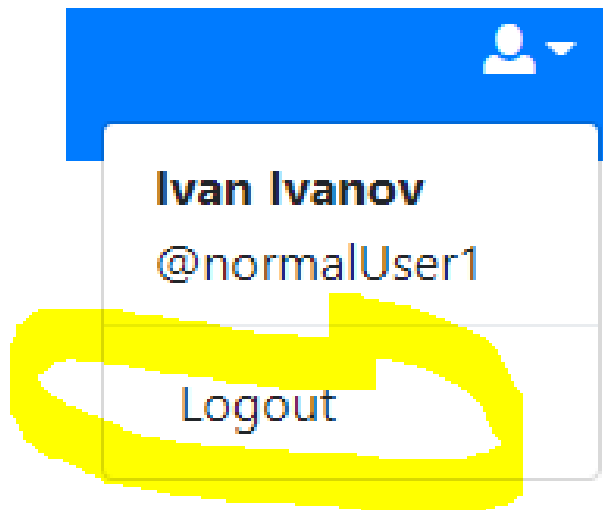
**Expected Result**

The user is logged with the correct profile- Ivan Ivanov.  
There is a Logout button

2

**Step**

Click on the Logout button



**Test Data**

**Expected Result**

The user is successfully log out of the application and back to the login screen.

# SWTES1301-T778 (1.0) - [TG3] [Svetoslav] Logout as Admin

## Details

|                |   |
|----------------|---|
| Key            | SWTES1301-T778  |
| Name           | [TG3] [Svetoslav] Logout as Admin   |
| Objective      | The purpose of the test case is to check if the Admin will be able to log out of the application successfully |
| Precondition   | The user is logged into the application as Admin  |
| Folder         | TestGroup3/Svetoslav/Logout functionality   |
| Status         | Draft   |
| Priority       | High  |
| Component      | -   |
| Owner          | Svetoslav Angelov   |
| Estimated Time | -   |
| Labels         |   |
| Traceability   | Polling App - Software Requirement Specification  |
| Attachments    |   |
| Dates          | Created on 02/08/2022 10:40:46 by Svetoslav Angelov<br>Updated on 02/08/2022 10:46:21 by Svetoslav Angelov    |

## Test Script

|   |  |
|---|--|
| 1 | <b>Step</b><br>Navigate to the top right corner to the profile icon and click on it.                               |
|   | <b>Test Data</b>   |
|   | <b>Expected Result</b><br>The Admin is logged with the correct profile- Test Group 3 .<br>There is a Logout button |
| 2 | <b>Step</b><br>Click on the Logout button  |
|   | <b>Test Data</b>   |

|  |                        |
|--|------------------------|
|  | <b>Expected Result</b> |
|--|------------------------|

|  |  |
|--|--|
|  | The Admin is successfully log out of the application and back to the login screen. |
|--|--|

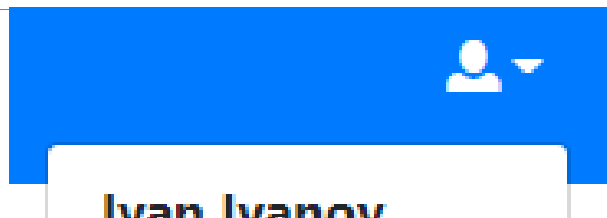
# SWTES1301-T779 (1.0) - [TG3] [Svetoslav] Logout after 60 minutes as User

## Details

|                |  |
|----------------|--|
| Key            | SWTES1301-T779   |
| Name           | [TG3] [Svetoslav] Logout after 60 minutes as User  |
| Objective      | The purpose of the test case is to check if the user will be logged out automatically after 60 minutes     |
| Precondition   | The user is logged into the application  |
| Folder         | TestGroup3/Svetoslav/Logout functionality  |
| Status         | Draft  |
| Priority       | High   |
| Component      | -  |
| Owner          | Svetoslav Angelov  |
| Estimated Time | -  |
| Labels         |  |
| Traceability   | Polling App - Software Requirement Specification   |
| Attachments    |  |
| Dates          | Created on 02/08/2022 10:58:35 by Svetoslav Angelov<br>Updated on 02/08/2022 10:58:35 by Svetoslav Angelov |

## Test Script

|   |   |
|---|---|
| 1 | <b>Step</b><br>Navigate to the profile icon at the top right corner and click on it   |
|   | <b>Test Data</b>  |
|   | <b>Expected Result</b><br>The user is logged in with the correct profile- Ivan Ivanov |



|   |   |
|---|---|
|   | <div><div>@normalUser1</div><div>Logout</div></div>   |
| 2 | <div><div><b>Step</b></div><div>Leave the application page active for at least 60 minutes without doing anything.<br/>Refresh the page after 60 minutes.</div><div><b>Test Data</b></div><div><b>Expected Result</b></div><div>The user is logged out and back to the login page.</div></div> |

# SWTES1301-T780 (1.0) - [TG3] [Svetoslav] Logout after 60 minutes as Admin

## Details

|                |  |
|----------------|--|
| Key            | SWTES1301-T780   |
| Name           | [TG3] [Svetoslav] Logout after 60 minutes as Admin   |
| Objective      | The purpose of the test case is to check if the Admin will be logged out automatically after 60 minutes    |
| Precondition   | The user is logged into the application  |
| Folder         | TestGroup3/Svetoslav/Logout functionality  |
| Status         | Draft  |
| Priority       | High   |
| Component      | -  |
| Owner          | Svetoslav Angelov  |
| Estimated Time | -  |
| Labels         |  |
| Traceability   | Polling App - Software Requirement Specification   |
| Attachments    |  |
| Dates          | Created on 02/08/2022 10:59:14 by Svetoslav Angelov<br>Updated on 02/08/2022 11:01:31 by Svetoslav Angelov |

## Test Script

|   |  |
|---|--|
| 1 | <b>Step</b><br>Navigate to the profile icon at the top right corner and click on it  |
|   | <b>Test Data</b>   |
|   | <b>Expected Result</b><br>The Admin is logged in with the correct profile-Test Group 3   |
| 2 | <b>Step</b><br>Leave the application page active for at least 60 minutes without doing anything.<br>Refresh the page after 60 minutes. |



|  |   |
|--|---|
|  | <b>Test Data</b>  |
|  | <b>Expected Result</b><br>The Admin is logged out and back to the login page. |

## SWTES1301-T931 (1.0) - [TG3][Svetoslav] Create registration positive - create profile with 3 characters for User Name

### Details

|                |   |
|----------------|---|
| Key            | SWTES1301-T931  |
| Name           | [TG3][Svetoslav] Create registration positive - create profile with 3 characters for User Name  |
| Objective      | The purpose of the test case is to check if the user can create a profile with correctly filled data.   |
| Precondition   | <ol style="list-style-type: none"><li>1. The application is started</li><li>2. The user is not logged in the application</li><li>3. The user has no registration in the application</li></ol> |
| Folder         | TestGroup3/Svetoslav/Create registration  |
| Status         | Draft   |
| Priority       | High  |
| Component      | -   |
| Owner          | Svetoslav Angelov   |
| Estimated Time | -   |
| Labels         |   |
| Traceability   | Polling App - Software Requirement Specification  |
| Attachments    |   |
| Dates          | Created on 02/10/2022 08:05:37 by Svetoslav Angelov<br>Updated on 02/10/2022 08:08:02 by Svetoslav Angelov  |

### Test Script

|   |  |
|---|--|
| 1 | <b>Step</b><br>Start the application page and click the Sign up button |
|   | <b>Test Data</b>   |
|   | <b>Expected Result</b><br>The registration form is opened              |

|   |   |
|---|---|
| 2 | <b>Step</b><br>Enter Full Name  |
|   | <b>Test Data</b><br>Veselin Minev                                       |
|   | <b>Expected Result</b><br>The name is visualized and accepted           |
| 3 | <b>Step</b><br>Enter Username with 3 characters                         |
|   | <b>Test Data</b><br>ves   |
|   | <b>Expected Result</b><br>The username is visualized and accepted       |
| 4 | <b>Step</b><br>Enter valid email  |
|   | <b>Test Data</b><br>vesko88@abv.bg                                      |
|   | <b>Expected Result</b><br>The Email is visualized and accepted          |
| 5 | <b>Step</b><br>Enter password   |
|   | <b>Test Data</b><br>vesko88   |
|   | <b>Expected Result</b><br>The password is hidden and accepted           |
| 6 | <b>Step</b><br>Click on the button Register                             |
|   | <b>Test Data</b>  |
|   | <b>Expected Result</b><br>The user`s registration is successfully done. |

# SWTES1301-T932 (1.0) - [TG3][Svetoslav] Create registration positive - create profile with 15 characters for User Name

## Details

|                |   |
|----------------|---|
| Key            | SWTES1301-T932  |
| Name           | [TG3][Svetoslav] Create registration positive - create profile with 15 characters for User Name   |
| Objective      | The purpose of the test case is to check if the user can create a profile with correctly filled data.   |
| Precondition   | <ol style="list-style-type: none"><li>1. The application is started</li><li>2. The user is not logged in the application</li><li>3. The user has no registration in the application</li></ol> |
| Folder         | TestGroup3/Svetoslav/Create registration  |
| Status         | Draft   |
| Priority       | High  |
| Component      | -   |
| Owner          | Svetoslav Angelov   |
| Estimated Time | -   |
| Labels         |   |
| Traceability   | Polling App - Software Requirement Specification  |
| Attachments    |   |
| Dates          | Created on 02/10/2022 08:14:41 by Svetoslav Angelov<br>Updated on 02/10/2022 08:22:00 by Svetoslav Angelov  |

## Test Script

|   |  |
|---|--|
| 1 | <b>Step</b><br>Start the application page and click the Sign up button |
|   | <b>Test Data</b>   |
|   | <b>Expected Result</b><br>The registration form is opened              |

|   |   |
|---|---|
| 2 | <b>Step</b><br>Enter Full Name  |
|   | <b>Test Data</b><br>Teodora Pesheva                                     |
|   | <b>Expected Result</b><br>The name is visualized and accepted           |
| 3 | <b>Step</b><br>Enter Username with 15 characters                        |
|   | <b>Test Data</b><br>teddypesheva123                                     |
|   | <b>Expected Result</b><br>The username is visualized and accepted       |
| 4 | <b>Step</b><br>Enter valid email  |
|   | <b>Test Data</b><br>teddy88@abv.bg                                      |
|   | <b>Expected Result</b><br>The Email is visualized and accepted          |
| 5 | <b>Step</b><br>Enter password   |
|   | <b>Test Data</b><br>teddy88   |
|   | <b>Expected Result</b><br>The password is hidden and accepted           |
| 6 | <b>Step</b><br>Click on the button Register                             |
|   | <b>Test Data</b>  |
|   | <b>Expected Result</b><br>The user`s registration is successfully done. |

## SWTES1301-T933 (1.0) - [TG3][Svetoslav] Create registration positive - create profile with 10 characters for User Name

### Details

|                |   |
|----------------|---|
| Key            | SWTES1301-T933  |
| Name           | [TG3][Svetoslav] Create registration positive - create profile with 10 characters for User Name   |
| Objective      | The purpose of the test case is to check if the user can create a profile with correctly filled data.   |
| Precondition   | <ol style="list-style-type: none"><li>1. The application is started</li><li>2. The user is not logged in the application</li><li>3. The user has no registration in the application</li></ol> |
| Folder         | TestGroup3/Svetoslav/Create registration  |
| Status         | Draft   |
| Priority       | High  |
| Component      | -   |
| Owner          | Svetoslav Angelov   |
| Estimated Time | -   |
| Labels         |   |
| Traceability   | Polling App - Software Requirement Specification  |
| Attachments    |   |
| Dates          | Created on 02/10/2022 08:23:49 by Svetoslav Angelov<br>Updated on 02/10/2022 08:26:25 by Svetoslav Angelov  |

### Test Script

|   |  |
|---|--|
| 1 | <b>Step</b><br>Start the application page and click the Sign up button |
|   | <b>Test Data</b>   |
|   | <b>Expected Result</b><br>The registration form is opened              |

|   |   |
|---|---|
| 2 | <b>Step</b><br>Enter Full Name  |
|   | <b>Test Data</b><br>Teodora Pesheva                                     |
|   | <b>Expected Result</b><br>The name is visualized and accepted           |
| 3 | <b>Step</b><br>Enter Username with 10 characters                        |
|   | <b>Test Data</b><br>tedpesheva  |
|   | <b>Expected Result</b><br>The username is visualized and accepted       |
| 4 | <b>Step</b><br>Enter valid email  |
|   | <b>Test Data</b><br>teddy88@abv.bg                                      |
|   | <b>Expected Result</b><br>The Email is visualized and accepted          |
| 5 | <b>Step</b><br>Enter password   |
|   | <b>Test Data</b><br>teddy88   |
|   | <b>Expected Result</b><br>The password is hidden and accepted           |
| 6 | <b>Step</b><br>Click on the button Register                             |
|   | <b>Test Data</b>  |
|   | <b>Expected Result</b><br>The user`s registration is successfully done. |

## SWTES1301-T934 (1.0) - [TG3][Svetoslav] Create registration positive - create profile with 4 characters for Full Name

### Details

|                |   |
|----------------|---|
| Key            | SWTES1301-T934  |
| Name           | [TG3][Svetoslav] Create registration positive - create profile with 4 characters for Full Name  |
| Objective      | The purpose of the test case is to check if the user can create a profile with correctly filled data.   |
| Precondition   | <ol style="list-style-type: none"><li>1. The application is started</li><li>2. The user is not logged in the application</li><li>3. The user has no registration in the application</li></ol> |
| Folder         | TestGroup3/Svetoslav/Create registration  |
| Status         | Draft   |
| Priority       | High  |
| Component      | -   |
| Owner          | Svetoslav Angelov   |
| Estimated Time | -   |
| Labels         |   |
| Traceability   | Polling App - Software Requirement Specification  |
| Attachments    |   |
| Dates          | Created on 02/10/2022 08:28:54 by Svetoslav Angelov<br>Updated on 02/12/2022 11:41:50 by Svetoslav Angelov  |

### Test Script

|   |   |
|---|---|
| 1 | <b>Step</b><br>Start the application page and click the Sign up button<br><a href="http://poll-app5-20220113.softacad.bg/polls">http://poll-app5-20220113.softacad.bg/polls</a> |
|   | <b>Test Data</b>  |



|   |   |
|---|---|
|   | <b>Expected Result</b><br>The registration form is opened               |
| 2 | <b>Step</b><br>Enter Full Name with 4 characters                        |
|   | <b>Test Data</b><br>Tedi  |
|   | <b>Expected Result</b><br>The name is visualized and accepted           |
| 3 | <b>Step</b><br>Enter Username   |
|   | <b>Test Data</b><br>tedpeshevaa   |
|   | <b>Expected Result</b><br>The username is visualized and accepted       |
| 4 | <b>Step</b><br>Enter valid email  |
|   | <b>Test Data</b><br>teddy88@abv.bg                                      |
|   | <b>Expected Result</b><br>The Email is visualized and accepted          |
| 5 | <b>Step</b><br>Enter password   |
|   | <b>Test Data</b><br>teddy88   |
|   | <b>Expected Result</b><br>The password is hidden and accepted           |
| 6 | <b>Step</b><br>Click on the button Register                             |
|   | <b>Test Data</b>  |
|   | <b>Expected Result</b><br>The user`s registration is successfully done. |

## SWTES1301-T935 (1.0) - [TG3][Svetoslav] Create registration positive - create profile with 40 characters for Full Name

### Details

|                |   |
|----------------|---|
| Key            | SWTES1301-T935  |
| Name           | [TG3][Svetoslav] Create registration positive - create profile with 40 characters for Full Name   |
| Objective      | The purpose of the test case is to check if the user can create a profile with correctly filled data.   |
| Precondition   | <ol style="list-style-type: none"><li>1. The application is started</li><li>2. The user is not logged in the application</li><li>3. The user has no registration in the application</li></ol> |
| Folder         | TestGroup3/Svetoslav/Create registration  |
| Status         | Draft   |
| Priority       | High  |
| Component      | -   |
| Owner          | Svetoslav Angelov   |
| Estimated Time | -   |
| Labels         |   |
| Traceability   | Polling App - Software Requirement Specification  |
| Attachments    |   |
| Dates          | Created on 02/10/2022 08:33:15 by Svetoslav Angelov<br>Updated on 02/10/2022 08:35:37 by Svetoslav Angelov  |

### Test Script

|   |   |
|---|---|
| 1 | <b>Step</b><br>Start the application page and click the Sign up button<br><a href="http://poll-app5-20220113.softacad.bg/polls">http://poll-app5-20220113.softacad.bg/polls</a> |
|   | <b>Test Data</b>  |

|   |   |
|---|---|
|   | <b>Expected Result</b><br>The registration form is opened               |
| 2 | <b>Step</b><br>Enter Full Name with 40 characters                       |
|   | <b>Test Data</b><br>Tedito88Tedito88Tedito88Tedito88Tedito88            |
|   | <b>Expected Result</b><br>The name is visualized and accepted           |
| 3 | <b>Step</b><br>Enter Username   |
|   | <b>Test Data</b><br>tedpesheva  |
|   | <b>Expected Result</b><br>The username is visualized and accepted       |
| 4 | <b>Step</b><br>Enter valid email  |
|   | <b>Test Data</b><br>teddy88@abv.bg                                      |
|   | <b>Expected Result</b><br>The Email is visualized and accepted          |
| 5 | <b>Step</b><br>Enter password   |
|   | <b>Test Data</b><br>teddy88   |
|   | <b>Expected Result</b><br>The password is hidden and accepted           |
| 6 | <b>Step</b><br>Click on the button Register                             |
|   | <b>Test Data</b>  |
|   | <b>Expected Result</b><br>The user`s registration is successfully done. |

## SWTES1301-T937 (1.0) - [TG3][Svetoslav] Create registration positive - create profile with 6 characters for Password

### Details

|                |   |
|----------------|---|
| Key            | SWTES1301-T937  |
| Name           | [TG3][Svetoslav] Create registration positive - create profile with 6 characters for Password   |
| Objective      | The purpose of the test case is to check if the user can create a profile with correctly filled data.   |
| Precondition   | <ol style="list-style-type: none"><li>1. The application is started</li><li>2. The user is not logged in the application</li><li>3. The user has no registration in the application</li></ol> |
| Folder         | TestGroup3/Svetoslav/Create registration  |
| Status         | Draft   |
| Priority       | High  |
| Component      | -   |
| Owner          | Svetoslav Angelov   |
| Estimated Time | -   |
| Labels         |   |
| Traceability   | Polling App - Software Requirement Specification  |
| Attachments    |   |
| Dates          | Created on 02/10/2022 08:38:06 by Svetoslav Angelov<br>Updated on 02/10/2022 08:54:21 by Svetoslav Angelov  |

### Test Script

|   |   |
|---|---|
| 1 | <b>Step</b><br>Start the application page and click the Sign up button<br><a href="http://poll-app5-20220113.softacad.bg/polls">http://poll-app5-20220113.softacad.bg/polls</a> |
|   | <b>Test Data</b>  |

|   |   |
|---|---|
|   | <b>Expected Result</b><br>The registration form is opened               |
| 2 | <b>Step</b><br>Enter Full Name  |
|   | <b>Test Data</b><br>Tedito88Tedito88Tedito88Tedito88Tedito88            |
|   | <b>Expected Result</b><br>The name is visualized and accepted           |
| 3 | <b>Step</b><br>Enter Username   |
|   | <b>Test Data</b><br>tedpesheva  |
|   | <b>Expected Result</b><br>The username is visualized and accepted       |
| 4 | <b>Step</b><br>Enter valid email  |
|   | <b>Test Data</b><br>t@v.bg  |
|   | <b>Expected Result</b><br>The Email is visualized and accepted          |
| 5 | <b>Step</b><br>Enter password with 6 characters                         |
|   | <b>Test Data</b><br>tedi88  |
|   | <b>Expected Result</b><br>The password is hidden and accepted           |
| 6 | <b>Step</b><br>Click on the button Register                             |
|   | <b>Test Data</b>  |
|   | <b>Expected Result</b><br>The user`s registration is successfully done. |

## SWTES1301-T938 (1.0) - [TG3][Svetoslav] Create registration positive - create profile with 12 characters for Password

### Details

|                |   |
|----------------|---|
| Key            | SWTES1301-T938  |
| Name           | [TG3][Svetoslav] Create registration positive - create profile with 12 characters for Password  |
| Objective      | The purpose of the test case is to check if the user can create a profile with correctly filled data.   |
| Precondition   | <ol style="list-style-type: none"><li>1. The application is started</li><li>2. The user is not logged in the application</li><li>3. The user has no registration in the application</li></ol> |
| Folder         | TestGroup3/Svetoslav/Create registration  |
| Status         | Draft   |
| Priority       | High  |
| Component      | -   |
| Owner          | Svetoslav Angelov   |
| Estimated Time | -   |
| Labels         |   |
| Traceability   | Polling App - Software Requirement Specification  |
| Attachments    |   |
| Dates          | Created on 02/10/2022 08:41:43 by Svetoslav Angelov<br>Updated on 02/10/2022 08:55:14 by Svetoslav Angelov  |

### Test Script

|   |   |
|---|---|
| 1 | <b>Step</b><br>Start the application page and click the Sign up button<br><a href="http://poll-app5-20220113.softacad.bg/polls">http://poll-app5-20220113.softacad.bg/polls</a> |
|   | <b>Test Data</b>  |

|   |   |
|---|---|
|   | <b>Expected Result</b><br>The registration form is opened               |
| 2 | <b>Step</b><br>Enter Full Name  |
|   | <b>Test Data</b><br>Tedito88Tedito88Tedito88Tedito88Tedito88            |
|   | <b>Expected Result</b><br>The name is visualized and accepted           |
| 3 | <b>Step</b><br>Enter Username   |
|   | <b>Test Data</b><br>tedpesheva  |
|   | <b>Expected Result</b><br>The username is visualized and accepted       |
| 4 | <b>Step</b><br>Enter valid email  |
|   | <b>Test Data</b><br>tedi8@abv.bg  |
|   | <b>Expected Result</b><br>The Email is visualized and accepted          |
| 5 | <b>Step</b><br>Enter password with 12 characters                        |
|   | <b>Test Data</b><br>teodorapes88  |
|   | <b>Expected Result</b><br>The password is hidden and accepted           |
| 6 | <b>Step</b><br>Click on the button Register                             |
|   | <b>Test Data</b>  |
|   | <b>Expected Result</b><br>The user`s registration is successfully done. |

## SWTES1301-T939 (1.0) - [TG3][Svetoslav] Create registration positive - create profile with 20 characters for Password

### Details

|                |   |
|----------------|---|
| Key            | SWTES1301-T939  |
| Name           | [TG3][Svetoslav] Create registration positive - create profile with 20 characters for Password  |
| Objective      | The purpose of the test case is to check if the user can create a profile with correctly filled data.   |
| Precondition   | <ol style="list-style-type: none"><li>1. The application is started</li><li>2. The user is not logged in the application</li><li>3. The user has no registration in the application</li></ol> |
| Folder         | TestGroup3/Svetoslav/Create registration  |
| Status         | Draft   |
| Priority       | High  |
| Component      | -   |
| Owner          | Svetoslav Angelov   |
| Estimated Time | -   |
| Labels         |   |
| Traceability   | Polling App - Software Requirement Specification  |
| Attachments    |   |
| Dates          | Created on 02/10/2022 08:43:28 by Svetoslav Angelov<br>Updated on 02/10/2022 08:47:12 by Svetoslav Angelov  |

### Test Script

|   |   |
|---|---|
| 1 | <b>Step</b><br>Start the application page and click the Sign up button<br><a href="http://poll-app5-20220113.softacad.bg/polls">http://poll-app5-20220113.softacad.bg/polls</a> |
|   | <b>Test Data</b>  |



|   |   |
|---|---|
|   | <b>Expected Result</b><br>The registration form is opened               |
| 2 | <b>Step</b><br>Enter Full Name  |
|   | <b>Test Data</b><br>Tedito88Tedito88Tedito88Tedito88Tedito88            |
|   | <b>Expected Result</b><br>The name is visualized and accepted           |
| 3 | <b>Step</b><br>Enter Username   |
|   | <b>Test Data</b><br>tedpesheva  |
|   | <b>Expected Result</b><br>The username is visualized and accepted       |
| 4 | <b>Step</b><br>Enter valid email  |
|   | <b>Test Data</b><br>tedi8@abv.bg  |
|   | <b>Expected Result</b><br>The Email is visualized and accepted          |
| 5 | <b>Step</b><br>Enter password with 20 characters                        |
|   | <b>Test Data</b><br>teodorapesheva123456                                |
|   | <b>Expected Result</b><br>The password is hidden and accepted           |
| 6 | <b>Step</b><br>Click on the button Register                             |
|   | <b>Test Data</b>  |
|   | <b>Expected Result</b><br>The user`s registration is successfully done. |

## SWTES1301-T940 (1.0) - [TG3][Svetoslav] Create registration positive - create profile with 20 characters for Full Name

### Details

|                |   |
|----------------|---|
| Key            | SWTES1301-T940  |
| Name           | [TG3][Svetoslav] Create registration positive - create profile with 20 characters for Full Name   |
| Objective      | The purpose of the test case is to check if the user can create a profile with correctly filled data.   |
| Precondition   | <ol style="list-style-type: none"><li>1. The application is started</li><li>2. The user is not logged in the application</li><li>3. The user has no registration in the application</li></ol> |
| Folder         | TestGroup3/Svetoslav/Create registration  |
| Status         | Draft   |
| Priority       | High  |
| Component      | -   |
| Owner          | Svetoslav Angelov   |
| Estimated Time | -   |
| Labels         |   |
| Traceability   | Polling App - Software Requirement Specification  |
| Attachments    |   |
| Dates          | Created on 02/10/2022 08:48:50 by Svetoslav Angelov<br>Updated on 02/10/2022 08:49:46 by Svetoslav Angelov  |

### Test Script

|   |   |
|---|---|
| 1 | <b>Step</b><br>Start the application page and click the Sign up button<br><a href="http://poll-app5-20220113.softacad.bg/polls">http://poll-app5-20220113.softacad.bg/polls</a> |
|   | <b>Test Data</b>  |

|   |   |
|---|---|
|   | <b>Expected Result</b><br>The registration form is opened               |
| 2 | <b>Step</b><br>Enter Full Name with 20 characters                       |
|   | <b>Test Data</b><br>TediTediTediTediTedi                                |
|   | <b>Expected Result</b><br>The name is visualized and accepted           |
| 3 | <b>Step</b><br>Enter Username   |
|   | <b>Test Data</b><br>tedpesheva  |
|   | <b>Expected Result</b><br>The username is visualized and accepted       |
| 4 | <b>Step</b><br>Enter valid email  |
|   | <b>Test Data</b><br>teddy88@abv.bg                                      |
|   | <b>Expected Result</b><br>The Email is visualized and accepted          |
| 5 | <b>Step</b><br>Enter password   |
|   | <b>Test Data</b><br>teddy88   |
|   | <b>Expected Result</b><br>The password is hidden and accepted           |
| 6 | <b>Step</b><br>Click on the button Register                             |
|   | <b>Test Data</b>  |
|   | <b>Expected Result</b><br>The user`s registration is successfully done. |

## SWTES1301-T949 (1.0) - [TG3][Svetoslav] Create registration negative - create profile with 2 characters for User Name

### Details

|                |   |
|----------------|---|
| Key            | SWTES1301-T949  |
| Name           | [TG3][Svetoslav] Create registration negative - create profile with 2 characters for User Name  |
| Objective      | The purpose of the test case is to check if the user entering incorrect data will be able to create a registration  |
| Precondition   | <ol style="list-style-type: none"><li>1. The application is started</li><li>2. The user is not logged in the application</li><li>3. The user has no registration in the application</li></ol> |
| Folder         | TestGroup3/Svetoslav/Create registration  |
| Status         | Draft   |
| Priority       | High  |
| Component      | -   |
| Owner          | Svetoslav Angelov   |
| Estimated Time | -   |
| Labels         |   |
| Traceability   | Polling App - Software Requirement Specification  |
| Attachments    |   |
| Dates          | Created on 02/10/2022 12:18:57 by Svetoslav Angelov<br>Updated on 02/11/2022 15:58:23 by Svetoslav Angelov  |

### Test Script

|   |  |
|---|--|
| 1 | <b>Step</b><br>Start the application page and click the Sign up button |
|   | <b>Test Data</b>   |
|   | <b>Expected Result</b><br>The registration form is opened              |

|   |   |
|---|---|
| 2 | <b>Step</b><br>Enter Full Name  |
|   | <b>Test Data</b><br>Veselin Minev                                     |
|   | <b>Expected Result</b><br>The name is visualized and accepted         |
| 3 | <b>Step</b><br>Enter Username with 2 characters                       |
|   | <b>Test Data</b><br>ve  |
|   | <b>Expected Result</b><br>The username is visualized but not accepted |
| 4 | <b>Step</b><br>Enter valid email                                      |
|   | <b>Test Data</b><br>vesko88@abv.bg                                    |
|   | <b>Expected Result</b><br>The Email is visualized and accepted        |
| 5 | <b>Step</b><br>Enter password   |
|   | <b>Test Data</b><br>vesko88   |
|   | <b>Expected Result</b><br>The password is hidden and accepted         |
| 6 | <b>Step</b><br>Click on the button Register                           |
|   | <b>Test Data</b>  |
|   | <b>Expected Result</b><br>The user`s registration is unsuccessful.    |

## SWTES1301-T972 (1.0) - [TG3][Svetoslav] Create registration negative - create profile with 5 characters for Password

### Details

|                |   |
|----------------|---|
| Key            | SWTES1301-T972  |
| Name           | [TG3][Svetoslav] Create registration negative - create profile with 5 characters for Password   |
| Objective      | The purpose of the test case is to check if the user entering incorrect data will be able to create a registration  |
| Precondition   | <ol style="list-style-type: none"><li>1. The application is started</li><li>2. The user is not logged in the application</li><li>3. The user has no registration in the application</li></ol> |
| Folder         | TestGroup3/Svetoslav/Create registration  |
| Status         | Draft   |
| Priority       | High  |
| Component      | -   |
| Owner          | Svetoslav Angelov   |
| Estimated Time | -   |
| Labels         |   |
| Traceability   | Polling App - Software Requirement Specification  |
| Attachments    |   |
| Dates          | Created on 02/10/2022 15:51:12 by Svetoslav Angelov<br>Updated on 02/11/2022 15:59:17 by Svetoslav Angelov  |

### Test Script

|   |  |
|---|--|
| 1 | <b>Step</b><br>Start the application page and click the Sign up button |
|   | <b>Test Data</b>   |
|   | <b>Expected Result</b><br>The registration form is opened              |

|   |  |
|---|--|
| 2 | <b>Step</b><br>Enter Full Name                                     |
|   | <b>Test Data</b><br>Veselin Minev                                  |
|   | <b>Expected Result</b><br>The name is visualized and accepted      |
| 3 | <b>Step</b><br>Enter Username                                      |
|   | <b>Test Data</b><br>veselin88                                      |
|   | <b>Expected Result</b><br>The username is visualized and accepted  |
| 4 | <b>Step</b><br>Enter valid email                                   |
|   | <b>Test Data</b><br>vesko88@abv.bg                                 |
|   | <b>Expected Result</b><br>The Email is visualized and accepted     |
| 5 | <b>Step</b><br>Enter password with 5 characters                    |
|   | <b>Test Data</b><br>ves88  |
|   | <b>Expected Result</b><br>The password is hidden but not accepted  |
| 6 | <b>Step</b><br>Click on the button Register                        |
|   | <b>Test Data</b>   |
|   | <b>Expected Result</b><br>The user`s registration is unsuccessful. |

## SWTES1301-T987 (1.0) - [TG3][Svetoslav] Create registration negative - create profile with 3 characters for Full Name

### Details

|                |   |
|----------------|---|
| Key            | SWTES1301-T987  |
| Name           | [TG3][Svetoslav] Create registration negative - create profile with 3 characters for Full Name  |
| Objective      | The purpose of the test case is to check if the user entering incorrect data will be able to create a registration  |
| Precondition   | <ol style="list-style-type: none"><li>1. The application is started</li><li>2. The user is not logged in the application</li><li>3. The user has no registration in the application</li></ol> |
| Folder         | TestGroup3/Svetoslav/Create registration  |
| Status         | Draft   |
| Priority       | High  |
| Component      | -   |
| Owner          | Svetoslav Angelov   |
| Estimated Time | -   |
| Labels         |   |
| Traceability   | Polling App - Software Requirement Specification  |
| Attachments    |   |
| Dates          | Created on 02/10/2022 16:39:12 by Svetoslav Angelov<br>Updated on 02/11/2022 15:59:50 by Svetoslav Angelov  |

### Test Script

|   |  |
|---|--|
| 1 | <b>Step</b><br>Start the application page and click the Sign up button |
|   | <b>Test Data</b>   |
|   | <b>Expected Result</b><br>The registration form is opened              |




|   |  |
|---|--|
| 2 | <b>Step</b><br>Enter Full Name with 3 characters                   |
|   | <b>Test Data</b><br>Ves  |
|   | <b>Expected Result</b><br>The name is visualized but not accepted  |
| 3 | <b>Step</b><br>Enter Username                                      |
|   | <b>Test Data</b><br>veselin88                                      |
|   | <b>Expected Result</b><br>The username is visualized and accepted  |
| 4 | <b>Step</b><br>Enter valid email                                   |
|   | <b>Test Data</b><br>vesko88@abv.bg                                 |
|   | <b>Expected Result</b><br>The Email is visualized and accepted     |
| 5 | <b>Step</b><br>Enter password                                      |
|   | <b>Test Data</b><br>ves88  |
|   | <b>Expected Result</b><br>The password is hidden and accepted      |
| 6 | <b>Step</b><br>Click on the button Register                        |
|   | <b>Test Data</b>   |
|   | <b>Expected Result</b><br>The user`s registration is unsuccessful. |

# SWTES1301-T1272 (1.0) - [TG3] [Svetoslav] Poll creation as Admin

## Details

|                |   |
|----------------|---|
| Key            | SWTES1301-T1272   |
| Name           | [TG3] [Svetoslav] Poll creation as Admin  |
| Objective      | As an Admin I want to be able to create a new poll  |
| Precondition   | <div>1. The user has Admin permissions</div> <div>2. The user is logged in the application</div>                              |
| Folder         | TestGroup3/Svetoslav/Create poll  |
| Status         | Draft   |
| Priority       | High  |
| Component      | -   |
| Owner          | Svetoslav Angelov   |
| Estimated Time | -   |
| Labels         |   |
| Traceability   | Polling App - Software Requirement Specification  |
| Attachments    |   |
| Dates          | <div>Created on 02/20/2022 10:46:37 by Svetoslav Angelov</div> <div>Updated on 02/20/2022 10:46:37 by Svetoslav Angelov</div> |

## Test Script

|   |  |
|---|--|
| 1 | <div><div>Step</div><div>Navigate to the button New poll at the top right corner and click on it</div><div></div></div> |
|---|--|

|   |   |
|---|---|
|   | <b>Test Data</b>  |
|   | <b>Expected Result</b><br>The creation poll form is visualized                  |
| 2 | <b>Step</b><br>Enter your question in the first field.                          |
|   | <b>Test Data</b><br>Are you happy?  |
|   | <b>Expected Result</b><br>The question is visualized and accepted by the field. |
| 3 | <b>Step</b><br>Fill the field "Choice one"                                      |
|   | <b>Test Data</b><br>Yes   |
|   | <b>Expected Result</b><br>The answer is visualized and accepted by the field.   |
| 4 | <b>Step</b><br>Fill the field "Choice 2 "                                       |
|   | <b>Test Data</b><br>No  |
|   | <b>Expected Result</b><br>The answer is visualized and accepted by the field.   |
| 5 | <b>Step</b><br>Click on the button Add choice and fill the field Choice 3       |
|   | <b>Test Data</b><br>I am not sure   |
|   | <b>Expected Result</b><br>The answer is visualized and accepted by the field.   |
| 6 | <b>Step</b><br>Choice value for poll lenght Days                                |
|   | <b>Test Data</b><br>7   |
|   | <b>Expected Result</b>  |


|   |   |
|---|---|
|   | The value is accepted                                       |
| 7 | <b>Step</b><br>Choice value for Hours                       |
|   | <b>Test Data</b><br>23                                      |
|   | <b>Expected Result</b><br>The value is accepted             |
| 8 | <b>Step</b><br>Click on the button Create poll              |
|   | <b>Test Data</b>  |
|   | <b>Expected Result</b><br>The poll is successfully created. |

# SWTES1301-T1273 (1.0) - [TG3] [Svetoslav] Poll creation as normal user- Negative

## Details

|                |  |
|----------------|--|
| Key            | SWTES1301-T1273  |
| Name           | [TG3] [Svetoslav] Poll creation as normal user- Negative   |
| Objective      | As a normal User I want to be able to create a new poll  |
| Precondition   | 1. The user is logged in the application   |
| Folder         | TestGroup3/Svetoslav/Create poll   |
| Status         | Draft  |
| Priority       | High   |
| Component      | -  |
| Owner          | Svetoslav Angelov  |
| Estimated Time | -  |
| Labels         |  |
| Traceability   | Polling App - Software Requirement Specification   |
| Attachments    |  |
| Dates          | Created on 02/20/2022 10:51:17 by Svetoslav Angelov<br>Updated on 02/20/2022 10:57:29 by Svetoslav Angelov |

## Test Script

|   |   |
|---|---|
| 1 | <b>Step</b><br>Navigate to the button New poll at the top right corner and click on it<br> |
|---|---|

|   |   |
|---|---|
|   | <b>Test Data</b>  |
|   | <b>Expected Result</b><br>The creation poll form is visualized                  |
| 2 | <b>Step</b><br>Enter your question in the first field.                          |
|   | <b>Test Data</b><br>Do you like travelling?                                     |
|   | <b>Expected Result</b><br>The question is visualized and accepted by the field. |
| 3 | <b>Step</b><br>Fill the field "Choice one"                                      |
|   | <b>Test Data</b><br>Yes   |
|   | <b>Expected Result</b><br>The answer is visualized and accepted by the field.   |
| 4 | <b>Step</b><br>Fill the field "Choice 2 "                                       |
|   | <b>Test Data</b><br>No  |
|   | <b>Expected Result</b><br>The answer is visualized and accepted by the field.   |
| 5 | <b>Step</b><br>Choice value for poll lenght Days                                |
|   | <b>Test Data</b><br>7   |
|   | <b>Expected Result</b><br>The value is accepted                                 |
| 6 | <b>Step</b><br>Choice value for Hours   |
|   | <b>Test Data</b><br>23  |
|   | <b>Expected Result</b>  |


|   |   |
|---|---|
|   | The value is accepted   |
| 7 | <b>Step</b><br>Click on the button Create poll                              |
|   | <b>Test Data</b>  |
|   | <b>Expected Result</b><br>The poll creation as normal user is not possible. |

# SWTES1301-T1274 (1.0) - [TG3] [Svetoslav] Poll creation as Admin with question with 50 characters

## Details

|                |  |
|----------------|--|
| Key            | SWTES1301-T1274  |
| Name           | [TG3] [Svetoslav] Poll creation as Admin with question with 50 characters  |
| Objective      | As an Admin I want to be able to create a new poll   |
| Precondition   | <ol style="list-style-type: none"><li>1. The user has Admin permissions</li><li>2. The user is logged in the application</li></ol> |
| Folder         | TestGroup3/Svetoslav/Create poll   |
| Status         | Draft  |
| Priority       | High   |
| Component      | -  |
| Owner          | Svetoslav Angelov  |
| Estimated Time | -  |
| Labels         |  |
| Traceability   | Polling App - Software Requirement Specification   |
| Attachments    |  |
| Dates          | Created on 02/20/2022 10:59:37 by Svetoslav Angelov<br>Updated on 02/20/2022 11:06:15 by Svetoslav Angelov                         |

## Test Script

|   |   |
|---|---|
| 1 | <p><b>Step</b></p> <p>Navigate to the button New poll at the top right corner and click on it</p>  |
|---|---|



|   |   |
|---|---|
|   |   |
|   | <b>Test Data</b>  |
|   | <b>Expected Result</b><br>The creation poll form is visualized                  |
| 2 | <b>Step</b><br>Enter your question in the first field with 50 characters        |
|   | <b>Test Data</b><br>qwertyuiopqwertyuiopqwertyuiopqwertyuiopqwertyuiop          |
|   | <b>Expected Result</b><br>The question is visualized and accepted by the field. |
| 3 | <b>Step</b><br>Fill the field "Choice one"                                      |
|   | <b>Test Data</b><br>a   |
|   | <b>Expected Result</b><br>The answer is visualized and accepted by the field.   |
| 4 | <b>Step</b><br>Fill the field "Choice 2 "                                       |
|   | <b>Test Data</b><br>b   |
|   | <b>Expected Result</b><br>The answer is visualized and accepted by the field.   |
| 5 | <b>Step</b><br>Choice value for poll lenght Days                                |
|   | <b>Test Data</b><br>7   |
|   | <b>Expected Result</b><br>The value is accepted                                 |
| 6 | <b>Step</b><br>Choice value for Hours   |
|   | <b>Test Data</b><br>12  |


|   |   |
|---|---|
|   | <b>Expected Result</b><br>The value is accepted             |
| 7 | <b>Step</b><br>Click on the button Create poll              |
|   | <b>Test Data</b>  |
|   | <b>Expected Result</b><br>The poll is successfully created. |

# SWTES1301-T1275 (1.0) - [TG3] [Svetoslav] Poll creation as Admin with question with 140 characters

## Details

|                |  |
|----------------|--|
| Key            | SWTES1301-T1275  |
| Name           | [TG3] [Svetoslav] Poll creation as Admin with question with 140 characters   |
| Objective      | As an Admin I want to be able to create a new poll   |
| Precondition   | <ol style="list-style-type: none"><li>1. The user has Admin permissions</li><li>2. The user is logged in the application</li></ol> |
| Folder         | TestGroup3/Svetoslav/Create poll   |
| Status         | Draft  |
| Priority       | High   |
| Component      | -  |
| Owner          | Svetoslav Angelov  |
| Estimated Time | -  |
| Labels         |  |
| Traceability   | Polling App - Software Requirement Specification   |
| Attachments    |  |
| Dates          | Created on 02/20/2022 11:12:26 by Svetoslav Angelov<br>Updated on 02/20/2022 11:16:22 by Svetoslav Angelov                         |

## Test Script

|   |   |
|---|---|
| 1 | <p><b>Step</b></p> <p>Navigate to the button New poll at the top right corner and click on it</p>  |
|---|---|

[illegible]

|   |   |
|---|---|
|   | 15  |
|   | <b>Expected Result</b><br>The value is accepted             |
| 7 | <b>Step</b><br>Click on the button Create poll              |
|   | <b>Test Data</b>  |
|   | <b>Expected Result</b><br>The poll is successfully created. |

# SWTES1301-T1276 (1.0) - [TG3] [Svetoslav] Poll creation as Admin with question with 141 characters - Negative

## Details

|                |  |
|----------------|--|
| Key            | SWTES1301-T1276  |
| Name           | [TG3] [Svetoslav] Poll creation as Admin with question with 141 characters - Negative  |
| Objective      | As an Admin I want to be able to create a new poll   |
| Precondition   | <ol style="list-style-type: none"><li>1. The user has Admin permissions</li><li>2. The user is logged in the application</li></ol> |
| Folder         | TestGroup3/Svetoslav/Create poll   |
| Status         | Draft  |
| Priority       | High   |
| Component      | -  |
| Owner          | Svetoslav Angelov  |
| Estimated Time | -  |
| Labels         |  |
| Traceability   | Polling App - Software Requirement Specification   |
| Attachments    |  |
| Dates          | Created on 02/20/2022 11:16:55 by Svetoslav Angelov<br>Updated on 02/20/2022 11:21:29 by Svetoslav Angelov                         |

## Test Script

|   |  |
|---|--|
| 1 | <b>Step</b><br>Navigate to the button New poll at the top right corner and click on it |
|---|--|





|   |  |
|---|--|
|   | 15   |
|   | <b>Expected Result</b><br>The value is accepted                |
| 7 | <b>Step</b><br>Click on the button Create poll                 |
|   | <b>Test Data</b>   |
|   | <b>Expected Result</b><br>The poll creation is not successful. |




# SWTES1301-T1277 (1.0) - [TG3] [Svetoslav] Poll creation as Admin with 5 possible choices

## Details

|                |  |
|----------------|--|
| Key            | SWTES1301-T1277  |
| Name           | [TG3] [Svetoslav] Poll creation as Admin with 5 possible choices   |
| Objective      | As an Admin I want to be able to create a new poll   |
| Precondition   | <ol style="list-style-type: none"><li>1. The user has Admin permissions</li><li>2. The user is logged in the application</li></ol> |
| Folder         | TestGroup3/Svetoslav/Create poll   |
| Status         | Draft  |
| Priority       | High   |
| Component      | -  |
| Owner          | Svetoslav Angelov  |
| Estimated Time | -  |
| Labels         |  |
| Traceability   | Polling App - Software Requirement Specification   |
| Attachments    |  |
| Dates          | Created on 02/20/2022 11:24:08 by Svetoslav Angelov<br>Updated on 02/20/2022 11:29:14 by Svetoslav Angelov                         |

## Test Script

|   |   |
|---|---|
| 1 | <p><b>Step</b></p> <p>Navigate to the button New poll at the top right corner and click on it</p>  |
|---|---|

|   |   |
|---|---|
|   |   |
|   | <b>Test Data</b>  |
|   | <b>Expected Result</b><br>The creation poll form is visualized                  |
| 2 | <b>Step</b><br>Enter your question in the first field                           |
|   | <b>Test Data</b><br>What is your favourite color?                               |
|   | <b>Expected Result</b><br>The question is visualized and accepted by the field. |
| 3 | <b>Step</b><br>Fill the field "Choice one"                                      |
|   | <b>Test Data</b><br>blue  |
|   | <b>Expected Result</b><br>The answer is visualized and accepted by the field.   |
| 4 | <b>Step</b><br>Fill the field "Choice 2 "                                       |
|   | <b>Test Data</b><br>yellow  |
|   | <b>Expected Result</b><br>The answer is visualized and accepted by the field.   |
| 5 | <b>Step</b><br>Fill the field "Choice 3 "                                       |
|   | <b>Test Data</b><br>red   |
|   | <b>Expected Result</b><br>The answer is visualized and accepted by the field.   |
| 6 | <b>Step</b><br>Fill the field "Choice 4 "                                       |
|   | <b>Test Data</b><br>green   |


|    |   |
|----|---|
|    | <b>Expected Result</b><br>The answer is visualized and accepted by the field. |
| 7  | <b>Step</b><br>Fill the field "Choice 5 "                                     |
|    | <b>Test Data</b><br>white   |
|    | <b>Expected Result</b><br>The answer is visualized and accepted by the field. |
| 8  | <b>Step</b><br>Choice value for poll lenght Days                              |
|    | <b>Test Data</b><br>7   |
|    | <b>Expected Result</b><br>The value is accepted                               |
| 9  | <b>Step</b><br>Choice value for Hours   |
|    | <b>Test Data</b><br>12  |
|    | <b>Expected Result</b><br>The value is accepted                               |
| 10 | <b>Step</b><br>Click on the button Create poll                                |
|    | <b>Test Data</b>  |
|    | <b>Expected Result</b><br>The poll is successfully created.                   |

# SWTES1301-T1278 (1.0) - [TG3] [Svetoslav] Poll creation as Admin with 7 possible choices- Negative

## Details

|                |  |
|----------------|--|
| Key            | SWTES1301-T1278  |
| Name           | [TG3] [Svetoslav] Poll creation as Admin with 7 possible choices- Negative   |
| Objective      | As an Admin I want to be able to create a new poll   |
| Precondition   | <ol style="list-style-type: none"><li>1. The user has Admin permissions</li><li>2. The user is logged in the application</li></ol> |
| Folder         | TestGroup3/Svetoslav/Create poll   |
| Status         | Draft  |
| Priority       | High   |
| Component      | -  |
| Owner          | Svetoslav Angelov  |
| Estimated Time | -  |
| Labels         |  |
| Traceability   | Polling App - Software Requirement Specification   |
| Attachments    |  |
| Dates          | Created on 02/20/2022 11:30:31 by Svetoslav Angelov<br>Updated on 02/20/2022 11:36:23 by Svetoslav Angelov                         |

## Test Script

|   |   |
|---|---|
| 1 | <p><b>Step</b></p> <p>Navigate to the button New poll at the top right corner and click on it</p>  |
|---|---|

|   |   |
|---|---|
|   |   |
|   | <b>Test Data</b>  |
|   | <b>Expected Result</b><br>The creation poll form is visualized                  |
| 2 | <b>Step</b><br>Enter your question in the first field                           |
|   | <b>Test Data</b><br>What is your favourite color?                               |
|   | <b>Expected Result</b><br>The question is visualized and accepted by the field. |
| 3 | <b>Step</b><br>Fill the field "Choice one"                                      |
|   | <b>Test Data</b><br>blue  |
|   | <b>Expected Result</b><br>The answer is visualized and accepted by the field.   |
| 4 | <b>Step</b><br>Fill the field "Choice 2 "                                       |
|   | <b>Test Data</b><br>yellow  |
|   | <b>Expected Result</b><br>The answer is visualized and accepted by the field.   |
| 5 | <b>Step</b><br>Fill the field "Choice 3 "                                       |
|   | <b>Test Data</b><br>red   |
|   | <b>Expected Result</b><br>The answer is visualized and accepted by the field.   |
| 6 | <b>Step</b><br>Fill the field "Choice 4 "                                       |
|   | <b>Test Data</b><br>green   |

|    |   |
|----|---|
|    | <b>Expected Result</b><br>The answer is visualized and accepted by the field. |
| 7  | <b>Step</b><br>Fill the field "Choice 5 "                                     |
|    | <b>Test Data</b><br>white   |
|    | <b>Expected Result</b><br>The answer is visualized and accepted by the field. |
| 8  | <b>Step</b><br>Fill the field "Choice 6 "                                     |
|    | <b>Test Data</b><br>orange  |
|    | <b>Expected Result</b><br>The answer is visualized and accepted by the field. |
| 9  | <b>Step</b><br>Click on the button Add choice                                 |
|    | <b>Test Data</b>  |
|    | <b>Expected Result</b><br>The button should not be clickable.                 |
| 10 | <b>Step</b><br>Choice value for poll lenght Days                              |
|    | <b>Test Data</b><br>7   |
|    | <b>Expected Result</b><br>The value is accepted                               |
| 11 | <b>Step</b><br>Choice value for Hours   |
|    | <b>Test Data</b><br>12  |
|    | <b>Expected Result</b><br>The value is accepted                               |
| 12 | <b>Step</b>   |

|  |  |
|--|--|
|  | Click on the button Create poll  |
|  | <b>Test Data</b>   |
|  | <b>Expected Result</b><br>The poll creation with 7 choices is not possible |

# SWTES1301-T1279 (1.0) - [TG3] [Svetoslav] Poll creation as Admin with choices lenght less than 40 characters

## Details

|                |  |
|----------------|--|
| Key            | SWTES1301-T1279  |
| Name           | [TG3] [Svetoslav] Poll creation as Admin with choices lenght less than 40 characters   |
| Objective      | As an Admin I want to be able to create a new poll   |
| Precondition   | <ol style="list-style-type: none"><li>1. The user has Admin permissions</li><li>2. The user is logged in the application</li></ol> |
| Folder         | TestGroup3/Svetoslav/Create poll   |
| Status         | Draft  |
| Priority       | High   |
| Component      | -  |
| Owner          | Svetoslav Angelov  |
| Estimated Time | -  |
| Labels         |  |
| Traceability   | Polling App - Software Requirement Specification   |
| Attachments    |  |
| Dates          | Created on 02/20/2022 11:40:34 by Svetoslav Angelov<br>Updated on 02/20/2022 11:48:15 by Svetoslav Angelov                         |

## Test Script

|   |  |
|---|--|
| 1 | <b>Step</b><br>Navigate to the button New poll at the top right corner and click on it |
|---|--|





|   |   |
|---|---|
|   |   |
|   | <b>Test Data</b>  |
|   | <b>Expected Result</b><br>The creation poll form is visualized                  |
| 2 | <b>Step</b><br>Enter your question in the first field                           |
|   | <b>Test Data</b><br>What is your favourite car?                                 |
|   | <b>Expected Result</b><br>The question is visualized and accepted by the field. |
| 3 | <b>Step</b><br>Fill the field "Choice one" with less than 40 characters         |
|   | <b>Test Data</b><br>Audi  |
|   | <b>Expected Result</b><br>The answer is visualized and accepted by the field.   |
| 4 | <b>Step</b><br>Fill the field "Choice 2" with less than 40 characters           |
|   | <b>Test Data</b><br>Mazda   |
|   | <b>Expected Result</b><br>The answer is visualized and accepted by the field.   |
| 5 | <b>Step</b><br>Fill the field "Choice 3" with less than 40 characters           |
|   | <b>Test Data</b><br>Mercedes  |
|   | <b>Expected Result</b><br>The answer is visualized and accepted by the field.   |
| 6 | <b>Step</b><br>Fill the field "Choice 4" with less than 40 characters           |
|   | <b>Test Data</b><br>BMW   |


|   |   |
|---|---|
|   | <b>Expected Result</b><br>The answer is visualized and accepted by the field. |
| 7 | <b>Step</b><br>Choice value for Days  |
|   | <b>Test Data</b><br>7   |
|   | <b>Expected Result</b><br>The value is accepted                               |
| 8 | <b>Step</b><br>Choice value for Hours   |
|   | <b>Test Data</b><br>12  |
|   | <b>Expected Result</b><br>The value is accepted                               |
| 9 | <b>Step</b><br>Click on the button Create poll                                |
|   | <b>Test Data</b>  |
|   | <b>Expected Result</b><br>The poll is successfully created.                   |

# SWTES1301-T1280 (1.0) - [TG3] [Svetoslav] Poll creation as Admin with choices lenght 40 characters

## Details

|                |  |
|----------------|--|
| Key            | SWTES1301-T1280  |
| Name           | [TG3] [Svetoslav] Poll creation as Admin with choices lenght 40 characters   |
| Objective      | As an Admin I want to be able to create a new poll   |
| Precondition   | <ol style="list-style-type: none"><li>1. The user has Admin permissions</li><li>2. The user is logged in the application</li></ol> |
| Folder         | TestGroup3/Svetoslav/Create poll   |
| Status         | Draft  |
| Priority       | High   |
| Component      | -  |
| Owner          | Svetoslav Angelov  |
| Estimated Time | -  |
| Labels         |  |
| Traceability   | Polling App - Software Requirement Specification   |
| Attachments    |  |
| Dates          | Created on 02/20/2022 11:49:48 by Svetoslav Angelov<br>Updated on 02/20/2022 11:53:02 by Svetoslav Angelov                         |

## Test Script

|   |   |
|---|---|
| 1 | <p><b>Step</b></p> <p>Navigate to the button New poll at the top right corner and click on it</p>  |
|---|---|

|   |   |
|---|---|
|   |   |
|   | <b>Test Data</b>  |
|   | <b>Expected Result</b><br>The creation poll form is visualized                  |
| 2 | <b>Step</b><br>Enter your question in the first field                           |
|   | <b>Test Data</b><br>What is your favourite car?                                 |
|   | <b>Expected Result</b><br>The question is visualized and accepted by the field. |
| 3 | <b>Step</b><br>Fill the field "Choice one" with 40 characters                   |
|   | <b>Test Data</b><br>AudiAudiAudiAudiAudiAudiAudiAudiAudiAudi                    |
|   | <b>Expected Result</b><br>The answer is visualized and accepted by the field.   |
| 4 | <b>Step</b><br>Fill the field "Choice 2" with 40 characters                     |
|   | <b>Test Data</b><br>MazdaMazdaMazdaMazdaMazdaMazdaMazdaMazda                    |
|   | <b>Expected Result</b><br>The answer is visualized and accepted by the field.   |
| 5 | <b>Step</b><br>Choice value for Days  |
|   | <b>Test Data</b><br>7   |
|   | <b>Expected Result</b><br>The value is accepted                                 |
| 6 | <b>Step</b><br>Choice value for Hours   |
|   | <b>Test Data</b><br>12  |

|   |   |
|---|---|
|   | <b>Expected Result</b><br>The value is accepted             |
| 7 | <b>Step</b><br>Click on the button Create poll              |
|   | <b>Test Data</b>  |
|   | <b>Expected Result</b><br>The poll is successfully created. |

# SWTES1301-T1281 (1.0) - [TG3] [Svetoslav] Poll creation as Admin with choices lenght 41 characters - Negative

## Details

|                |  |
|----------------|--|
| Key            | SWTES1301-T1281  |
| Name           | [TG3] [Svetoslav] Poll creation as Admin with choices lenght 41 characters - Negative  |
| Objective      | As an Admin I want to be able to create a new poll   |
| Precondition   | <ol style="list-style-type: none"><li>1. The user has Admin permissions</li><li>2. The user is logged in the application</li></ol> |
| Folder         | TestGroup3/Svetoslav/Create poll   |
| Status         | Draft  |
| Priority       | High   |
| Component      | -  |
| Owner          | Svetoslav Angelov  |
| Estimated Time | -  |
| Labels         |  |
| Traceability   | Polling App - Software Requirement Specification   |
| Attachments    |  |
| Dates          | Created on 02/20/2022 11:54:09 by Svetoslav Angelov<br>Updated on 02/20/2022 11:58:05 by Svetoslav Angelov                         |

## Test Script

|   |  |
|---|--|
| 1 | <b>Step</b><br>Navigate to the button New poll at the top right corner and click on it |
|---|--|



|   |   |
|---|---|
|   |   |
|   | <b>Test Data</b>  |
|   | <b>Expected Result</b><br>The creation poll form is visualized  |
| 2 | <b>Step</b><br>Enter your question in the first field   |
|   | <b>Test Data</b><br>What is your favourite car?   |
|   | <b>Expected Result</b><br>The question is visualized and accepted by the field.                               |
| 3 | <b>Step</b><br>Fill the field "Choice one" with 41 characters   |
|   | <b>Test Data</b><br>AudiAudiAudiAudiAudiAudiAudiAudiAudiAudiA   |
|   | <b>Expected Result</b><br>The answer is visualized but not accepted by the field- error message should appear |
| 4 | <b>Step</b><br>Fill the field "Choice 2" with 41 characters   |
|   | <b>Test Data</b><br>MazdaMazdaMazdaMazdaMazdaMazdaMazdaMazdaM   |
|   | <b>Expected Result</b><br>The answer is visualized but not accepted by the field- error message should appear |
| 5 | <b>Step</b><br>Choice value for Days  |
|   | <b>Test Data</b><br>7   |
|   | <b>Expected Result</b><br>The value is accepted   |
| 6 | <b>Step</b><br>Choice value for Hours   |
|   | <b>Test Data</b><br>12  |

|   |   |
|---|---|
|   | <b>Expected Result</b><br>The value is accepted               |
| 7 | <b>Step</b><br>Click on the button Create poll                |
|   | <b>Test Data</b>  |
|   | <b>Expected Result</b><br>The poll creation is not successful |




# SWTES1301-T1283 (1.0) - [TG3] [Svetoslav] Poll creation as Admin with poll lenght 6 days and 6 hours

## Details

|                |  |
|----------------|--|
| Key            | SWTES1301-T1283  |
| Name           | [TG3] [Svetoslav] Poll creation as Admin with poll lenght 6 days and 6 hours   |
| Objective      | As an Admin I want to be able to create a new poll   |
| Precondition   | <ol style="list-style-type: none"><li>1. The user has Admin permissions</li><li>2. The user is logged in the application</li></ol> |
| Folder         | TestGroup3/Svetoslav/Create poll   |
| Status         | Draft  |
| Priority       | High   |
| Component      | -  |
| Owner          | Svetoslav Angelov  |
| Estimated Time | -  |
| Labels         |  |
| Traceability   | Polling App - Software Requirement Specification   |
| Attachments    |  |
| Dates          | Created on 02/20/2022 12:07:22 by Svetoslav Angelov<br>Updated on 02/20/2022 12:14:23 by Svetoslav Angelov                         |

## Test Script

|   |   |
|---|---|
| 1 | <p><b>Step</b></p> <p>Navigate to the button New poll at the top right corner and click on it</p>  |
|---|---|

|   |   |
|---|---|
|   |   |
|   | <b>Test Data</b>  |
|   | <b>Expected Result</b><br>The creation poll form is visualized                  |
| 2 | <b>Step</b><br>Enter your question in the first field.                          |
|   | <b>Test Data</b><br>Are you happy?  |
|   | <b>Expected Result</b><br>The question is visualized and accepted by the field. |
| 3 | <b>Step</b><br>Fill the field "Choice one"                                      |
|   | <b>Test Data</b><br>Yes   |
|   | <b>Expected Result</b><br>The answer is visualized and accepted by the field.   |
| 4 | <b>Step</b><br>Fill the field "Choice 2 "                                       |
|   | <b>Test Data</b><br>No  |
|   | <b>Expected Result</b><br>The answer is visualized and accepted by the field.   |
| 5 | <b>Step</b><br>Click on the button Add choice and fill the field Choice 3       |
|   | <b>Test Data</b><br>I am not sure   |
|   | <b>Expected Result</b><br>The answer is visualized and accepted by the field.   |
| 6 | <b>Step</b><br>Choice value for poll lenght Days                                |
|   | <b>Test Data</b><br>6   |

|   |   |
|---|---|
|   | <b>Expected Result</b><br>The value is accepted             |
| 7 | <b>Step</b><br>Choice value for Hours                       |
|   | <b>Test Data</b><br>6                                       |
|   | <b>Expected Result</b><br>The value is accepted             |
| 8 | <b>Step</b><br>Click on the button Create poll              |
|   | <b>Test Data</b>  |
|   | <b>Expected Result</b><br>The poll is successfully created. |

# SWTES1301-T1285 (1.0) - [TG3] [Svetoslav] Poll creation as Admin with leaving all the mandatory fields blank- Negative

## Details

|                |  |
|----------------|--|
| Key            | SWTES1301-T1285  |
| Name           | [TG3] [Svetoslav] Poll creation as Admin with leaving all the mandatory fields blank- Negative                                     |
| Objective      | As an Admin I want to be able to create a new poll   |
| Precondition   | <ol style="list-style-type: none"><li>1. The user has Admin permissions</li><li>2. The user is logged in the application</li></ol> |
| Folder         | TestGroup3/Svetoslav/Create poll   |
| Status         | Draft  |
| Priority       | High   |
| Component      | -  |
| Owner          | Svetoslav Angelov  |
| Estimated Time | -  |
| Labels         |  |
| Traceability   | Polling App - Software Requirement Specification   |
| Attachments    |  |
| Dates          | Created on 02/20/2022 12:19:53 by Svetoslav Angelov<br>Updated on 02/20/2022 12:25:32 by Svetoslav Angelov                         |

## Test Script

|   |  |
|---|--|
| 1 | <b>Step</b><br>Navigate to the button New poll at the top right corner and click on it |
|---|--|



|   |  |
|---|--|
|   |  |
|   | <b>Test Data</b>   |
|   | <b>Expected Result</b><br>The creation poll form is visualized |
| 2 | <b>Step</b><br>Leave the field blank                           |
|   | <b>Test Data</b>   |
|   | <b>Expected Result</b><br>Error message should appear          |
| 3 | <b>Step</b><br>Leave the field "Choice one" blank              |
|   | <b>Test Data</b>   |
|   | <b>Expected Result</b><br>Error message should appear          |
| 4 | <b>Step</b><br>Leave the field "Choice 2 " blank               |
|   | <b>Test Data</b>   |
|   | <b>Expected Result</b><br>Error message should appear          |
| 5 | <b>Step</b><br>Choice value for poll lenght Days               |
|   | <b>Test Data</b><br>1  |
|   | <b>Expected Result</b><br>The value is accepted                |
| 6 | <b>Step</b><br>Choice value for Hours                          |
|   | <b>Test Data</b><br>0  |
|   | <b>Expected Result</b><br>The value is accepted                |

|   |   |
|---|---|
| 7 | <b>Step</b><br>Click on the button Create poll              |
|   | <b>Test Data</b>  |
|   | <b>Expected Result</b><br>The poll creation is not possible |

# SWTES1301-T1427 (1.0) - [TG3] [Svetoslav] Vote on an open poll as Admin

## Details

|                |  |
|----------------|--|
| Key            | SWTES1301-T1427  |
| Name           | [TG3] [Svetoslav] Vote on an open poll as Admin  |
| Objective      | The purpose of the test case is to check if the user can vote on an open poll as Admin                                   |
| Precondition   | <ol style="list-style-type: none"><li>1. The application is loaded</li><li>2. There is an open poll for voting</li></ol> |
| Folder         | TestGroup3/Svetoslav/Vote & Review Results   |
| Status         | Draft  |
| Priority       | High   |
| Component      | -  |
| Owner          | Svetoslav Angelov  |
| Estimated Time | -  |
| Labels         |  |
| Traceability   | Polling App - Software Requirement Specification   |
| Attachments    |  |
| Dates          | Created on 02/21/2022 17:02:35 by Svetoslav Angelov<br>Updated on 02/21/2022 17:03:52 by Svetoslav Angelov               |

## Test Script

|   |  |
|---|--|
| 1 | <b>Step</b><br>Navigate to the polling application:<br><a href="http://poll-app5-20220113.softacad.bg/polls">http://poll-app5-20220113.softacad.bg/polls</a> |
|   | <b>Test Data</b>   |
|   | <b>Expected Result</b><br>The application page is loaded   |

|   |   |
|---|---|
| 2 | <b>Step</b><br>Go to the Login button at the top right part of the screen and click on it |
|   | <b>Test Data</b>  |
|   | <b>Expected Result</b><br>The login page is loaded properly                               |
| 3 | <b>Step</b><br>Enter your credentials and click on Login                                  |
|   | <b>Test Data</b><br>user- tg3admin<br>pass- 123456  |
|   | <b>Expected Result</b><br>The list of the polls is visualized.                            |
| 4 | <b>Step</b><br>Choose an answer and click on the button Vote                              |
|   | <b>Test Data</b>  |
|   | <b>Expected Result</b><br>The vote is accepted and the user can see the results.          |



# SWTES1301-T1428 (1.0) - [TG3] [Svetoslav] Vote on an open poll as normal user

## Details

|                |  |
|----------------|--|
| Key            | SWTES1301-T1428  |
| Name           | [TG3] [Svetoslav] Vote on an open poll as normal user  |
| Objective      | The purpose of the test case is to check if the user can vote on an open poll as normal user                             |
| Precondition   | <ol style="list-style-type: none"><li>1. The application is loaded</li><li>2. There is an open poll for voting</li></ol> |
| Folder         | TestGroup3/Svetoslav/Vote & Review Results   |
| Status         | Draft  |
| Priority       | High   |
| Component      | -  |
| Owner          | Svetoslav Angelov  |
| Estimated Time | -  |
| Labels         |  |
| Traceability   | Polling App - Software Requirement Specification   |
| Attachments    |  |
| Dates          | Created on 02/21/2022 17:12:30 by Svetoslav Angelov<br>Updated on 02/21/2022 17:14:46 by Svetoslav Angelov               |

## Test Script

|   |  |
|---|--|
| 1 | <b>Step</b><br>Navigate to the polling application:<br><a href="http://poll-app5-20220113.softacad.bg/polls">http://poll-app5-20220113.softacad.bg/polls</a> |
|   | <b>Test Data</b>   |
|   | <b>Expected Result</b><br>The application page is loaded   |

|   |   |
|---|---|
| 2 | <b>Step</b><br>Go to the Login button at the top right part of the screen and click on it |
|   | <b>Test Data</b>  |
|   | <b>Expected Result</b><br>The login page is loaded properly                               |
| 3 | <b>Step</b><br>Enter your credentials and click on Login                                  |
|   | <b>Test Data</b><br>user-normalUser1<br>pass- 123456                                      |
|   | <b>Expected Result</b><br>The list of the polls is visualized.                            |
| 4 | <b>Step</b><br>Choose an answer and click on the button Vote                              |
|   | <b>Test Data</b>  |
|   | <b>Expected Result</b><br>The vote is accepted and the user can see the results.          |

