

TEXT SUMMARIZER WEB APPLICATION

1. INSTRUCTIONS TO BE FOLLOWED WHILE BEFORE EXECUTING THE CODE

1.1 Install the **following** libraries using the python console:

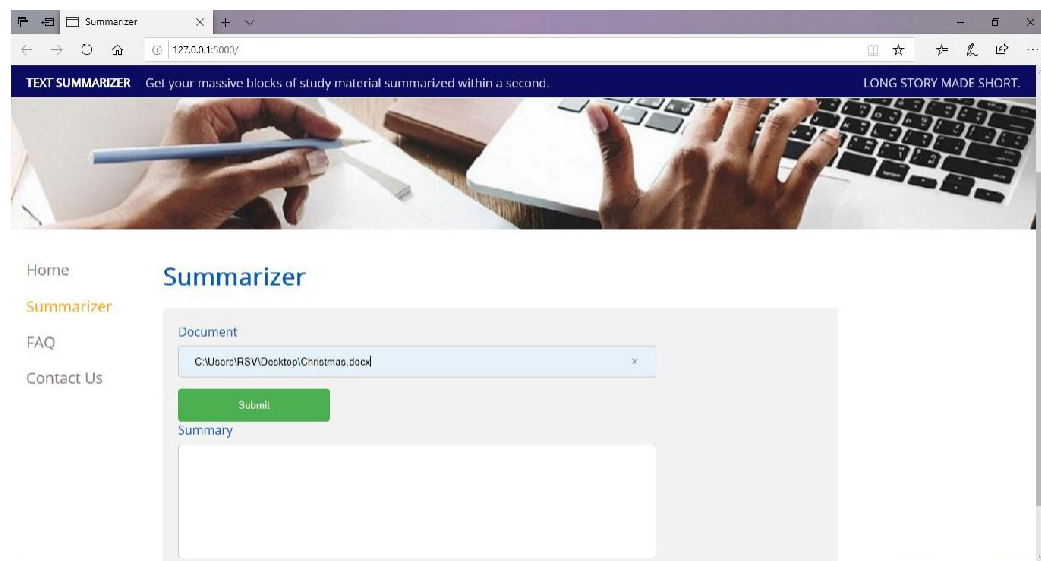
1. Flask
2. Docx
3. Nltk.corpus
4. Nltk.cluster.util
5. Numpy
6. Network
7. Os

Pycharm or any other IDE can be used for executing the following code.
Copy all the CD contents to the working directory.

1.2 Install the libraries in working directory

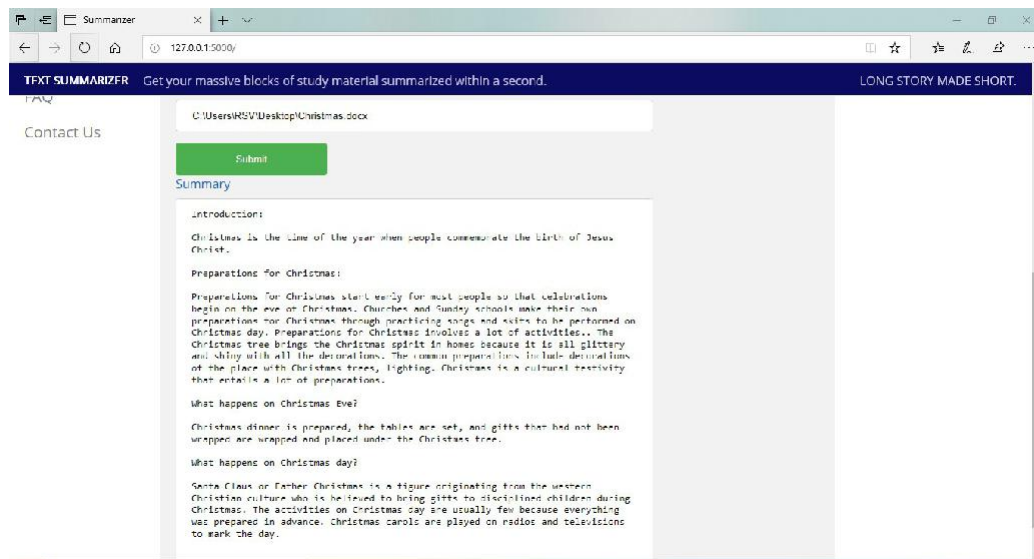
2. INSTRUCTION WHILE RUNNING THE PROGRAM

- 2.1 Run the code in python console
- 2.2 Open the local host in browser
- 2.3 Type <http://127.0.0.1:5000/> in browser tab
- 2.4 Enter the full path of the valid word document file

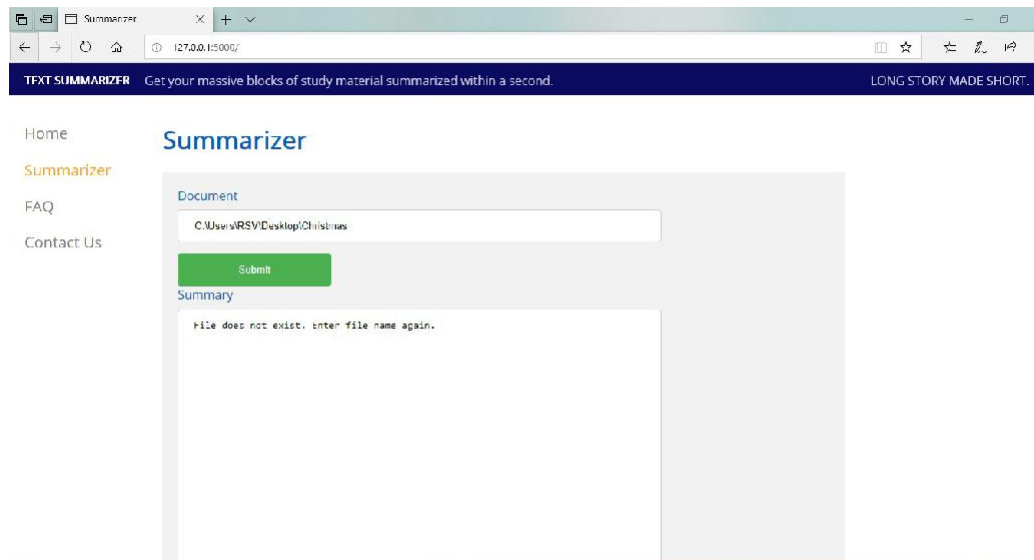


2.5 Click on submit button

2.6 The summary is displayed if the file exists



2.7 If the file does not exist error is displayed



The above method can be used to summarize any word document