

HR ANALYTICS DASHBOARD

Department

Human Resources

Research &
Development

Sales

Count of Employee

1470

Attrition

237

Attrition Rate

16.1%

Avg Age

37

Avg Salary

6.5K

Avg Years

7.0

Attrition by Gender

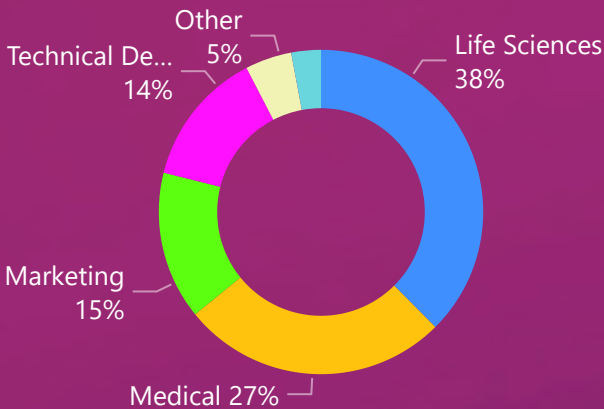
Male

150

Female

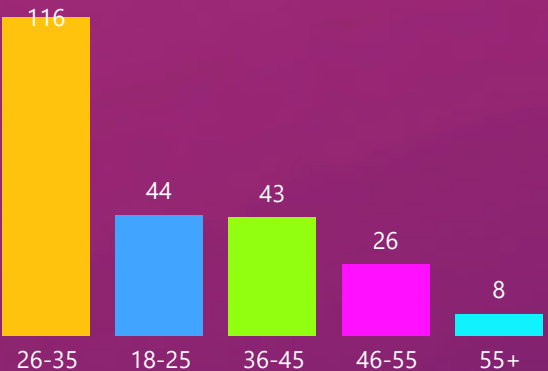
87

Attrition by Education



Attrition by Age

Sum of Attrition Count by Age Group




Job Satisfaction

JobRole	1	2	3	4	Total
Healthcare Representative	2	2	1	4	9
Human Resources	5	2	3	2	12
Laboratory Technician	20	8	21	13	62
Manager	1	2	1	1	5
Manufacturing Director	2	2	4	2	10
Research Director	0	1	1	0	2
Research Scientist	13	10	15	9	47
Sales Executive	16	9	18	14	57
Sales Representative	7	10	9	7	33
Total	66	46	73	52	237

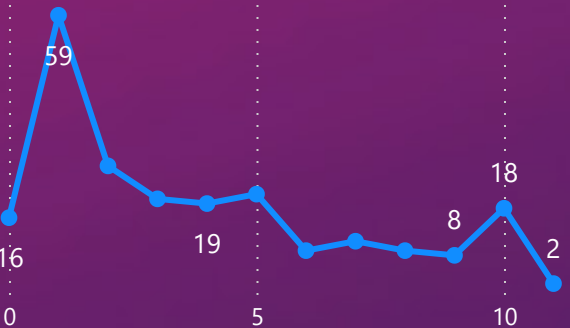
Attrition by Salary Slab

Sum of Attrition Count by Salary Slab



Attrition by Years At Company

Sum of Attrition Count by Years At Company



Attrition by Job Role

Sum of Attrition Count by Job Role

