

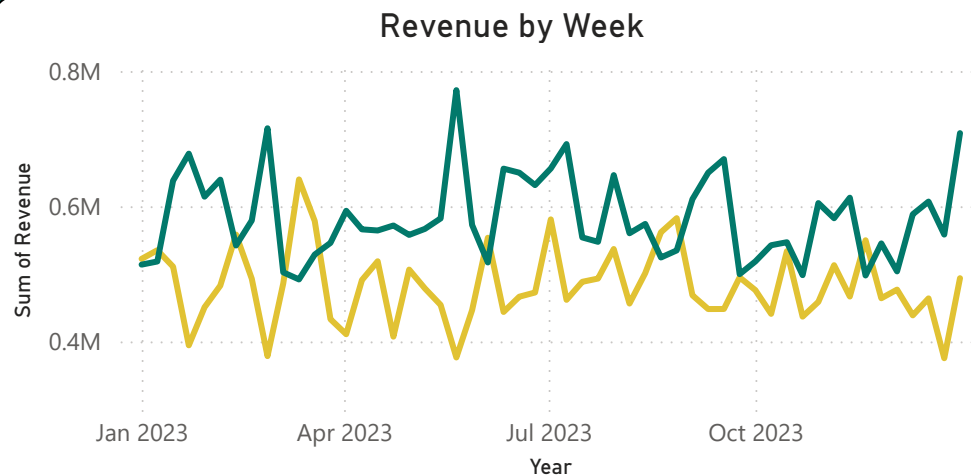
# Customer Transaction Report

Revenue  
57M

Total Interest  
8M

Amount  
588M

CSS  
3.19



Q1

Q2

Q3

Q4

Week\_Start\_Date

All

M  
31M

F  
26M

Chip

Online

Swipe

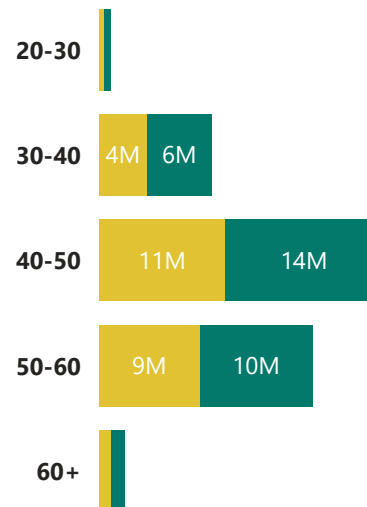
Blue

Gold

Platinum

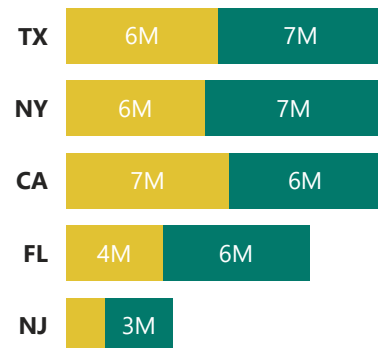
Silver

## Revenue by Age Group

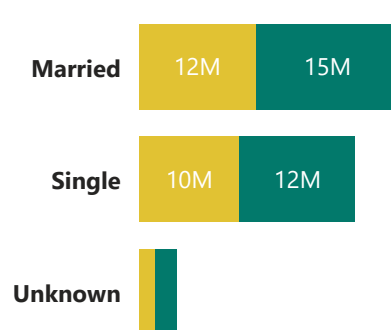


customer_job	Sum of Revenue	Sum of interest_earned	Sum of income
Blue-collar	7040606	967751	73516911
Businessman	17697472	2584604	190350431
Govt	8335534	1182231	90834727
Retirees	4617448	641692	49619308
Selfemployeed	8542826	1141510	77659931
White-collar	10283124	1464691	105618475
Total	56517011	7982480	587599783

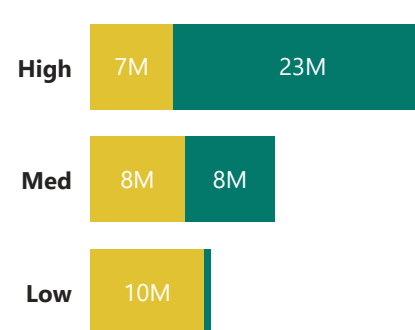
## Top 5 State by Revenue



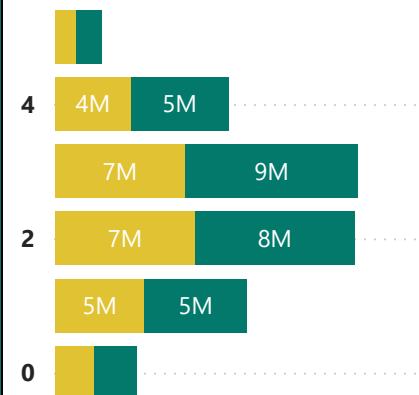
## Revenue by Marital Status



## Revenue by Income Group



## Revenue by Dependent



## Revenue by Education Level

