

Super Store Sales Dashboard

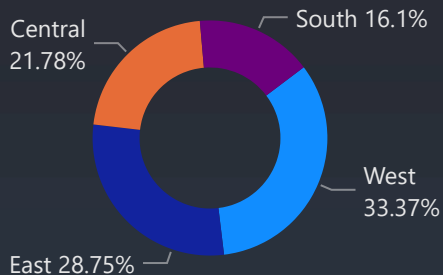
Central

East

South

West

Sales by Region



Orders

22K

Profit

175K

Sales

1.6M

Avg Delivery Day

4

Monthly Sales by YoY

Year ● 2019 ● 2020

0.2M

0.0M

January February March April May June July August September October November December

Sales by Ship Mode

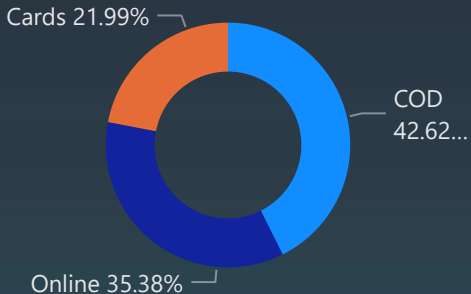
Standard ... 0.33M

Second Cl... 0.11M

First Class 0.08M

Same Day 0.03M

Sales by Payment Mode



Monthly Profit by YoY

Year ● 2019 ● 2020

20K

0K

January February March April May June July August September October November December

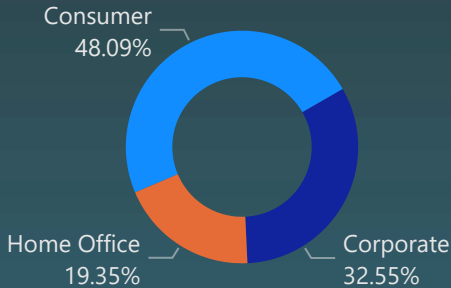
Sales by Category

Office Su... 0.64M

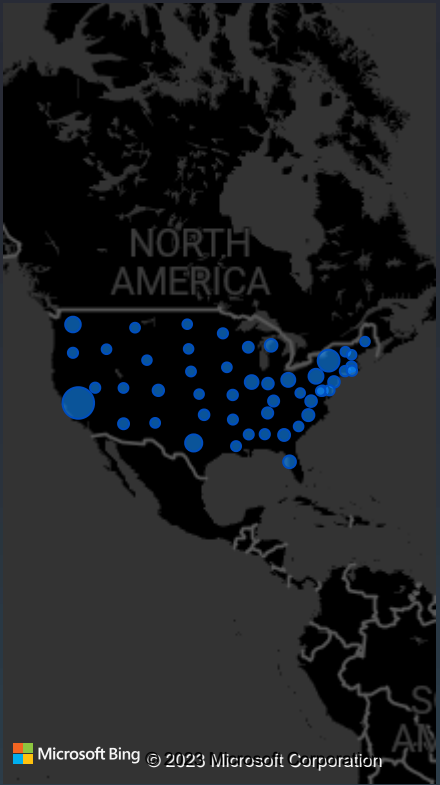
Technology 0.47M

Furniture 0.45M

Sales by Customer Segment



Sales and Profit by State



Sales by Sub Category

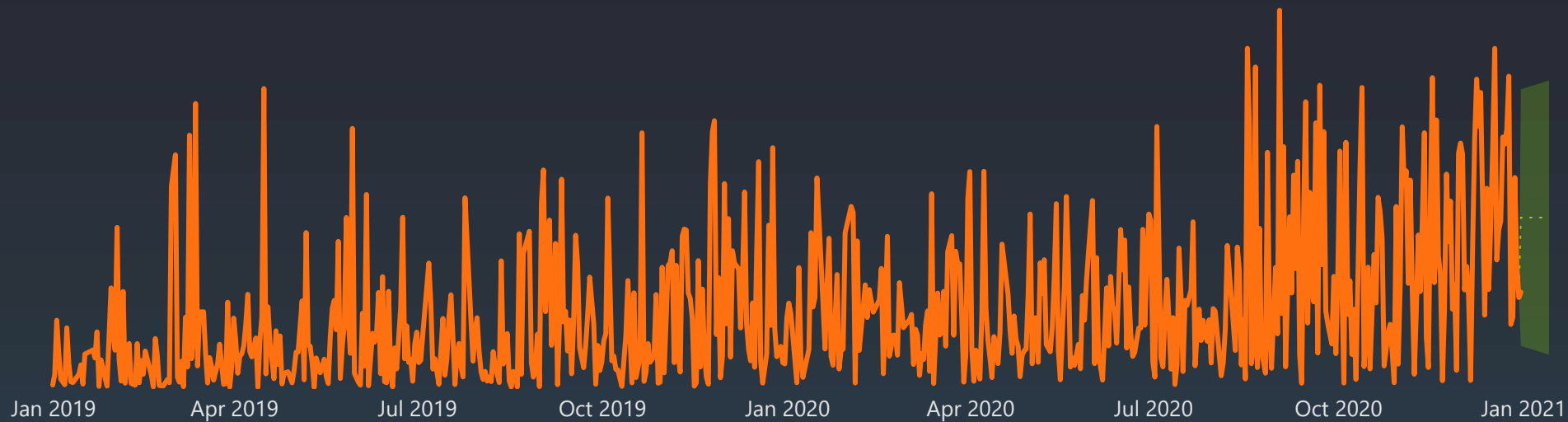
Phones 0.20M

Chairs 0.18M

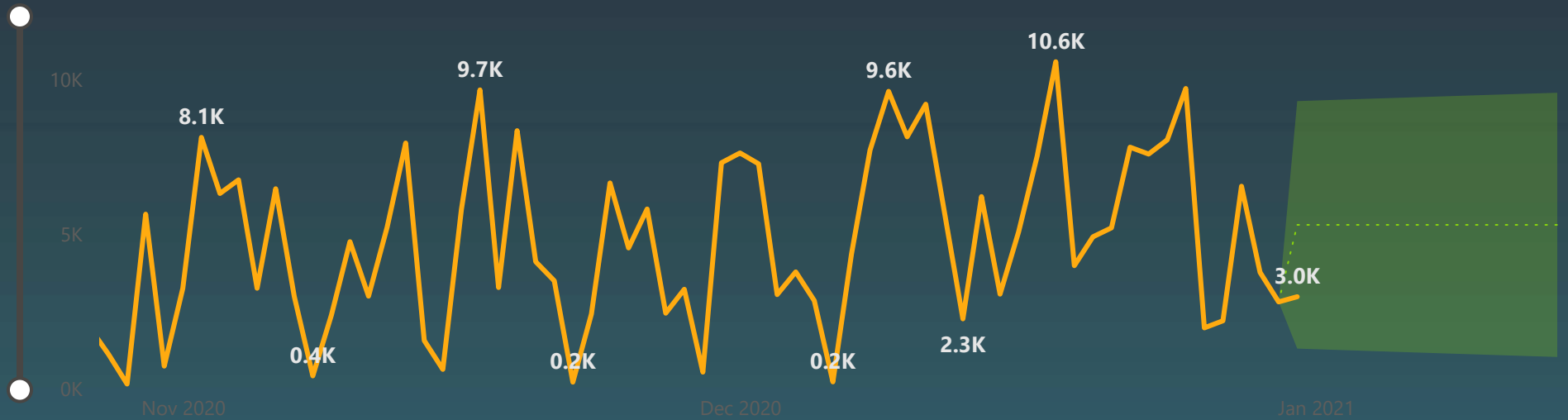
Binders 0.17M

SuperStore Sales Forecast - 15 Days Forecast

Sales Forecast 15 Days



Sales Forecast 15 Days



Sales by States

