



Tata open price

3.28M

Tata close price

3.28M

Tata High price

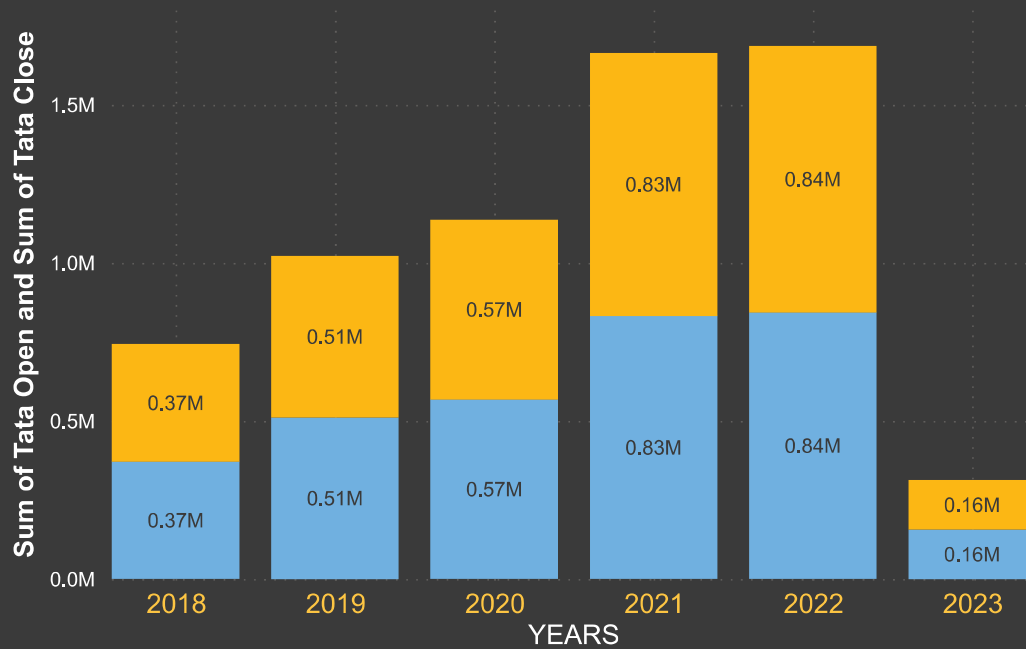
3.32M

Tata Low price

3.25M

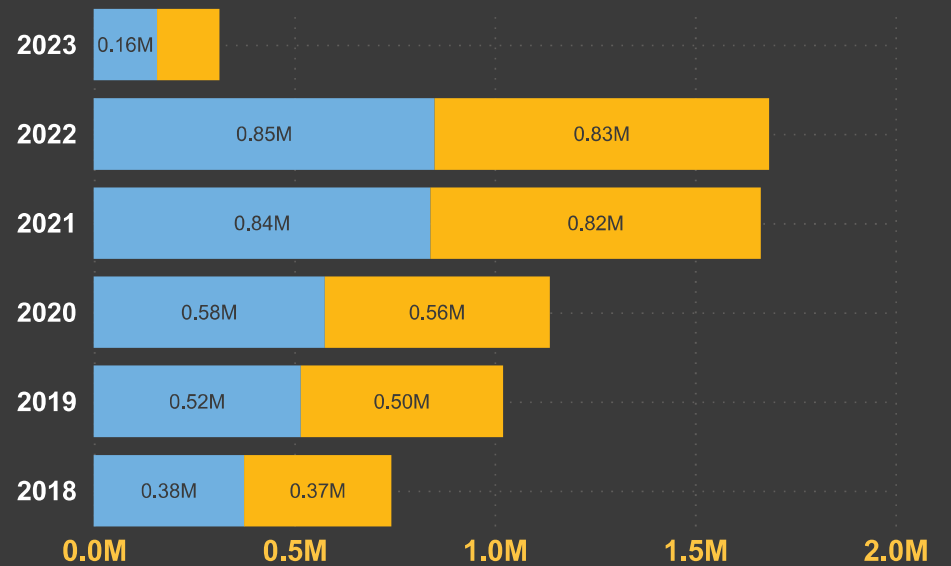
Tata Consultancy Market Summary

Sum of Tata Open Sum of Tata Close

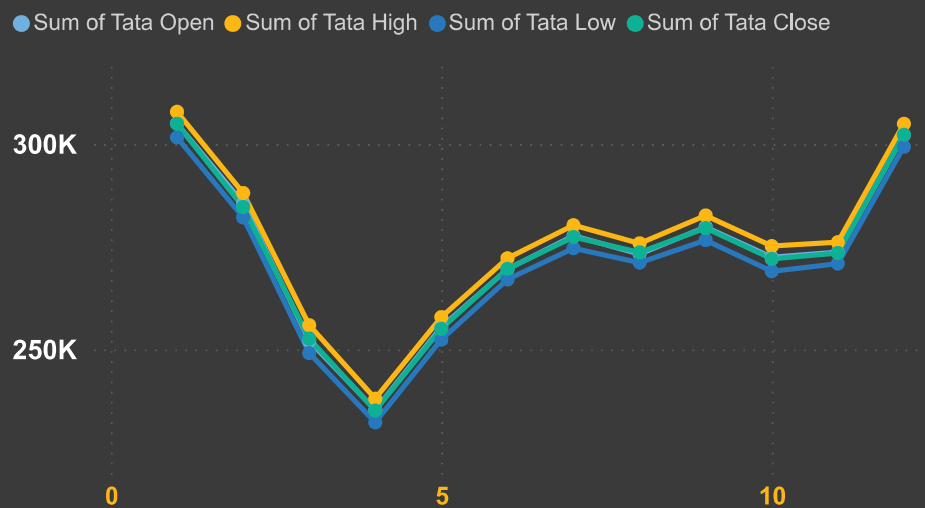


Tata Consultancy Market Summary

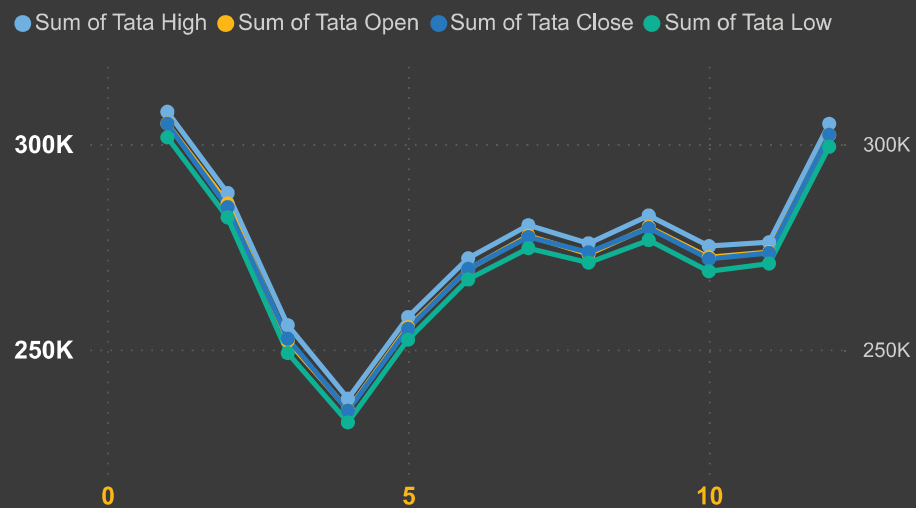
Sum of Tata High Sum of Tata Low



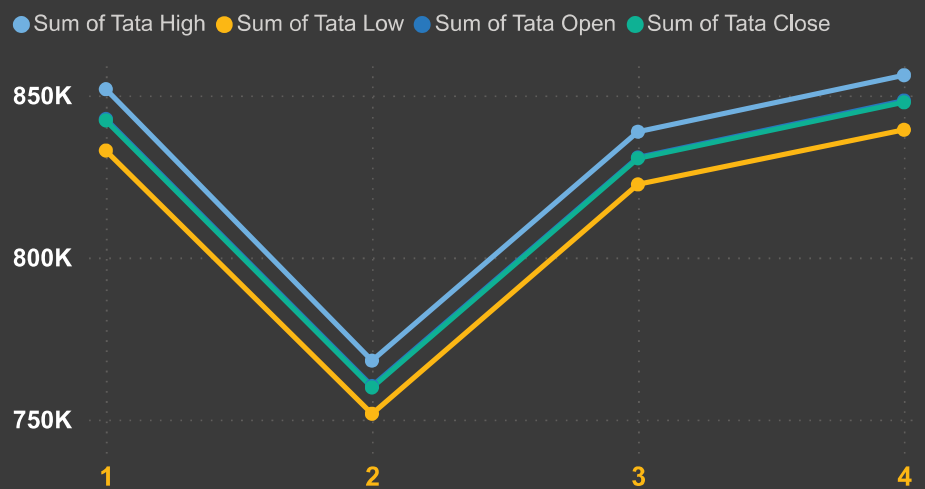
TCS Stock Day wise



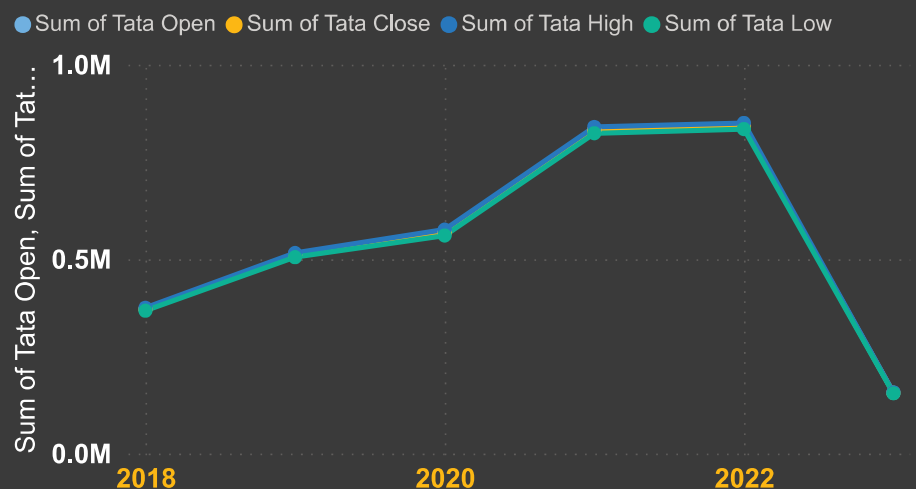
TCS Stock by month



TCS Stock by Quarter



TCS Stock by Years



Year Quarter Month Day Sum of Tata Open Sum of Tata High Sum of Tata Low Sum of Tata Close

2018	Qtr 1	March	9	1,502.50	1,531.60	1,488.60	1,517.05
2018	Qtr 1	March	12	1,521.50	1,541.95	1,517.75	1,526.07
2018	Qtr 1	March	13	1,462.45	1,469.85	1,436.00	1,443.40
2018	Qtr 1	March	14	1,446.47	1,461.53	1,437.53	1,443.45
2018	Qtr 1	March	15	1,447.50	1,451.28	1,427.80	1,434.85
2018	Qtr 1	March	16	1,434.40	1,436.00	1,402.50	1,412.85
2018	Qtr 1	March	19	1,414.50	1,424.00	1,410.00	1,415.50
2018	Qtr 1	March	20	1,410.00	1,436.60	1,409.50	1,432.43
2018	Qtr 1	March	21	1,436.25	1,442.15	1,425.00	1,428.38
2018	Qtr 1	March	22	1,429.97	1,437.97	1,411.28	1,415.68
2018	Qtr 1	March	23	1,401.00	1,417.05	1,399.03	1,409.07
2018	Qtr 1	March	26	1,409.50	1,413.70	1,390.78	1,408.50
2018	Qtr 1	March	27	1,412.50	1,431.50	1,411.53	1,423.85
2018	Qtr 1	March	28	1,417.95	1,437.50	1,412.50	1,424.57
2018	Qtr 2	April	2	1,420.00	1,457.00	1,420.00	1,454.82
2018	Qtr 2	April	3	1,446.05	1,464.95	1,446.05	1,455.63
2018	Qtr 2	April	4	1,464.72	1,467.00	1,446.00	1,455.45
2018	Qtr 2	April	5	1,463.28	1,481.88	1,460.18	1,478.97
2018	Qtr 2	April	6	1,477.00	1,480.00	1,463.28	1,475.15
2018	Qtr 2	April	9	1,469.85	1,481.75	1,457.50	1,461.95
2018	Qtr 2	April	10	1,462.85	1,478.63	1,462.85	1,468.80
2018	Qtr 2	April	11	1,475.30	1,512.50	1,472.80	1,507.07
2018	Qtr 2	April	12	1,505.00	1,575.00	1,503.97	1,569.63
2018	Qtr 2	April	13	1,575.00	1,620.40	1,566.05	1,576.65
Total				32,82,408.75	33,15,146.94	32,46,703.48	32,80,687.32