

HR DATA ANALYSIS

Total Employee's
1470

Attrition Count
237

Attrition Rate
0.16

Active Employee's
1233

Average of Age
37

Female

Male

Divorced

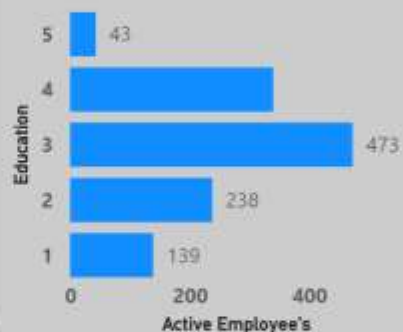
Married

Single

Active Employee's and Attrition Count by Department



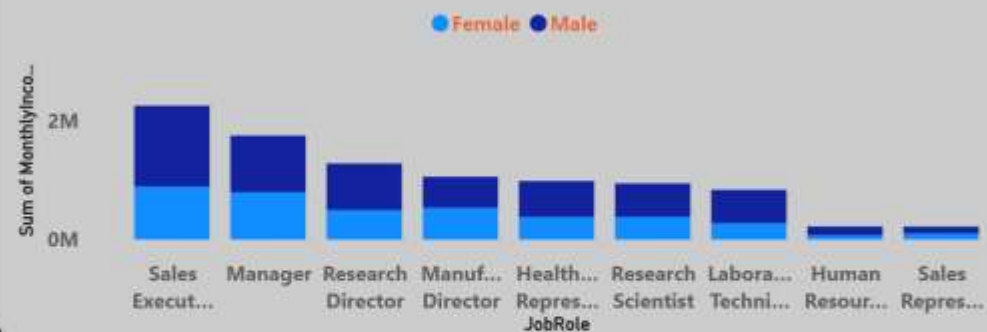
Active Employee's by Education



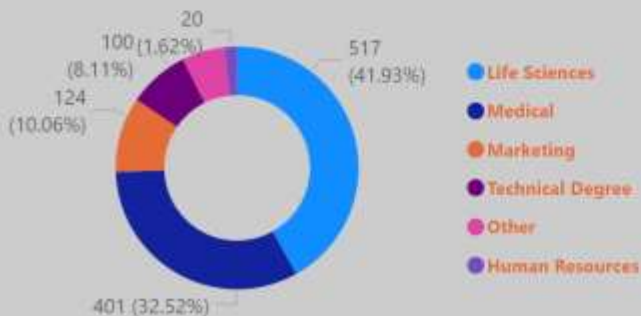
PerformanceRating by Department



Sum of MonthlyIncome by JobRole and Gender



Active Employee's by EducationField



JobRole	1	2	3	4	Total
Healthcare Representative	24	17	42	39	122
Human Resources	5	14	10	11	40
Laboratory Technician	36	40	54	67	197
Manager	20	19	26	32	97
Manufacturing Director	24	30	45	36	135
Research Director	15	15	26	22	78
Research Scientist	41	43	75	86	245
Sales Executive	53	45	73	98	269
Sales Representative	5	11	18	16	50
Total	223	234	369	407	1233

Active Employee's by Age and Gender

