


Credit Card Transaction Report



week_start_date

All

57M

Sum of Revenue

46M


Sum of total_trans_amt

8M

Sum of interest_earned

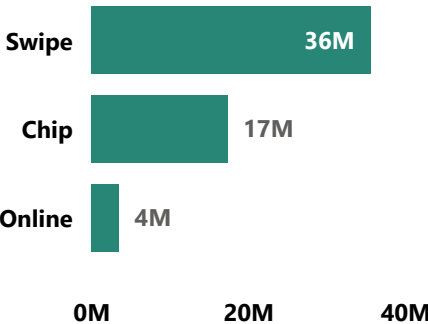
667K

Sum of total_trans_ct

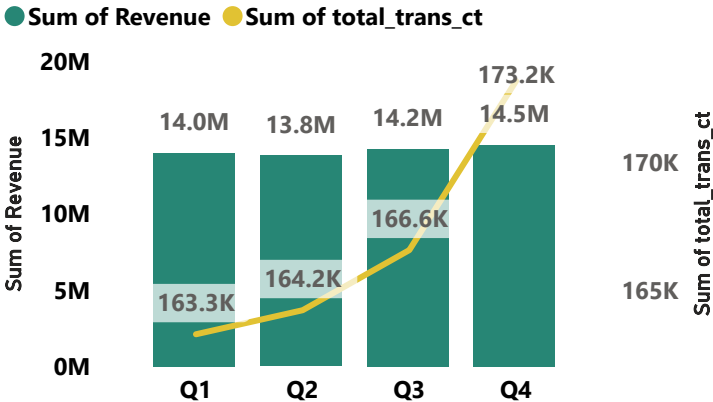


card_category	Sum of Revenue	Sum of total_trans_amt	Sum of interest_earned
Blue	47188612	37840749	6614173
Silver	5659109	4647596	821923
Gold	2533682	2091362	384755
Platinum	1135608	953314	161629
Total	56517011	45533021	7982480

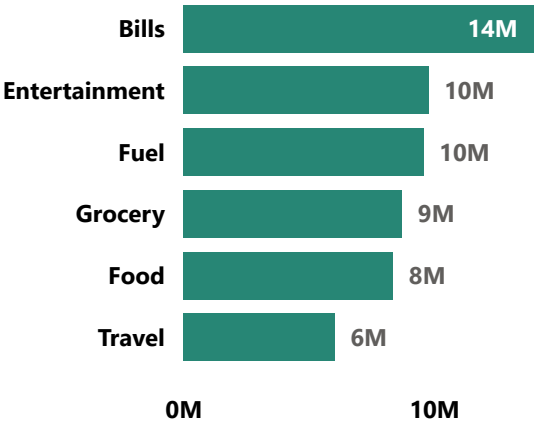
Sum of Revenue by use_chip



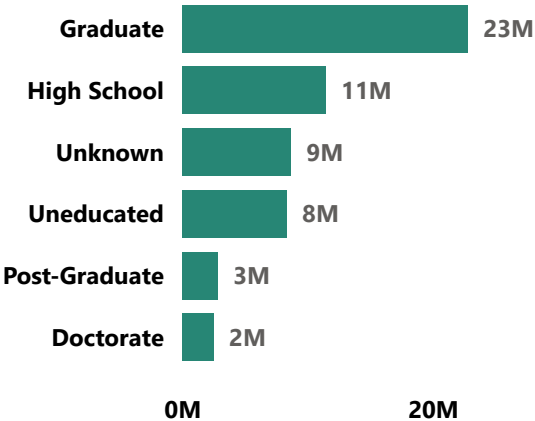
Sum of Revenue and Sum of total_trans_ct by qtr



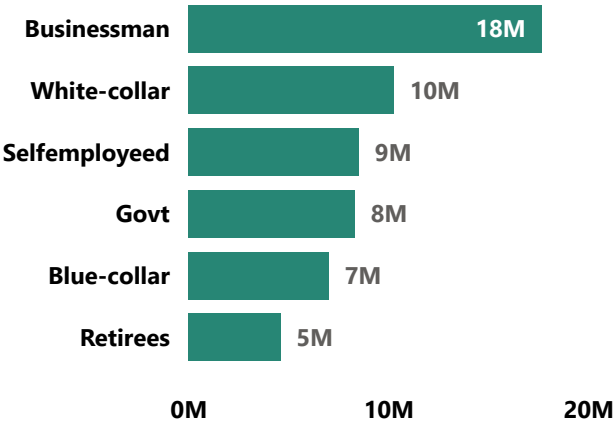
Sum of Revenue by exp_type



Sum of Revenue by education_level



Sum of Revenue by customer_job



Sum of Revenue by card_category

