

Annual Production of Steel Manufacturing unit.

0.64

Average Thickness

1.29K

Average Width

72.19

Average Hardness

172.69

Average Tested Coating

260.42K

Annual Production(MT)

Segment

- ☐ RET
- ☐ OEM
- ☐ EXP
- ☐ DIV

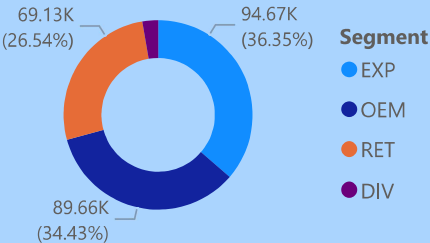
Commercial Gr...

- ☐ CH
- ☐ CS
- ☐ DX
- ☐ EDD
- ☐ ST

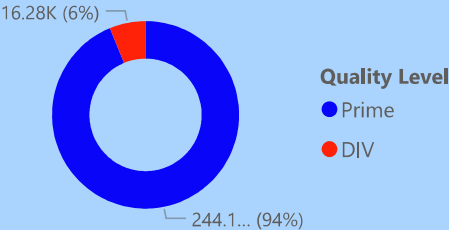
Next Workcenter

- ☐ VCCL1
- ☐ VCCL2
- ☐ VGALV2
- ☐ VGALV3
- ☐ VPACK1
- ☐ VPROF2
- ☐ VSLT1
- ☐ VSLT2
- ☐ VSPM1

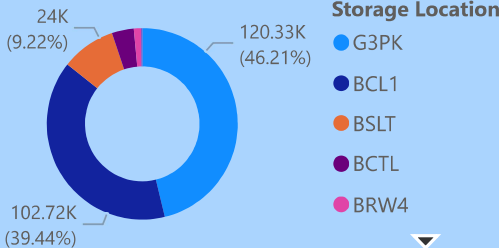
Production by Segment



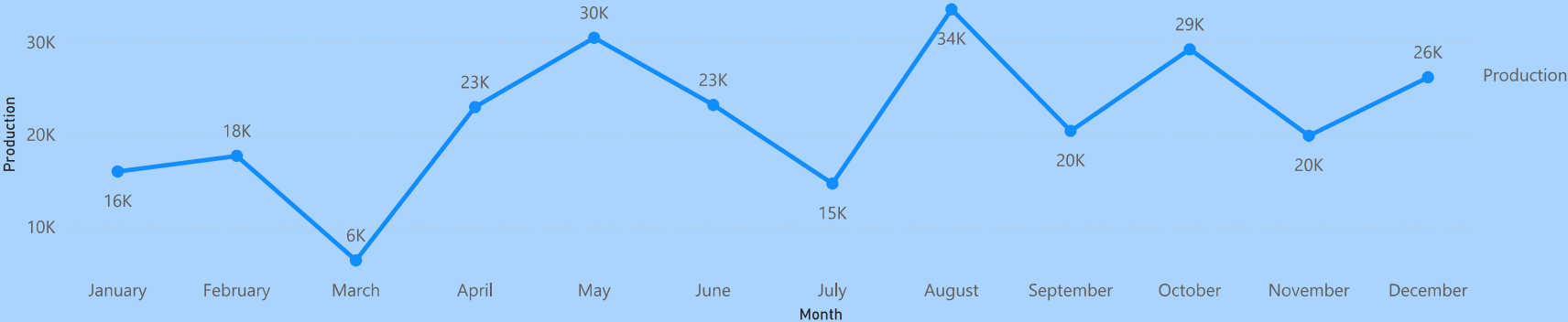
Production Distribution by Quality Level



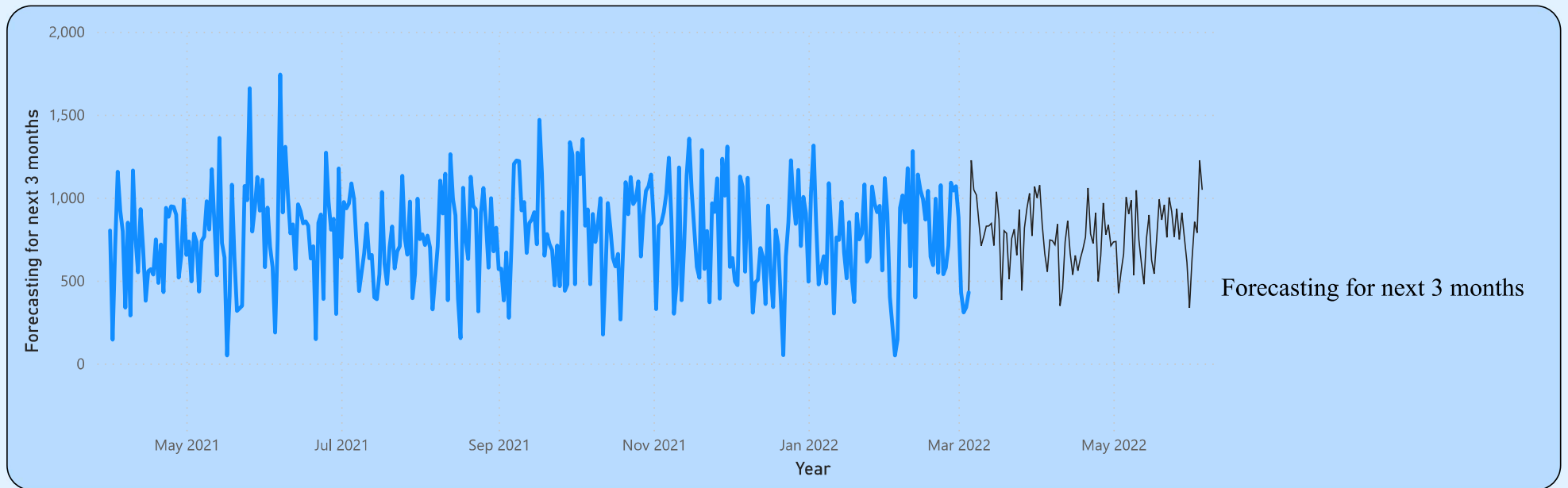
Production Distribution by Storage Location



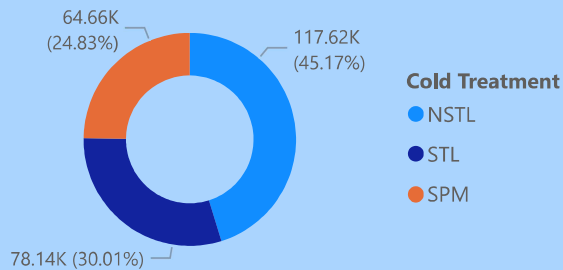
Production by Month



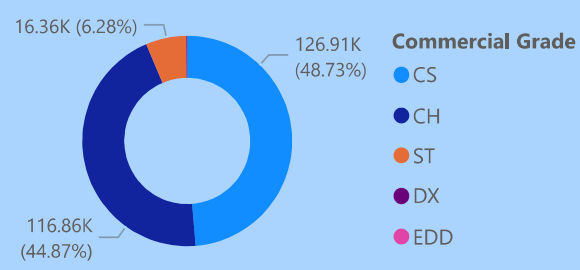
Forecasting 3 months Production



Production Distribution by Cold Treatment



Production Distribution by Commercial Grade



Production Distribution by PASSIVATION

