

# Road Accidents Analysis

Road Surface

All

Weather Condition

All

Total CY Casualties

196K

-11.9%

Total CY Accidents

144K

-11.7%

CY Fatal Casualties

2855

-33.3%

CY Serious Casualties

27K

-16.2%

CY Slight Casualties

166K

-10.6%

## Casualties by Vehicle Type



Car

155804



Van

15905



Bike

15610



Bus

6573



Other Vehicle

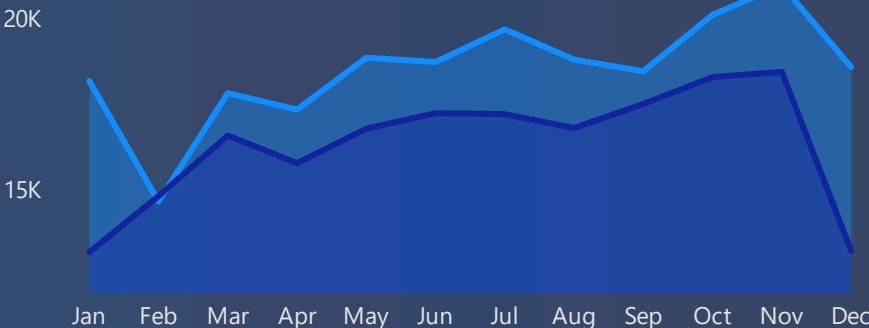
1446



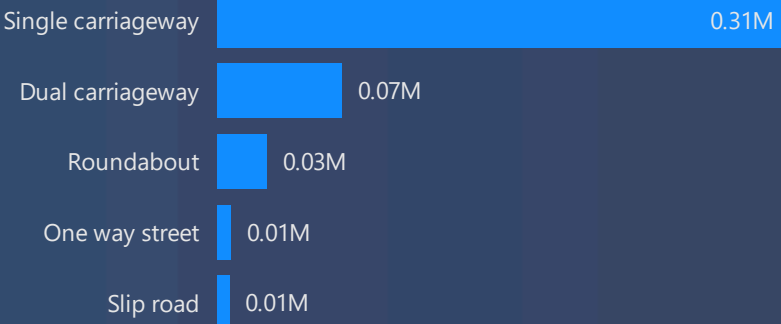
Agricultural

399

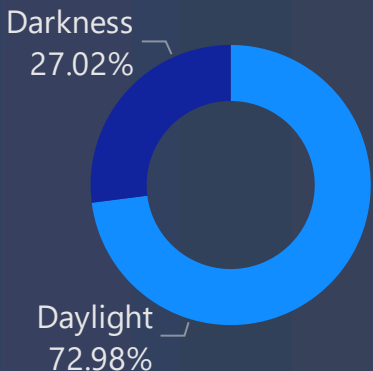
## Casualties by Month and Year



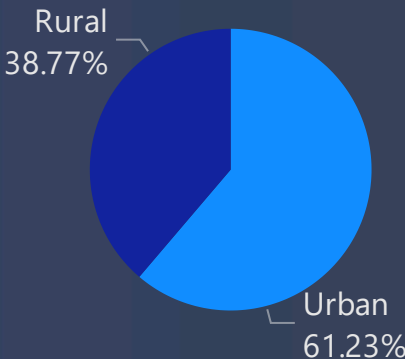
## Casualties by Road\_Type



## Casualties by Light\_Conditions



## Casualties by Area



## Casualties by Location

