

# Sales Dashboard

Country

All

118.73M

Sum of Sales

127.93M

Sum of Gross Sales

19.52K

Sum of Profit %

5.93K

Sum of Units Sold

5719

Sum of Discount %

16.89M

Sum of Profit

9.21M

Sum of Discounts

Year

☐ 2013

☐ 2014

Month Na...

☐ April

☐ August

☐ December

☐ February

☐ January

☐ July

☐ June

☐ March

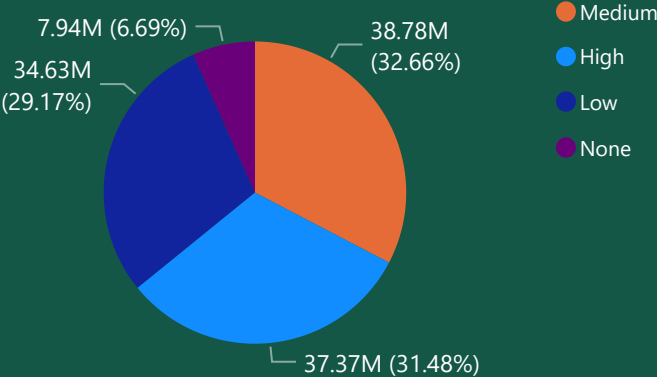
☐ May

☐ November

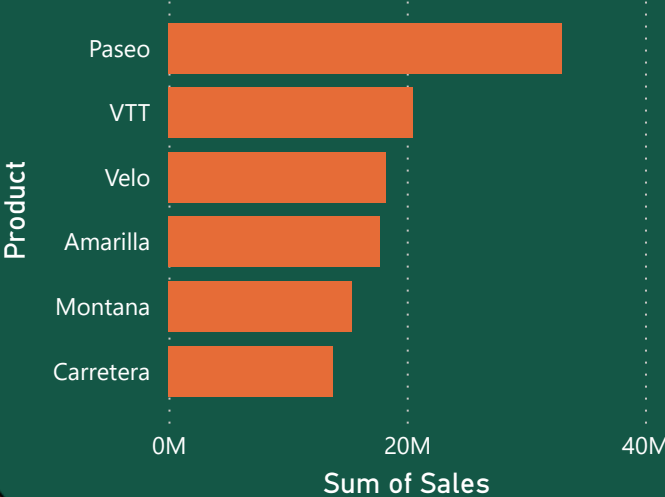
☐ October

☐ September

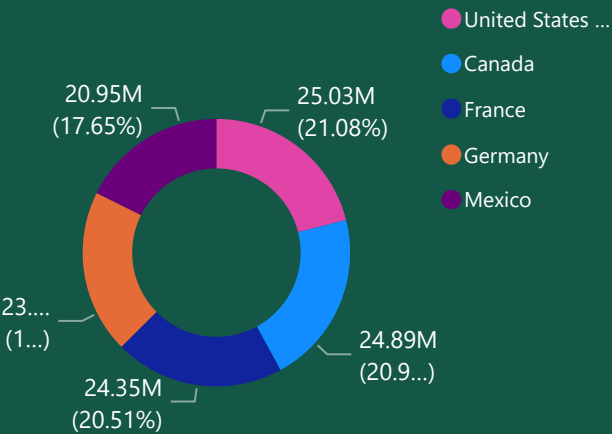
## SALES BY DISC BAND



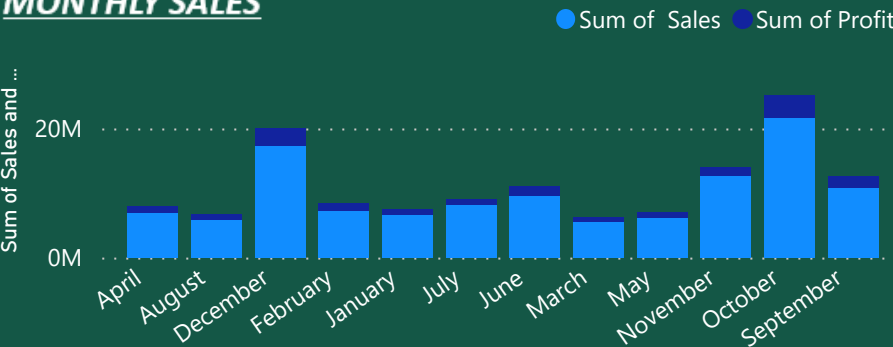
## SALES BY PRODUCT



## SALES BY COUNTRY



## MONTHLY SALES



## COGS, PROFIT & SALES BY PRODUCT

