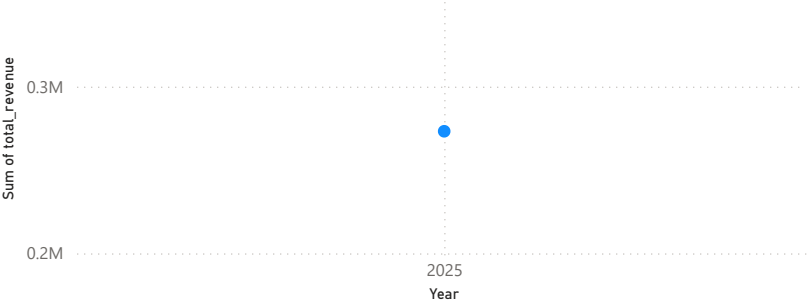
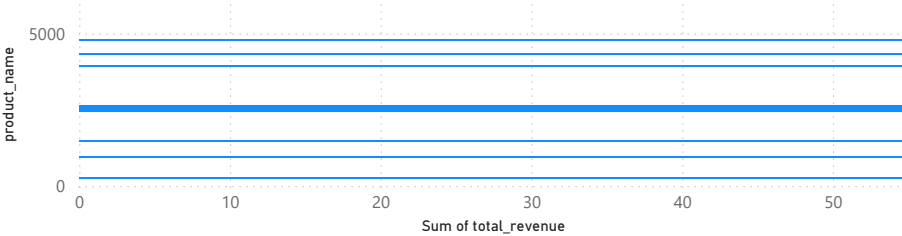


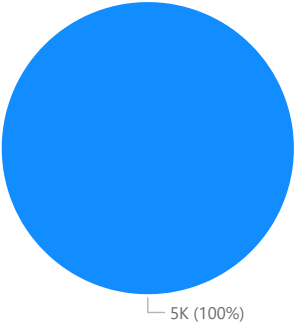
Sum of total_revenue by Year



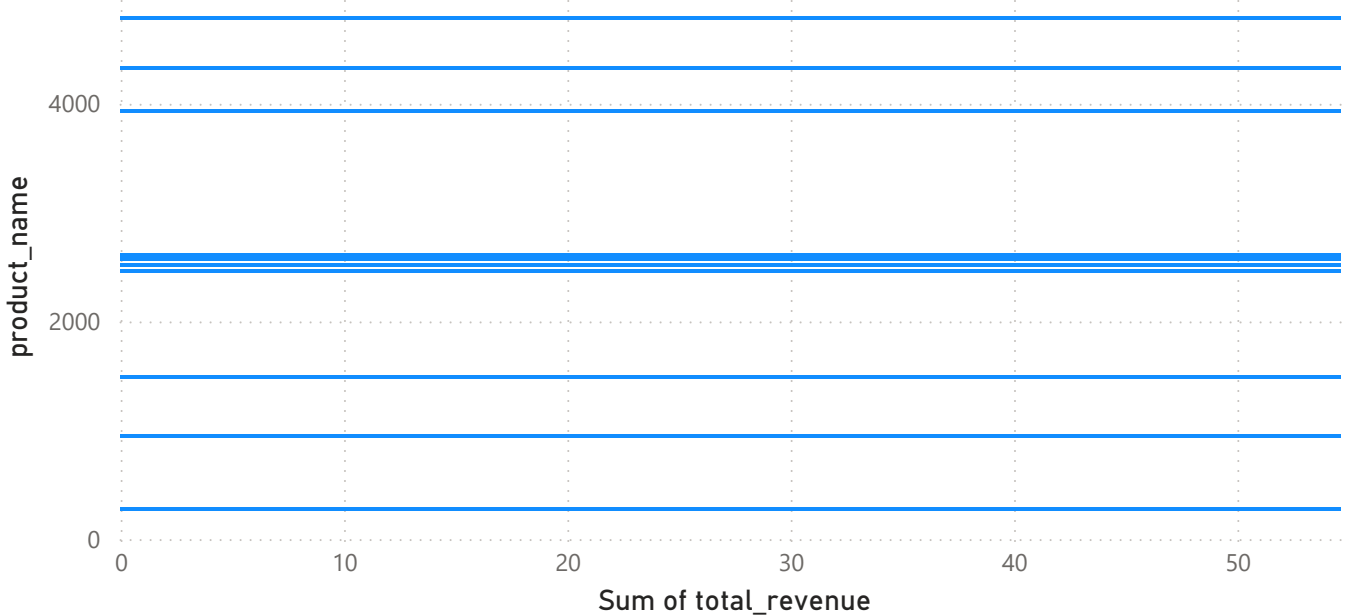
Sum of total_revenue by product_name



Sum of transaction_count by payment_method



Sum of total_revenue by product_name



82.00

Sum of total_profit

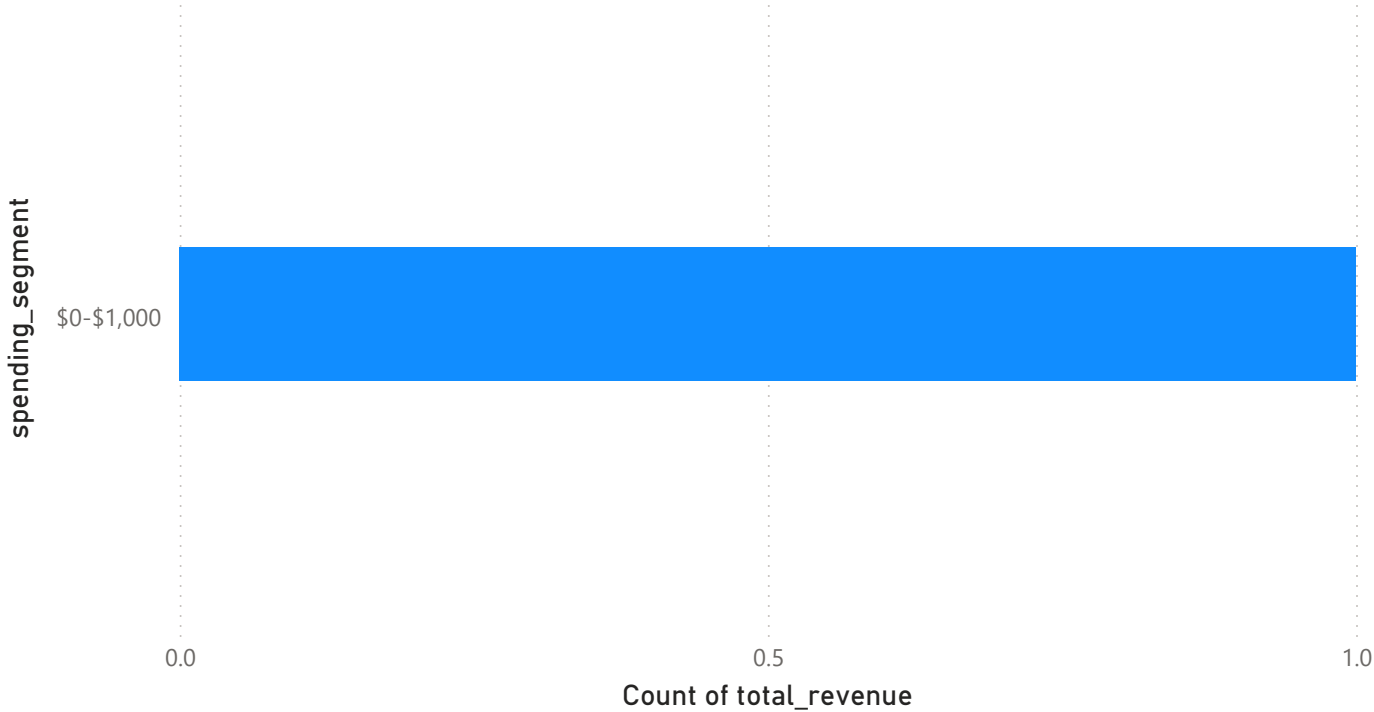
product_name	Sum of revenue	Sum of total_profit	Sum of profit_margin	Sum of units_sold
273	54.64	8.20	15	2
951	54.64	8.20	15	2
1489	54.64	8.20	15	2
2466	54.64	8.20	15	2
2520	54.64	8.20	15	2
2574	54.64	8.20	15	2
2614	54.64	8.20	15	2
3936	54.64	8.20	15	2
4326	54.64	8.20	15	2
4790	54.64	8.20	15	2
Total	546.40	82.00	150	20

273K

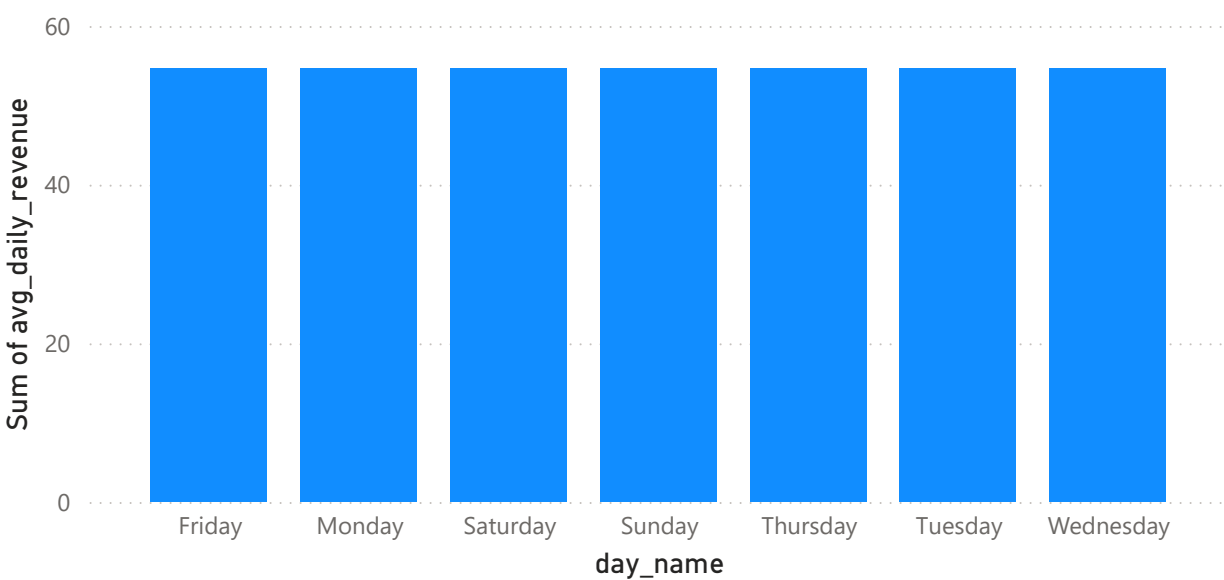
Sum of total_revenue

full_name	Sum of customer_id	Sum of total_spent	Sum of transaction_count	Sum of days_since_registration	Sum of avg_order_value
Customer_273	273	273.20	5	365	54.64
Customer_350	350	273.20	5	365	54.64
Customer_51	51	273.20	5	365	54.64
Customer_539	539	273.20	5	365	54.64
Customer_652	652	273.20	5	365	54.64
Customer_70	70	273.20	5	365	54.64
Customer_758	758	273.20	5	365	54.64
Customer_839	839	273.20	5	365	54.64
Customer_874	874	273.20	5	365	54.64
Customer_951	951	273.20	5	365	54.64
Total	5357	2,732.00	50	3650	546.40

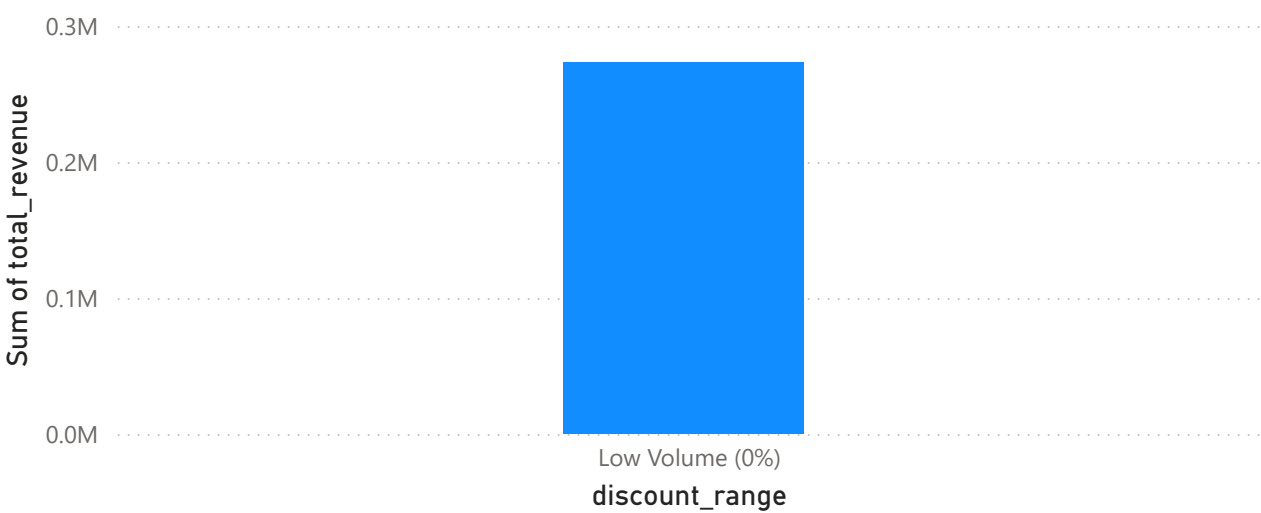
Count of total_revenue by spending_segr



Sum of avg_daily_revenue by day_name



Sum of total_revenue by discount_range



total_revenue	273200	Total		
state	Sum of total_customers	Sum of avg_revenue_per_customer	Sum of total_customers	Sum of avg_revenue_per_customer
Haryana	1000	273.20	1000	273.20
Total	1000	273.20	1000	273.20