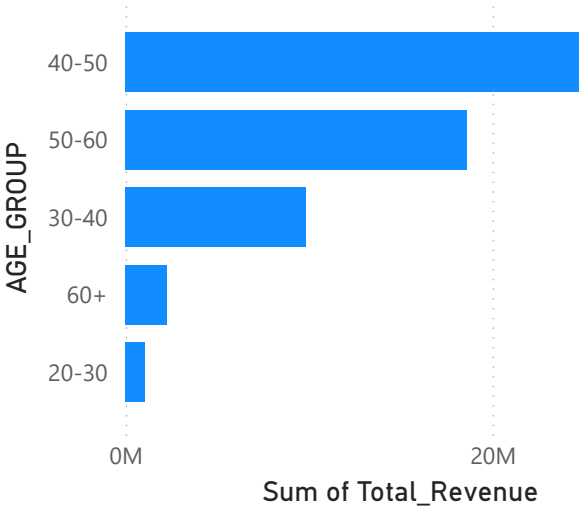
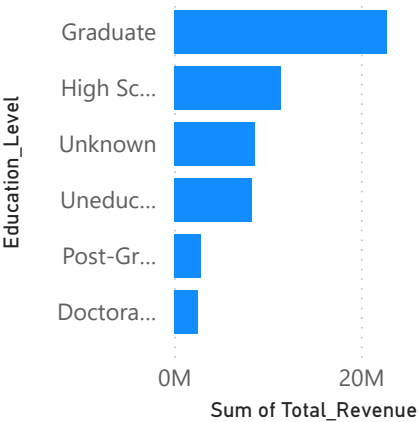


Sum of Total_Revenue by AGE_GROUP



Sum of Total_Revenue by Education_Level



Week_Num	Week_Num1	Sum of Total_Revenue	Previous_week_Revenue	Current_Week_Revenue	wow_revenue
Week-53	53	12,01,600.58	9,33,134.43	12,01,600.58	28.8%
Week-52	52	9,33,134.43	10,70,439.10	9,33,134.43	-12.8%
Week-51	51	10,70,439.10	10,26,549.11	10,70,439.10	4.3%
Week-50	50	10,26,549.11	9,80,152.37	10,26,549.11	4.7%
Week-49	49	9,80,152.37	10,08,776.60	9,80,152.37	-2.8%
Week-48	48	10,08,776.60	10,47,120.33	10,08,776.60	-3.7%
Week-47	47	10,47,120.33	10,78,915.24	10,47,120.33	-2.9%
Week-46	46	10,78,915.24	10,94,926.59	10,78,915.24	-1.5%
Week-45	45	10,94,926.59	10,63,063.37	10,94,926.59	3.0%
Total		5,65,17,010.81	9,33,134.43	5,65,17,010.81	5956.7%

Week_Num	Week_Num1	Sum of Total_Trans_Amt	previous_week_transaction_amount	current_week_transaction_amount	wow_transaction_amount
Week-53	53	1011008	748677	1011008	35.04%
Week-52	52	748677	865275	748677	-13.48%
Week-51	51	865275	824791	865275	4.91%
Week-50	50	824791	791352	824791	4.23%
Week-49	49	791352	808623	791352	-2.14%
Week-48	48	808623	847375	808623	-4.57%
Week-47	47	847375	865275	847375	-2.12%
Total		45533021	748677	1011008	35.04%

Delinquent_Account	Blue	Gold	Platinum	Silver	Total
1	5.52%	0.12%	0.04%	0.39%	6.06%
0	85.65%	1.76%	0.61%	5.92%	93.94%
Total	91.17%	1.88%	0.65%	6.31%	100.00%

Credit Card Transaction Report

56.52M

Total Revenue

7.98M

Interest Earned

46M

Total Amount

667K

Trans. Count

Card_category	Sum of Total_Revenue	Sum of Interest_Earned	Sum of Total_Trans_Amt
Blue	4,71,88,611.62	66,14,172.62	3784074
Gold	25,33,682.16	3,84,755.16	209136
Platinum	11,35,608.05	1,61,629.05	95331
Silver	56,59,108.98	8,21,922.98	464759
Total	5,65,17,010.81	79,82,479.81	4553302

Q4

Q3

Q2

Q1

Week_Start_Date

All

Low

Med

High

F

M

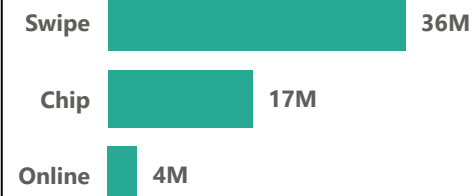
Gold

Silver

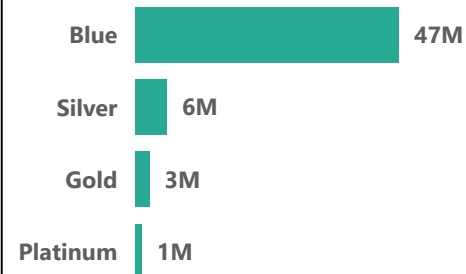
Blue

Platinu...

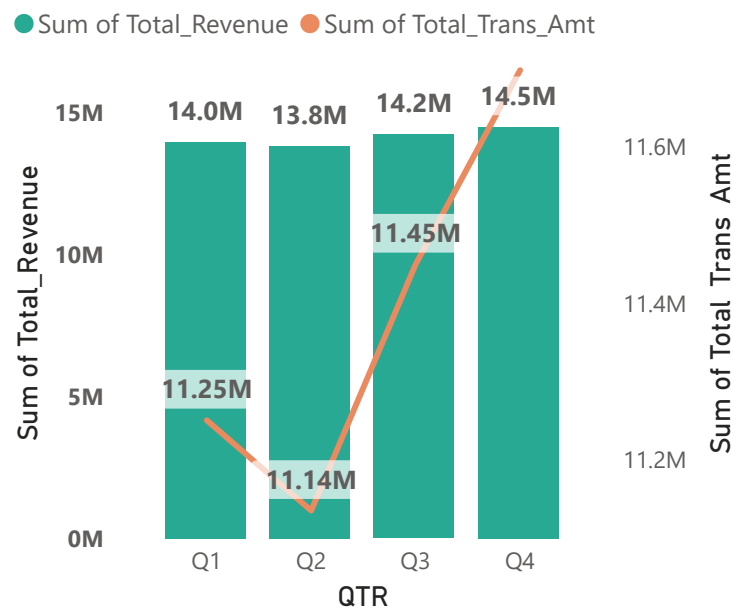
Sum of Total_Revenue by Use_Chip



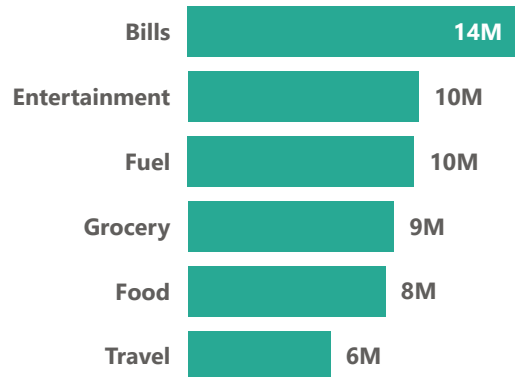
Revenue by Card_Category



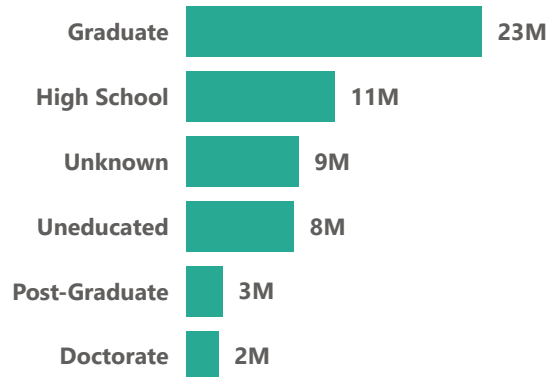
Revenue and Trans_count by QTR



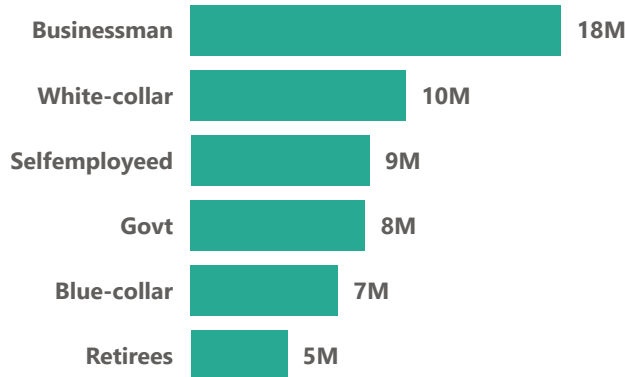
Revenue by Exp_Type



Revenue by Education_level



Revenue by Customer_Job



Credit Card Customer Report

56.5M

Total Revenue

8.0M

Total Interest

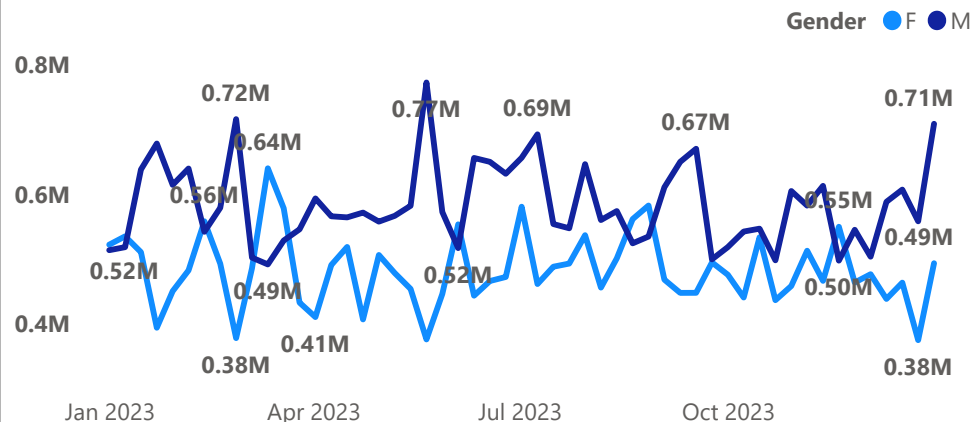
588M

Total Income

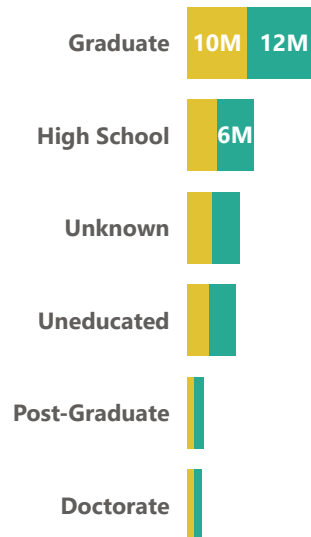
3.2

CSS

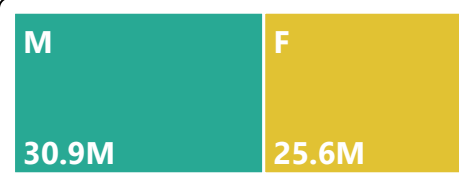
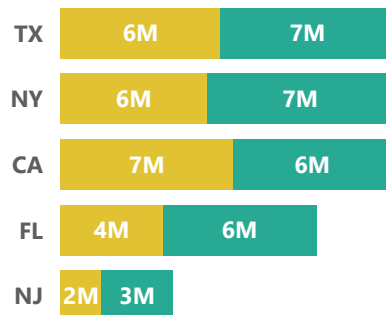
Revenue by Gender



Revenue by Education Level

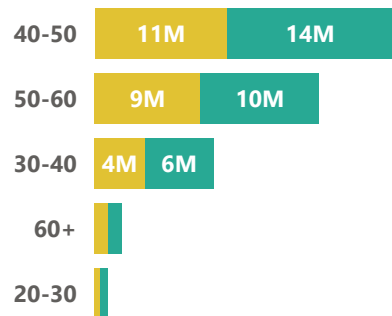


Top 5 States

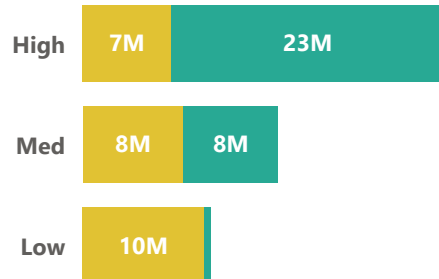


Customer_Job	Sum of Total_Revenue	Sum of Interest_Earned	Sum of Incom
White-collar	1,02,83,123.92	14,64,690.92	1056184
Selfemployed	85,42,826.40	11,41,510.40	776599
Retirees	46,17,448.22	6,41,692.22	496193
Govt	83,35,533.84	11,82,230.84	908347
Businessman	1,76,97,472.01	25,84,604.01	1903504
Blue-collar	70,40,606.42	9,67,751.42	735169
Total	5,65,17,010.81	79,82,479.81	5875997

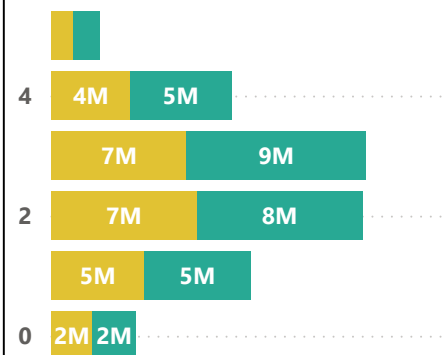
Revenue by Age_Group



Revenue by Income_Group



Revenue by Dependent_Count



Revenue by Marital_Status

