

Supermart Grocery Sales Report

Qtr 4

Qtr 3

Qtr 2

Qtr 1

Order_Date

All

Total Sales
15M

Total Profit
3.75M

Total Category
7

Average Discount
22.68%

2018

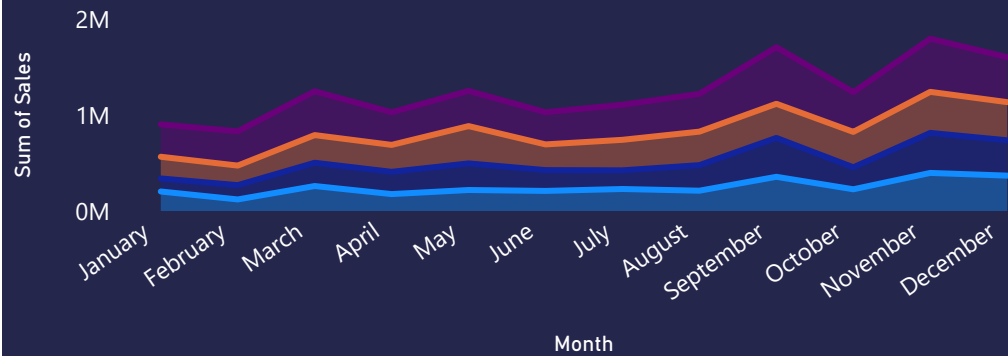
2017

2016

2015

Monthly Sales By YOY

Order_Year ● 2015 ● 2016 ● 2017 ● 2018



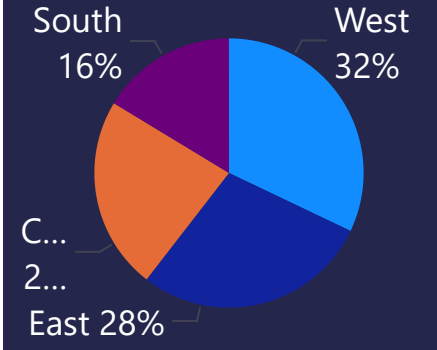
Profit By Category



Top 5 Sub-category By Sales

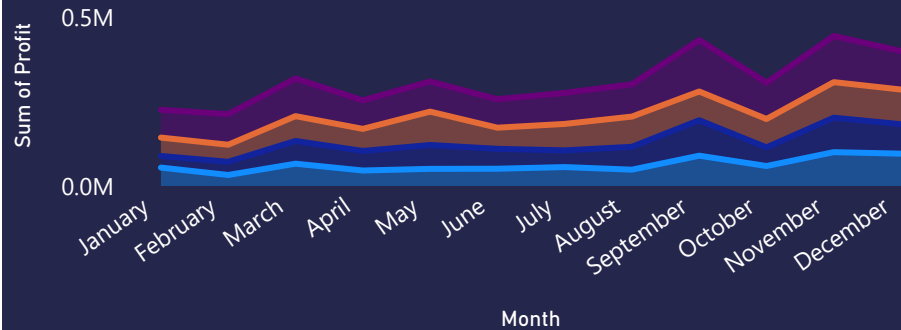


Total Sales by Region

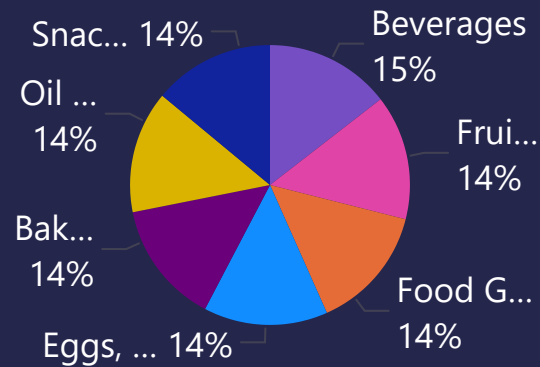


Monthly Profit By YOY

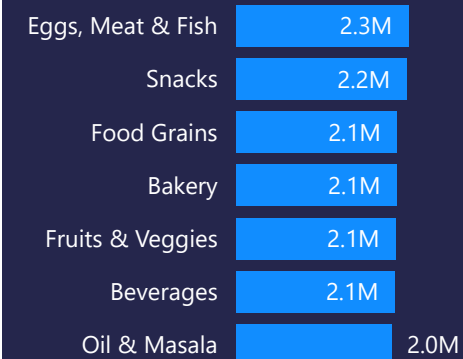
Order_Year ● 2015 ● 2016 ● 2017 ● 2018



Average Discount Percentage by Category



Total Sales by Category



Sales by Top 5 Cities

