

Supply Chain Performance & Demand Forecasting Dashboard

Customer_Demograp...
All

Location
All

Total Revenue

578K

Total Product Sold

46K

Manufacturing Cost

4.73K

Total Stock Levels

5K

Short

Long

Medium

Carrier A

Carrier C

Carrier B

skincare

haircare

cosmetics

Total Order Quantities

5K

Avg Defect rates in %

2.28

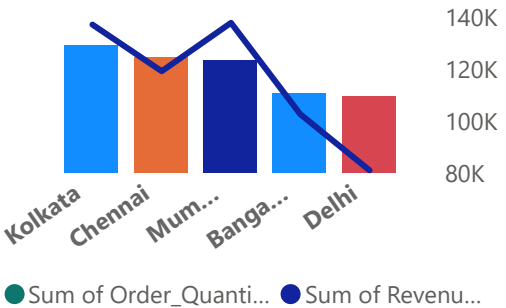
Total Prod. Volumes

57K

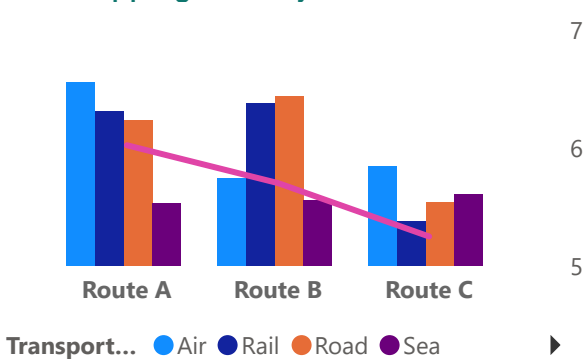
Avg. Shipping (In days)

6

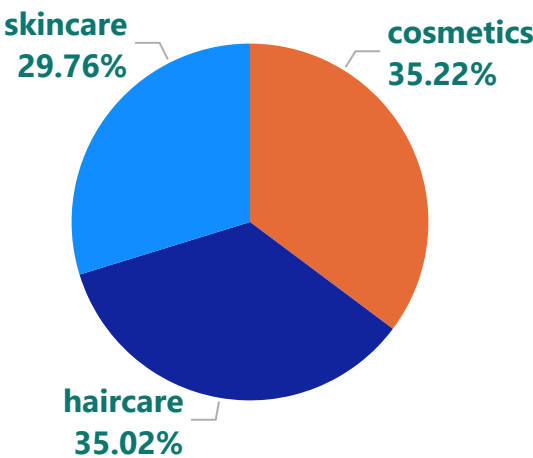
Total Order Quantities & Revenue by Location



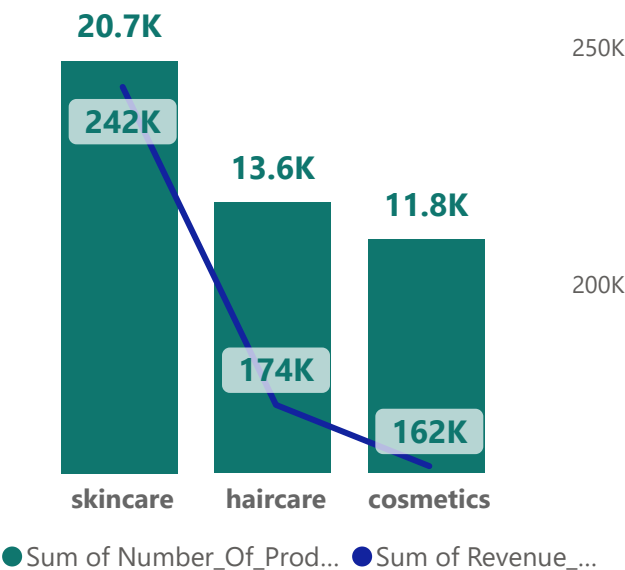
Shipping Cost by Route & Mode



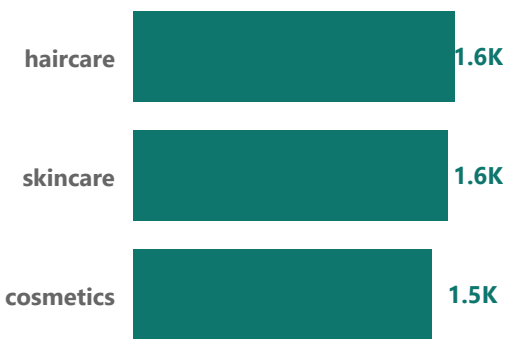
Percentage of Fail Inspection Rate by Product Type



Products Sold and Revenue by Product Type



Stock Levels by Product Type



Defect rate and Production Volumes by Product Type

