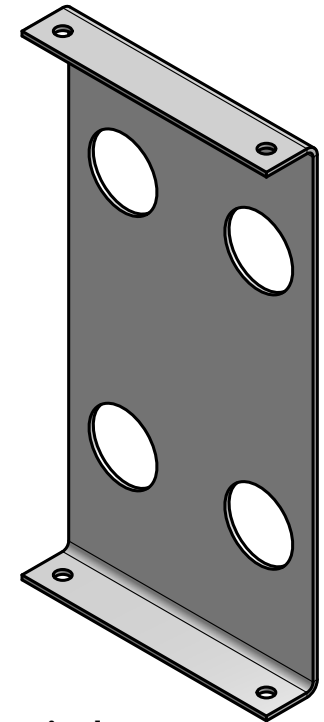

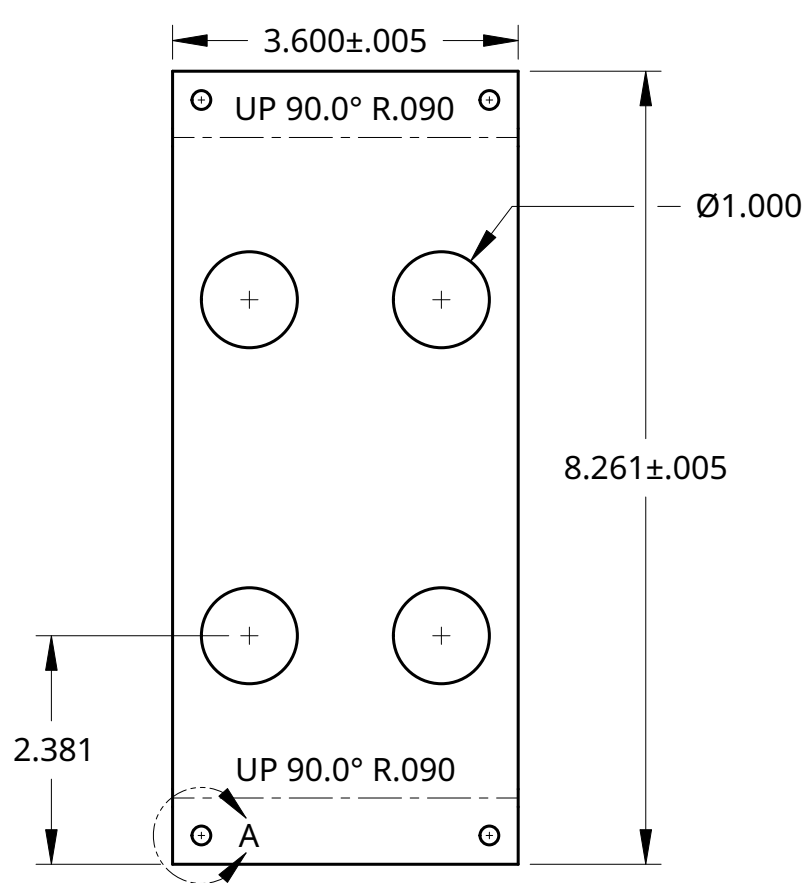


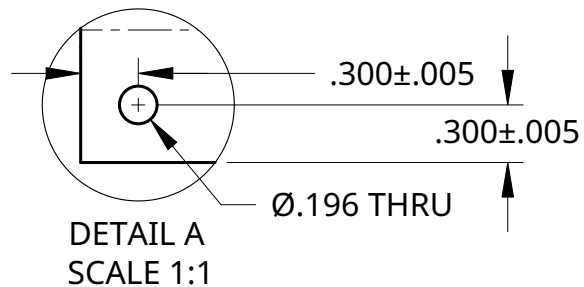
2

1



**Part is Symmetrical
Anywhere It Looks Like It**

*Tolerances Loose
Cheeseholes for Weight Only*



GRT

UNLESS OTHERWISE
SPECIFIED, DIMENSIONS
ARE IN **INCHES**

.XX = $\pm .250$
.XXX = $\pm .250$

ANGULAR = $\pm 2^\circ$
FRACTIONAL = $\pm 1/8$

Part name: IN-401 PLATE		Quantity: 1	
Drawing name: IN-401 PLATE		SCALE 1:2	
Designed by: VICTOR PENG	Design date: 01/19/2025	REV.	
Material: ALUMINUM - 6061		Project:	
Machined by:		SIZE 1 of 1 A	

2

1