



EXPLORER

ASSIGNMENT CSS -1

boxmodel.html
editicon.png
last.png
login form .html
outline.png
paragraph 1.html
registration form.html
style1.css
style2.css
style3.css
style4.css
style5.css
usericon.webp
website.html

1

registration form.html

style5.css

login form .html

style3.css

paragraph 1.html



paragraph 1.html > html

```
1 <html>
2
3 <head>
4   <link rel="stylesheet" href="style1.css">
5 </head>
6
7 <body>
8   <hr>
9   <h1>CSS example!</h1>
10  <p>This is a paragraph</p>
11  <p>This is a second paragraph</p>
12 </body>
13 </html>
```



> OUTLINE

> TIMELINE

0 1

Ln 13, Col 8

Spaces: 4

UTF-8

CRLF

HTML

Go Live

Prettier





EXPLORER

ASSIGNMENT CSS -1

> screenshots-css 1
<> boxmodel.html
editicon.png
last.png
<> login form .html
outline.png
<> paragraph 1.html
<> registration form.html
style1.css 1
style2.css
style3.css
style4.css
style5.css
usericon.webp
<> website.html

... n.html

style5.css

<> login form .html

style3.css

<> paragraph 1.html

style1.css 1

style1.css > p

```
1  h1
2  {
3      color: orange;
4      text-align: center;
5      padding-left: 50px;
6      font-weight: 700;
7      font-family: Arial, Helvetica, sans-serif;
8  }
9  *{
10     background-color: skyblue;
11 }
12 p{
13     font-size: 30px;
14     border-left: 10px;
15     padding-left: 300px;
16     margin-left: 100px;
17     font-color: black;
18     font-family: Arial, Helvetica, sans-serif;
19 }
20
```



> OUTLINE

> TIMELINE

0 1

Ln 16, Col 23 Spaces: 4 UTF-8 CRLF CSS Go Live Prettier



CSS example!

This is a paragraph

This is a second paragraph

EXPLORER

- ASSIGNMENT CSS -1
 - screenshots-css 1
 - boxmodel.html
 - editicon.png
 - last.png
 - login form .html
 - outline.png
 - paragraph 1.html
 - registration form.html
 - style1.css
 - style2.css
 - style3.css
 - style4.css
 - style5.css
 - usericon.webp
 - website.html

login form .html style3.css paragraph 1.html style1.css 1 boxmodel.html

```

boxmodel.html > html > body
1  <html>
2    <head>
3    <link rel="stylesheet" href="style2.css">
4    </head>
5    <body>
6      <div class="a">
7
8        The line above is 250px wide<br>
9        Now the total width of this <br>
10       element is also 250px.
11     </div>
12   </body>
13 </html>
    
```



EXPLORER

ASSIGNMENT CSS -1

> screenshots-css 1
<> boxmodel.html
editicon.png
last.png
<> login form .html
outline.png
<> paragraph 1.html
<> registration form.html
style1.css
style2.css
style3.css
style4.css
style5.css
usericon.webp
<> website.html



style2.css > .a

```
1 .a{  
2     background-color: lightpink;  
3     width: 300px;  
4         height:100px;  
5         border:10px solid grey;  
6         padding: 50px;  
7         padding-left:10px;  
8         padding-top: 10px;  
9         padding-bottom: 10px;  
10        font-size:25px;  
11        margin-top:10%;  
12    }  
13  
14
```

1



> OUTLINE

> TIMELINE

0 1

Ln 1, Col 1 Spaces: 4 UTF-8 CRLF CSS Go Live Prettier



The line above is 250px wide
Now the total width of this
element is also 250px.


```
1 <html>
2   <head>
3     <link rel="stylesheet" href="style3.css">
4   </head><body>
5     <div>
6   <header><center><h1>RegistrationLogin</h1><br><br><br></center>
7     <form method="post">
8       <table align="center">
9         <td>FristName</td>
10      <td>
11        <input type="text" placeholder="Enter your First Name" name="firstname">
12      </td>
13    </tr>
14    <tr>
15      <td>LastName</td>
16    <td>
17      <input type="text" placeholder="Enter your First Name">
18    </td>
19  </tr>
20  <tr>
21    <td>UserName</td>
22  <td>
23    <input type="text">@indian.com
24  </td>
25  </tr>
26  <tr>
```

```
</td>
</tr>
<tr>
<td>Password</td>
<td>
<input type="password" placeholder="Atleast 6 characters"/>
</td>
</tr>
<tr>
<td> Password not entered</td>
</tr>
<tr>
    <td> Confirm Password</td>
    <td>
        <input type="password" />
</td>
</tr>
<tr>
<td> Sex</td>
<td>
<input type="radio" name="gender" />Male
    <input type="radio" name="gender" /> Female
</td>
</tr>
```



```
</td>
</tr>
<tr>
<td> Date of Birth</td>
<td>
    <input type="date" />
</td>
</tr>
<tr>
    <td>Mobile.No</td>
<td>
    | <input type="number" />
    </td>
</tr>
<tr>
    <td>City</td>
<td>
    <input type="text" />
    </td>
</tr>
<td>State</td>
<td>
    <input type="text" />
    </td>
</tr>
```

```
3     <input type="text" />
4     </td>
5 </tr>
6 <td>State</td>
7 <td>
8     <input type="text" />
9     </td>
10 </tr>
11 <tr>
12 <td>
13 <input type="Reset"/></td>
14 <td><input type="submit" value="Submit Form"/>
15 </td>
16 </tr>
17 </div>
18 </table>
19 </form>
20 </header>
21 </body>
22 </html>
```



EXPLORER

ASSIGNMENT CSS -1

> screenshots-css 1

<> boxmodel.html

 editicon.png last.png

<> login form .html

 outline.png

<> paragraph 1.html

<> registration form.html

style1.css

style2.css

style3.css

style4.css

style5.css


 usericon.webp

<> website.html

... <> registration form.html ● # style5.css <> login form .html

style3.css X <> paragraph 1.html

style3.css >  header

```
1 header{
2
3     text-align: center;
4     border: 50px solid  purple;
5     margin:auto;
6     width:500px;
7     height:600px;
8 background-color:  darkblue;
9 border-width: 100px;
10 }
11
12
13
```

1



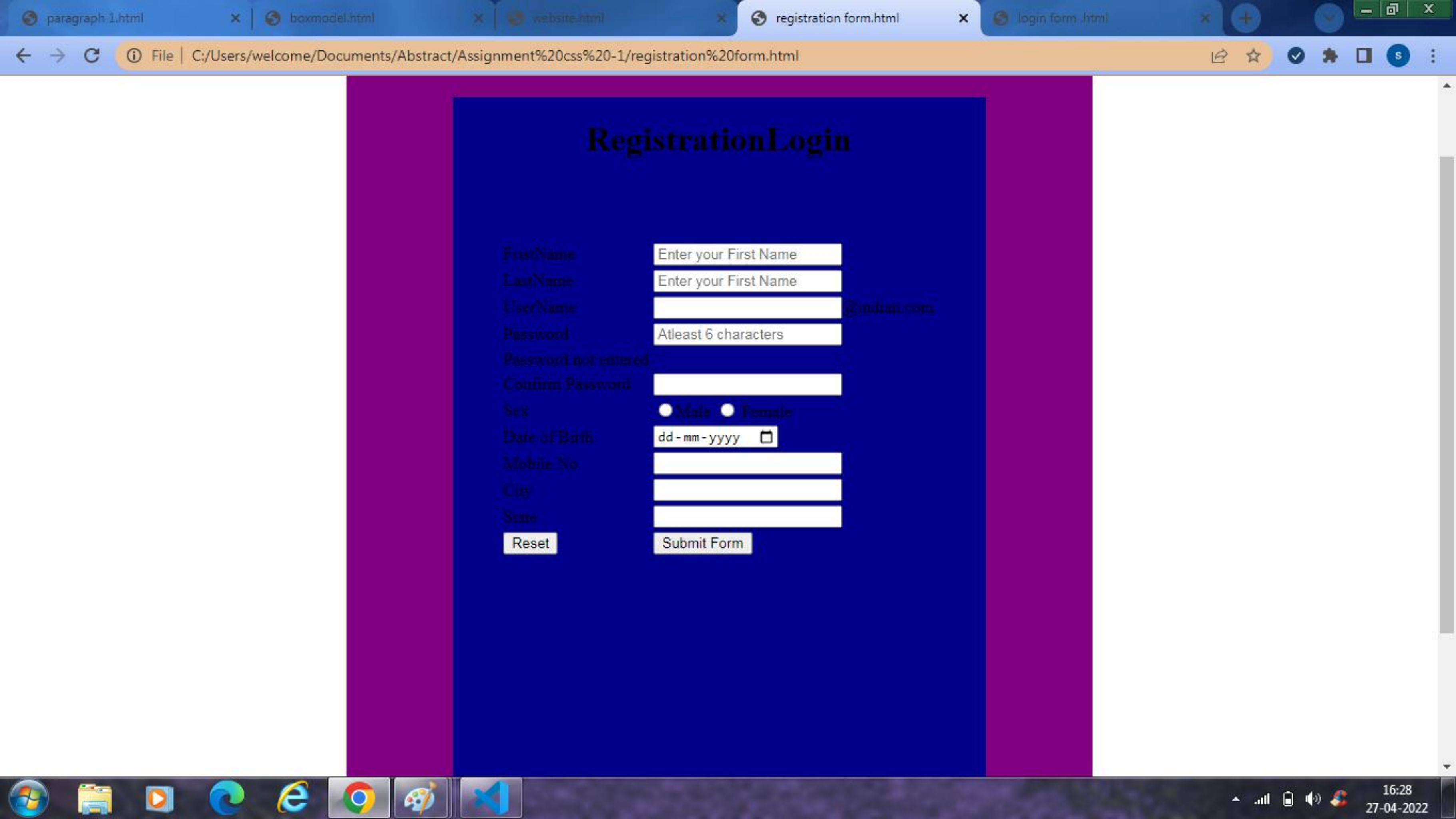
> OUTLINE

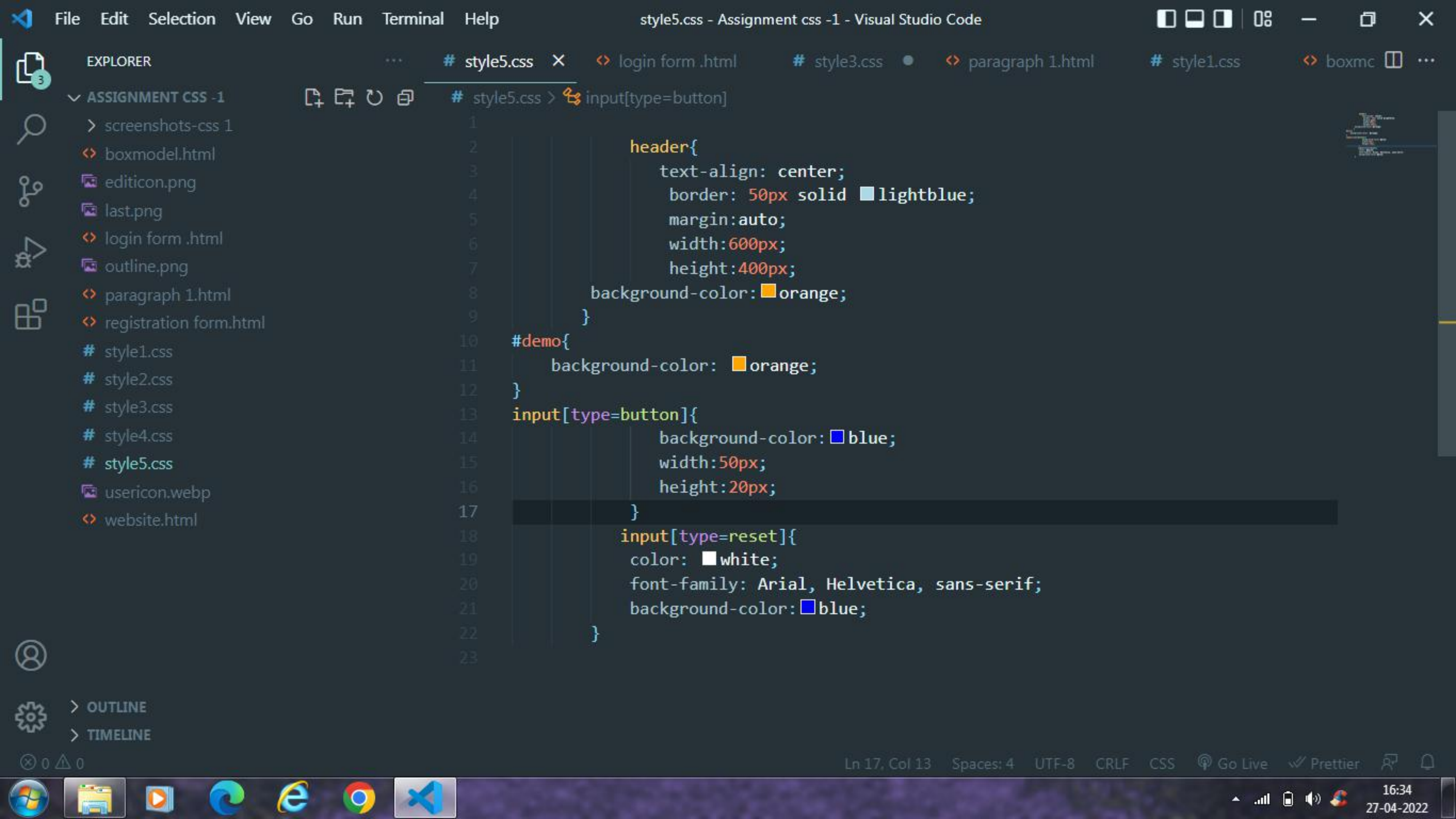
> TIMELINE

0 1


Ln 7, Col 17 Spaces: 8 UTF-8 CRLF CSS Go Live Prettier







Login Form



EMAIL

PASSWORD



EXPLORER

ASSIGNMENT CSS -1

> screenshots-css 1
<> boxmodel.html
editicon.png
last.png
<> login form .html
outline.png
<> paragraph 1.html
<> registration form.html
style1.css
style2.css
style3.css
style4.css
style5.css
usericon.webp
<> website.html



website.html > html

```
1 <html>
2   <head>
3     <link rel="stylesheet" href="style4.css">
4   </head>
5   <body>
6     <h1 class="header">My First Website</h1>
7     <p class="para">Welcome to my website!Here are something i<br>
8     enjoy.</p>
9     <ul id="sub">
10      <li>Web development</li>
11      <li>chess</li>
12      <li>reading</li>
13      <li>learning</li>
14    </ul>
15    <h2 class="head">Favourite quotes</h2>
16    <div class="demo"><p>Here is the favorite quote of mine...</p></div><br>
17    <div class="sample"> <p>....and another</p></div>
18  </body>
19 </html>
```




> OUTLINE

> TIMELINE

0 1

Ln 19, Col 8 Spaces: 4 UTF-8 CRLF HTML Go Live Prettier



```
1  .header{
2      text-align:"center";
3      padding-left: 150px;
4  }
5  *{
6      background-color:  grey;
7  }
8  .para{
9      padding-left: 150px;
10     font-size: 20px;
11 }
12 #sub
13 {
14     padding-left: 190px;
15 }
16 .head{
17
18     padding-left: 150;
19 }
20 .demo{
21 width:300px;
22 height:5px;
23 border-radius:1px;
24 font-size:16px;
25 padding:50px;
26 border-left: 100px;
```




EXPLORER

ASSIGNMENT CSS -1

> screenshots-css 1
<> boxmodel.html
editicon.png
last.png
<> login form .html
outline.png
<> paragraph 1.html
<> registration form.html
style1.css
style2.css
style3.css
style4.css
style5.css
usericon.webp
<> website.html



style4.css > .sample

```
19 }  
20 .demo{  
21   width:300px;  
22   height:5px;  
23   border-radius:1px;  
24   font-size:16px;  
25   padding:50px;  
26   border-left: 100px;  
27   border: 5px solid white;  
28   border-width: 1px;  
29   text-align: center;  
30   padding-top: 10px;  
31   margin-left: 150px;  
32 }  
33 .sample{  
34   width:300px;  
35   height: 1px;  
36   padding-left: 500px;  
37   border-radius:1px;  
38   font-size:16px;  
39   padding: 50px;  
40   margin-left:5px;  
41   border-left: 100px;  
42   margin-left: 150px;  
43   border: 5px solid white;  
44   border-width: 1px;  
45   text-align: center;
```



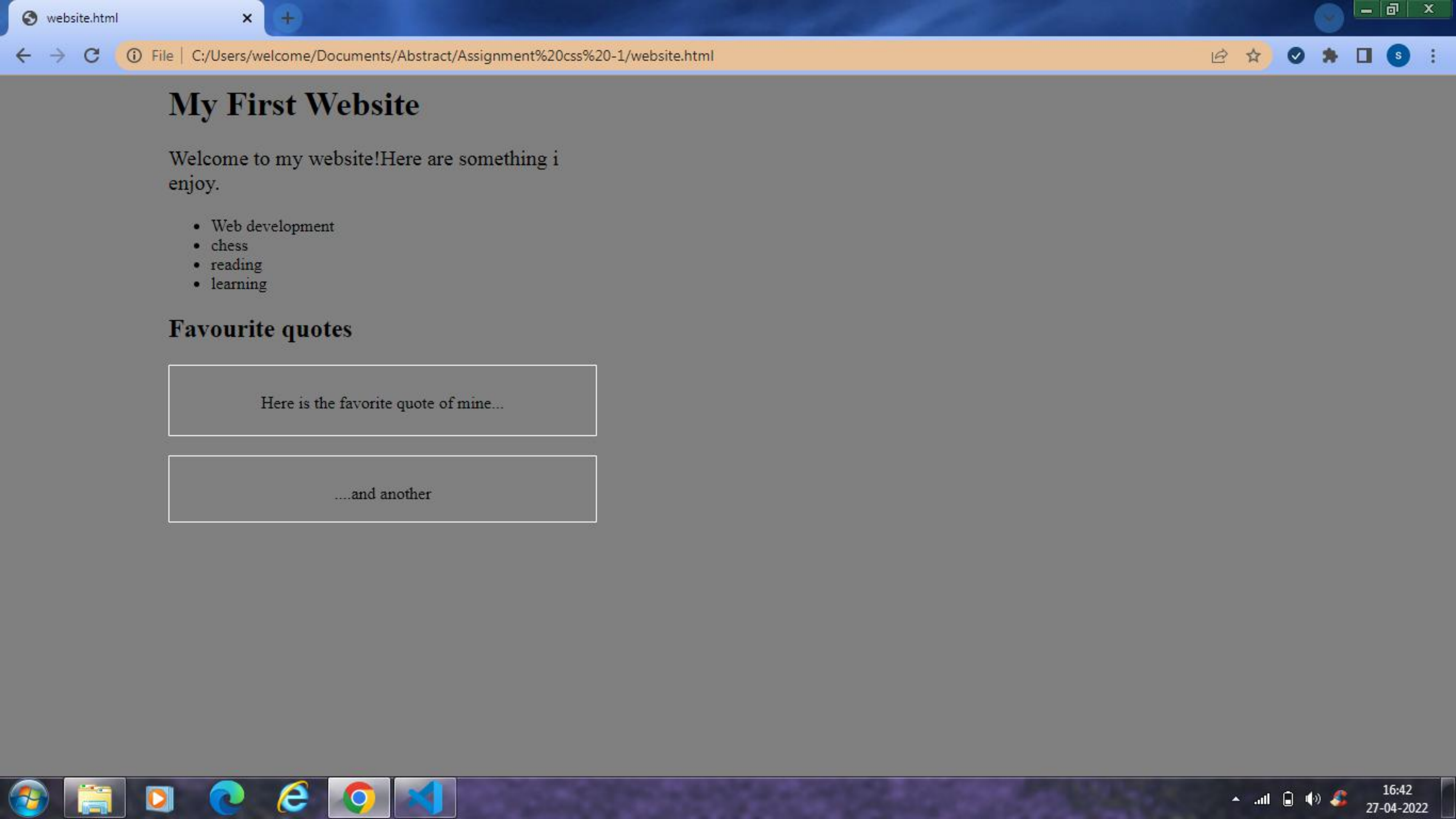
> OUTLINE

> TIMELINE

0 0 0

Ln 43, Col 19 Spaces: 4 UTF-8 CRLF CSS Go Live Prettier

16:36
27-04-2022



My First Website

Welcome to my website! Here are something i enjoy.

- Web development
- chess
- reading
- learning

Favourite quotes

Here is the favorite quote of mine...

....and another