

INX Future Inc Employee Performance Dashboard

EmpDepartment
All

Count Of Employee

1200

Attrition

178

Attrition Rate

15%

Avg Age

37

Avg Salary Hike %

15%

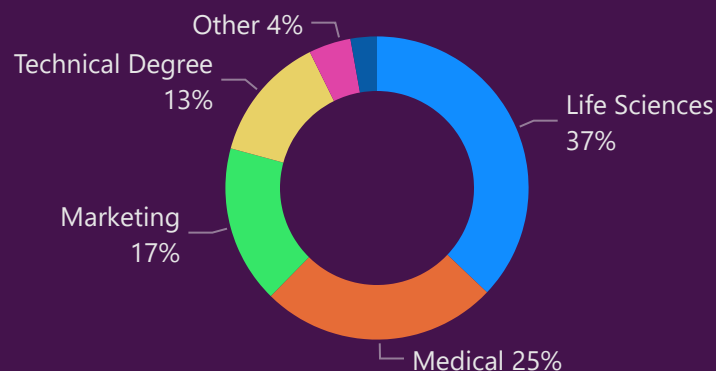
Avg Years

7.1

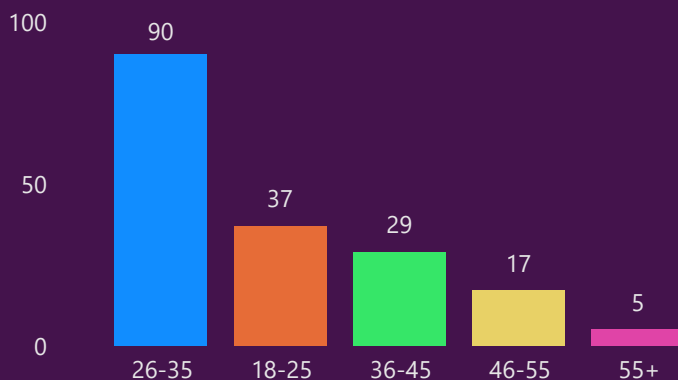
Attrition By Gender

Male	Female
115	63

Attrition By Education

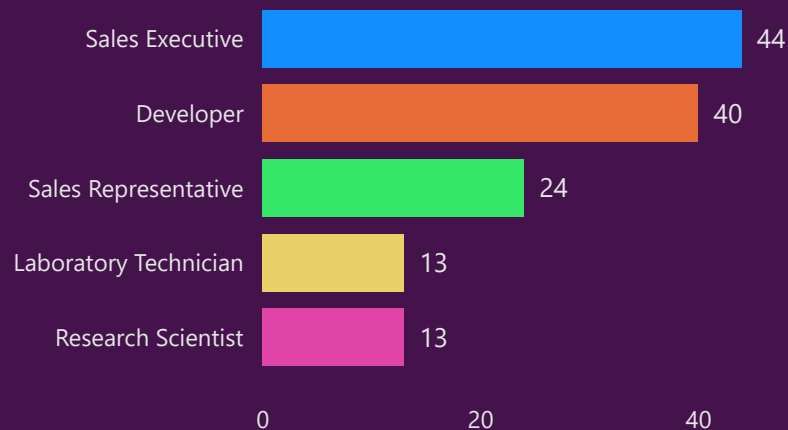


Attrition By Age

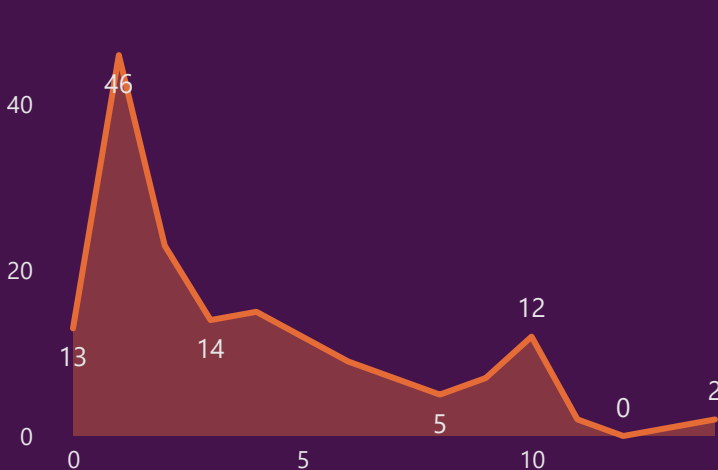


EmpJobRole	1	2	3	4	Total
Business Analyst	0	0	0	1	1
Data Scientist	0	1	0	1	2
Delivery Manager	0	0	0	0	0
Developer	9	3	17	11	40
Finance Manager	0	2	1	0	3
Healthcare Representative	0	0	0	1	1
Human Resources	4	1	1	2	8
Laboratory Technician	5	2	6	0	13
Manager	0	1	0	1	2
Total	47	33	57	41	178

Attrition By Job Role



Attrition By Years At Company



Attrition By Salary Hike %

