

HR Analytics Dashboard

Associates Degree

Bachelor's Degree

Doctoral Degree

High School

Master's Degree

Employee Count

170

Attrition

31

Attrition Rate

18.24%

Active Employees

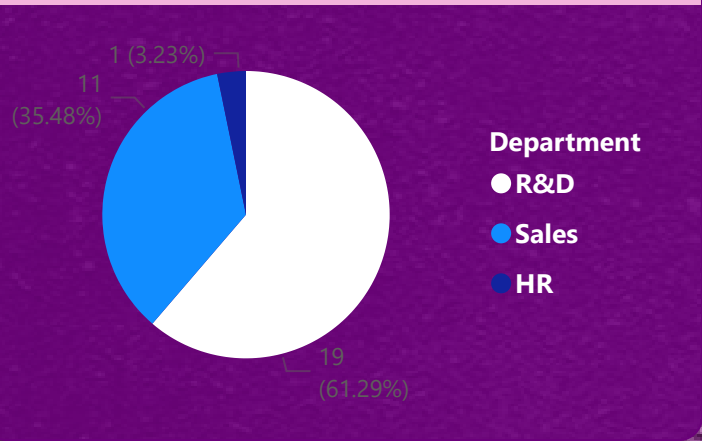
139

Average Age

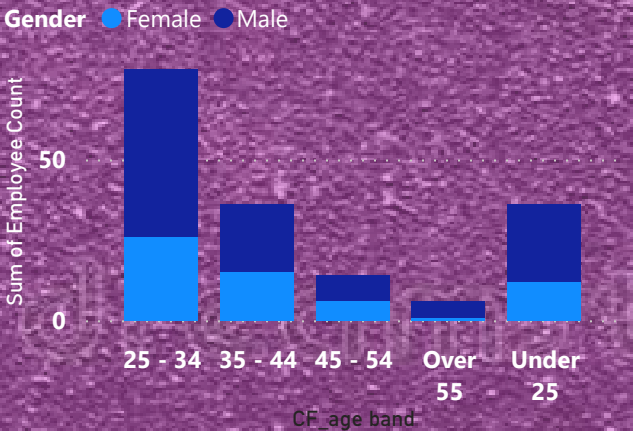
32

Department wise Attrition

Sum of Attrition Count by Department



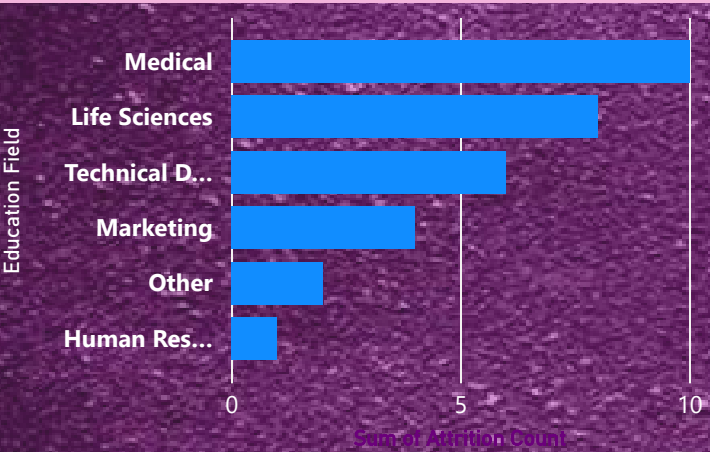
No of employee by Age Group



Job Satisfaction Rating

Job Role	1	2	3	4	Total
Healthcare Representative	3	1	6	5	15
Human Resources		1	3	1	5
Laboratory Technician	7	4	9	15	35
Manager	2		6	1	9
Manufacturing Director	2	3	7	3	15
Research Director		3	2	2	7
Research Scientist	8	4	9	16	37
Total	32	26	56	56	170

Education Field Attrition



Attrition rate by Gender by Different Age Group

