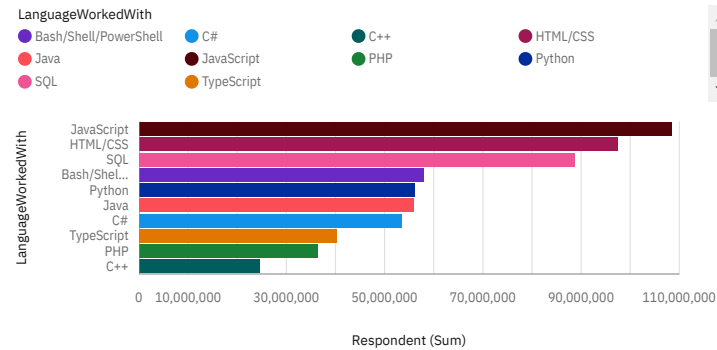
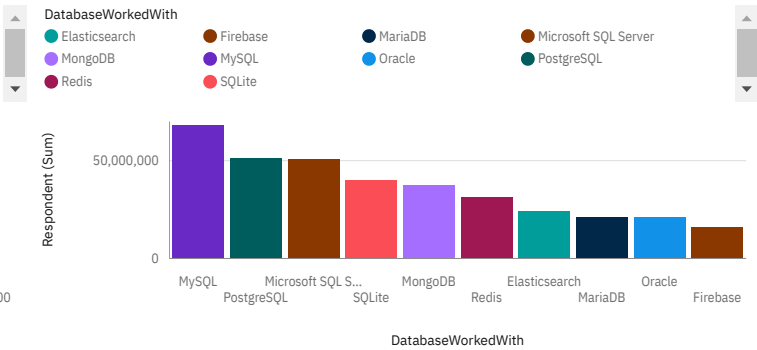


Current Technology Usage

Top 10 Languages Worked With

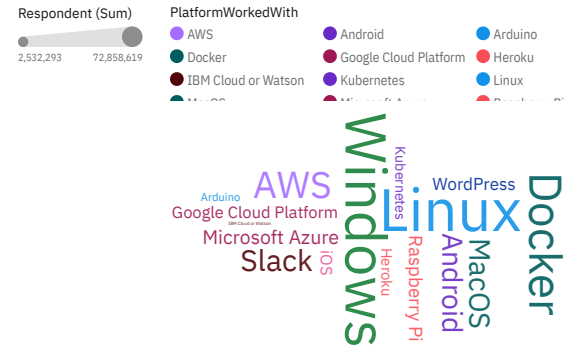


1 Top 10 Databases Worked With

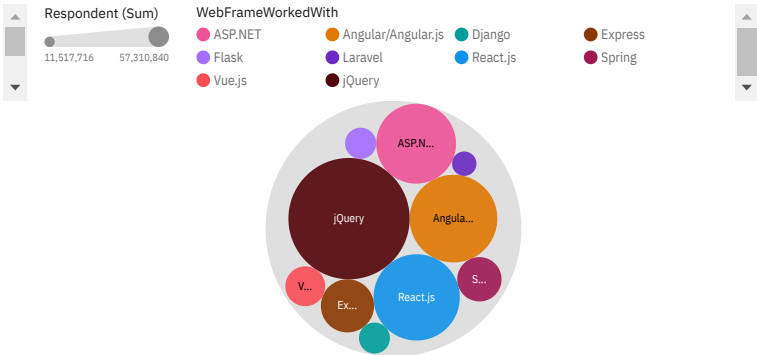


2

Platform Worked With



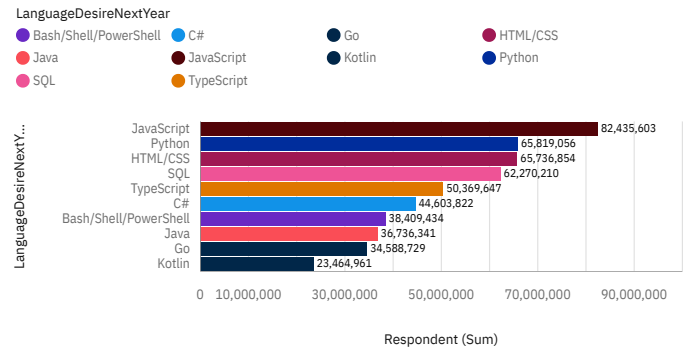
3 Top 10 Web Frame Worked With



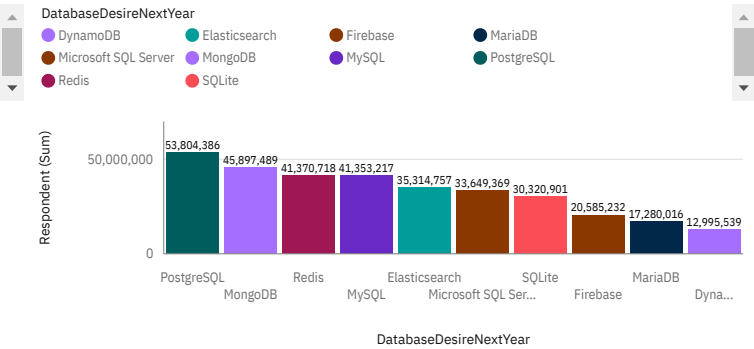
4

Future Technology Trend

Top 10 Language Desire Next Year

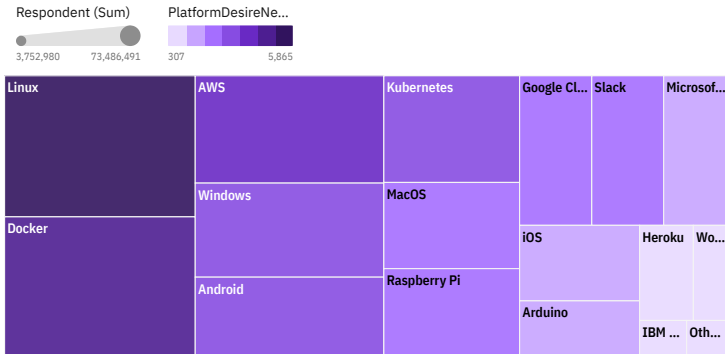


5 Top 10 Database Desire Next Year

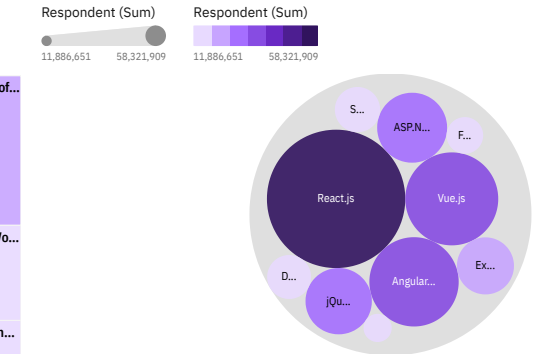


6

Platform Desire Next Year



7 Top 10 Web Frame Desire Next Year

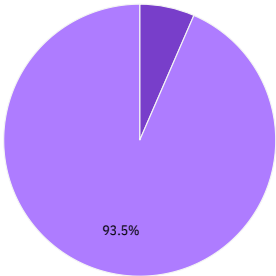


8

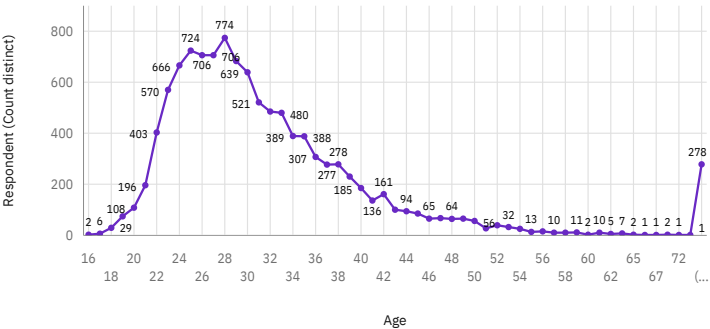
Demographics

Respondent Classified by Gender

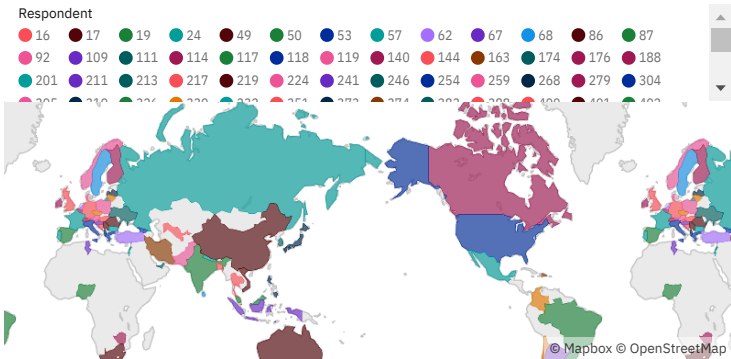
Gender
Woman Man



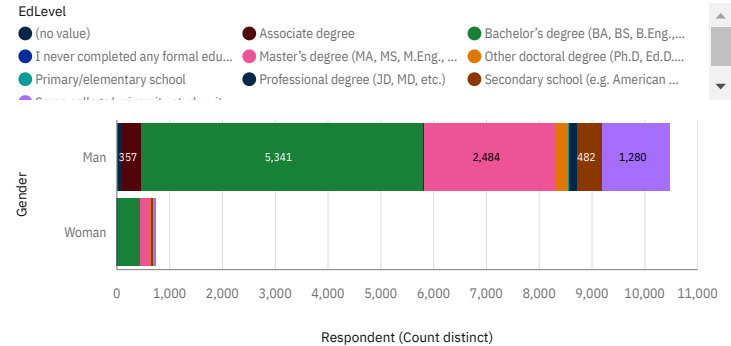
Respondent Count by Age



Respondent Count By Countries



Respondent by Gender colored by EdLevel



Filter(s) applied to the visualization(s):**Widget 1**

LanguageWorkedWith Excludes: (no value)
LanguageWorkedWith Excludes: Other(s):
LanguageWorkedWith Top 10 by Respondent

Widget 2

DatabaseWorkedWith Excludes: (no value)
DatabaseWorkedWith Top 10 by Respondent

Widget 3

PlatformWorkedWith Excludes: Other(s):
PlatformWorkedWith Excludes: (no value)

Widget 4

WebFrameWorkedWith Excludes: (no value)
WebFrameWorkedWith Top 10 by Respondent
Respondent Top 10

Widget 5

LanguageDesireNextYear Excludes: (no value)
LanguageDesireNextYear Top 10 by Respondent
Respondent Top 10

Widget 6

DatabaseDesireNextYear Excludes: (no value)
DatabaseDesireNextYear Top 10 by Respondent

Widget 7

PlatformDesireNextYear Excludes: (no value)

Widget 8

WebFrameDesireNextYear Excludes: (no value)
WebFrameDesireNextYear Top 10 by Respondent
Respondent Top 10

Widget 9

Gender Includes: Man, Woman

Widget 10

Gender Includes: Man, Woman

Widget 11

Gender Includes: Man, Woman

Widget 12

Gender Includes: Man, Woman