



# Attendance Insights

Month

4369

Total Working Days

4012

Total Present Days

91.83%

Present %

10.00%

Work From Home(%)

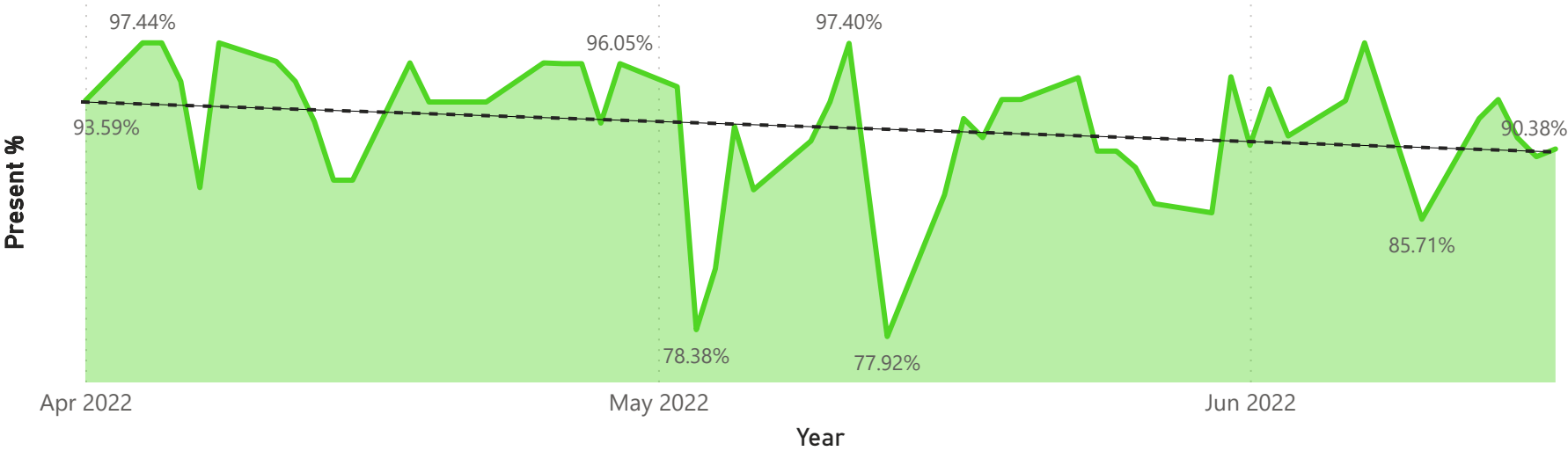
1.20%

Sick Leave(%)

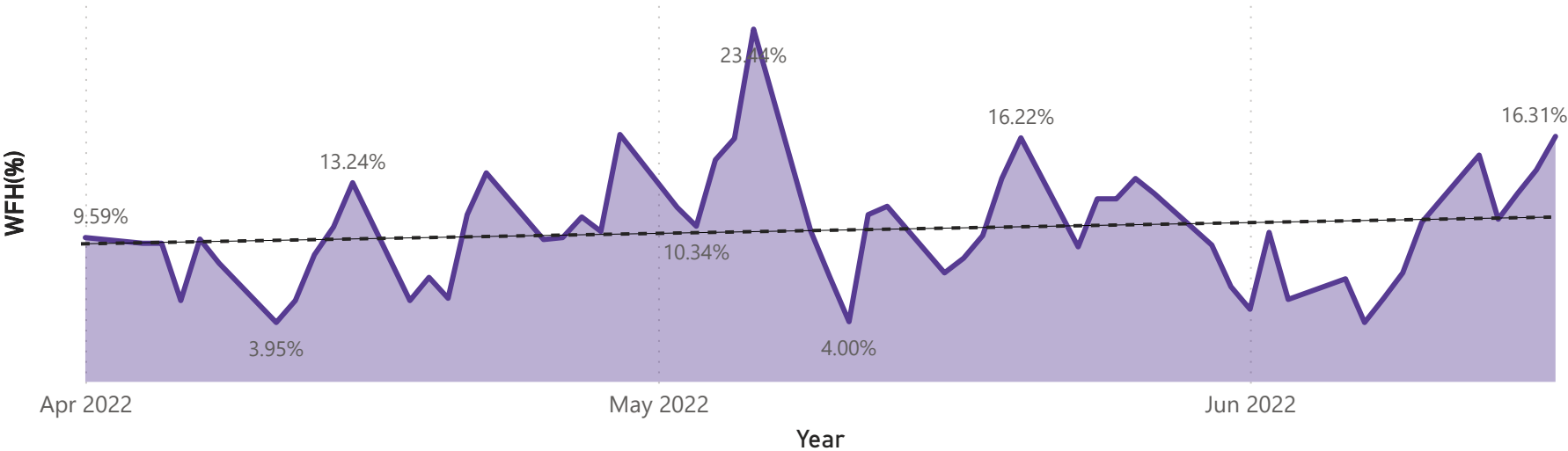
Name	Present %	Work From Home(%)	Sick Le^
Zaiden Wheeler	80.00%	100.00%	
Xiomara Ruiz	92.86%	1.92%	
Will Mahoney	94.64%	3.77%	
Weston Horton	91.07%	1.96%	
Tucker Austin	94.64%	1.89%	
Trystan Ortega	72.22%	0.00%	
Tori Shannon	98.21%	0.00%	
Titus Andersen	96.43%	0.00%	
Thanos Thakur	100.00%	0.00%	
Sofia Solis	91.07%	0.00%	
Shea Zuniga	100.00%	0.00%	
Samuel Murray	97.14%	0.00%	
Salvatore Hendrix	94.44%	44.12%	
Rylee Mullins	87.50%	2.04%	
Total	91.83%	10.00%	

Name	Friday, April 01, 2022	Monday, April 04, 2022
Aditya Walls		
Adriel Pace	P	P
Adyson Moyer	P	P
Alexander Davenport		
Alyson Huber		
Ana Little	P	P
Andrew Cummings	P	P
April Ayers	P	P
Athena Rios		
Ayanna Atkins	WFH	P
Bo Cordova	P	P
Boston Morse	P	P
Briley Orr	P	P
Cason David	P	HSL
Caylee Meadows	P	P
Chad Macias	P	P
Charity Singleton		
Chris Frye	WFH	P
Ciara Allison	P	P
Total	HML	HPL

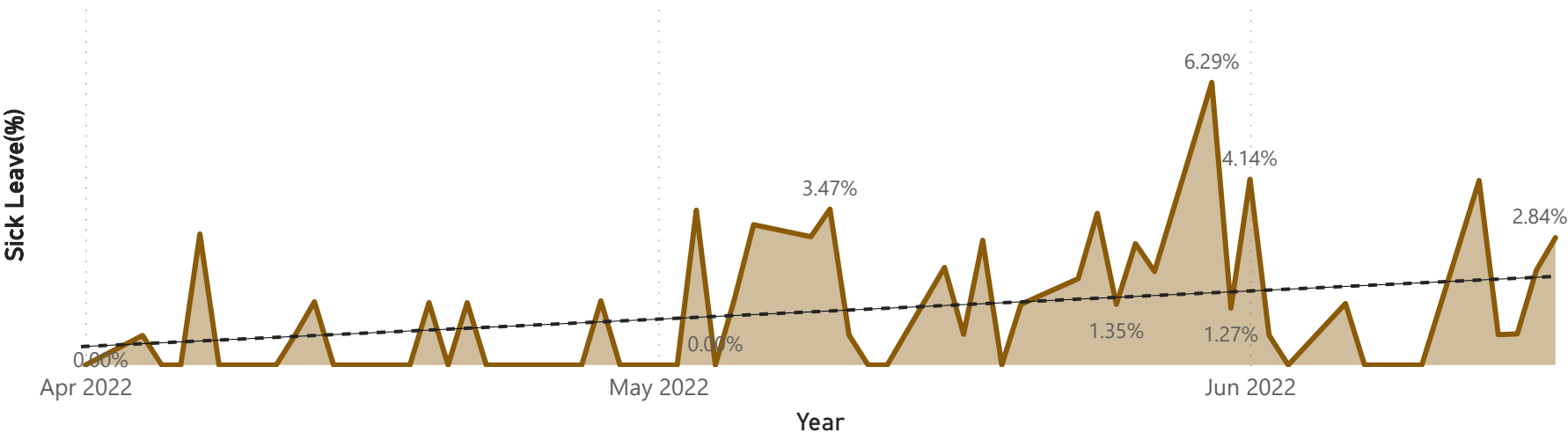
Present % by Year, Month and Day



WFH(%) by Year, Quarter, Month and Day



Sick Leave(%) by Year, Quarter, Month and Day



Day of the week Present %

Mon	93.21%
Tue	93.03%
Wed	92.11%
Thu	90.72%
Fri	90.19%
Total	91.83%

Day of the week WFH(%)

Fri	13.01%
Thu	11.51%
Mon	8.77%
Wed	8.43%
Tue	8.11%
Total	10.00%

Day of the week Sick Leave(%)

Mon	1.74%
Tue	1.31%
Thu	1.16%
Wed	1.01%
Fri	0.77%
Total	1.20%