

# **ANALYSING HOUSING PRICES IN METROPOLITAN AREAS OF INDIA**

## **1.INTRODUCTION**

### **1.1 Overview.**

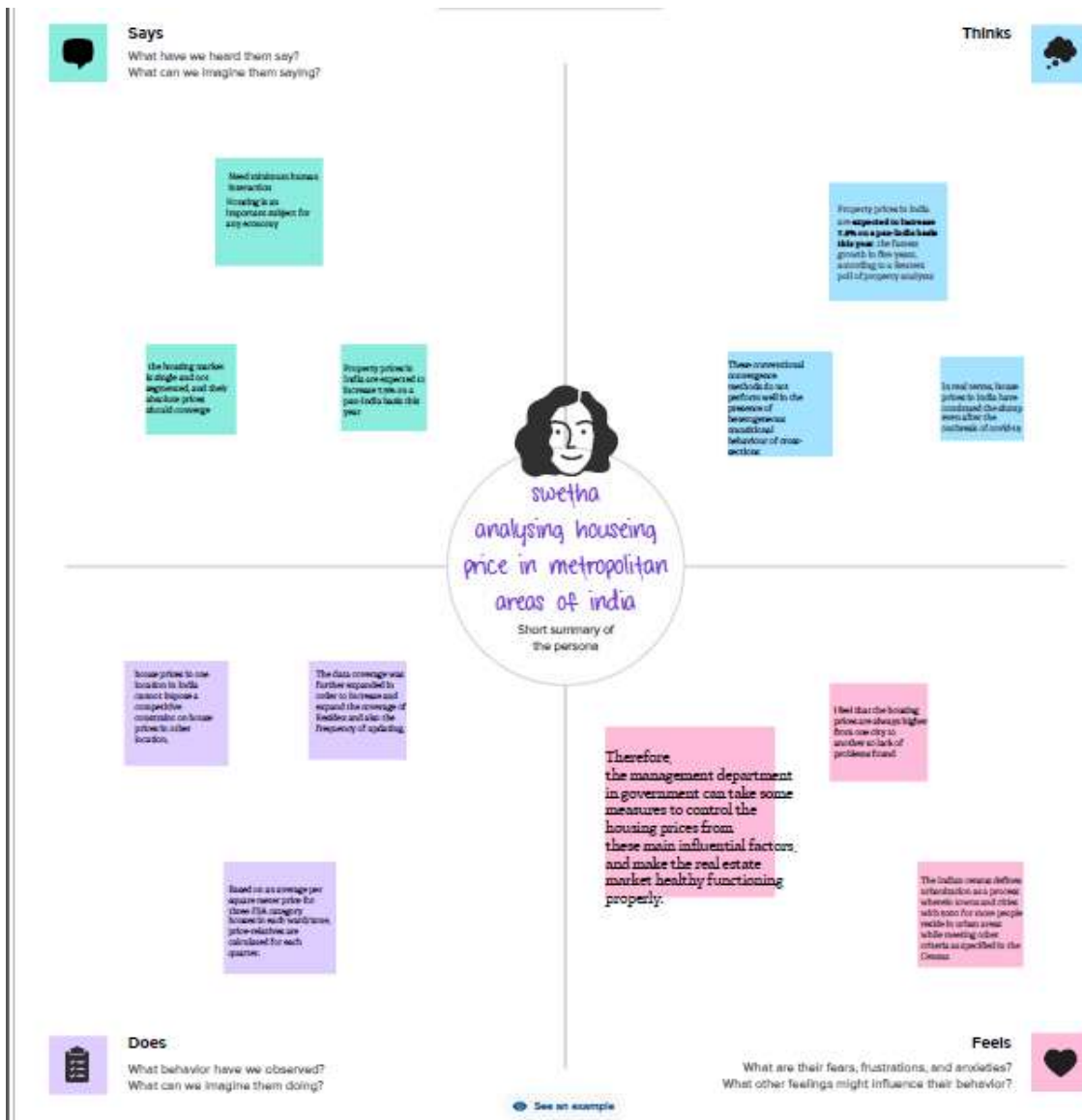
**House price prediction a metropolitan city in india is avauable solution for potential buyers ,real estate agents ,and investors ,by leveraging histrorical sales data ,property details ,and location-specify information ,a predictive model can accurately estimate housee prices.**

### **1.2 purpose**

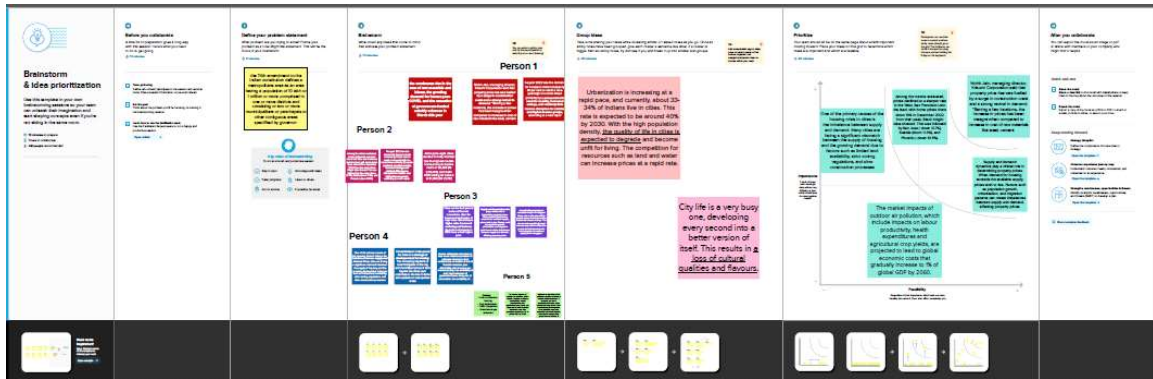
**We can easily identify the prices of house in india and help the people who plan to buy a house. so they can know the futurte then they can plan their finance .**

## **2.Problem Definition & Design Thinking**

### **2.1 Empathy Map**

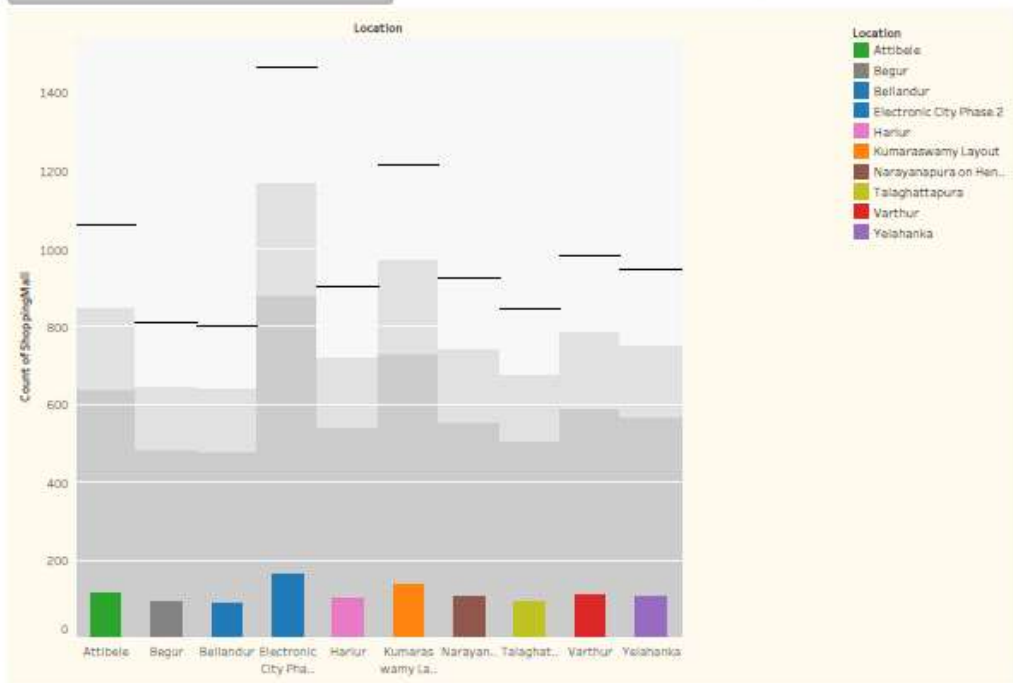


## 2.2 Ideation & Brainstroming map



### 3.Result

#### Story 1



## Story 1

The visualization Explain on the based in Rain Water Harvesting values of areas top most Electronic city phase 2 value in (1215) ,lowest city of Krishnaranajapura the value of (797).

The visualization Explain based on the prices of the school and hospitals , top most hospital and school price in electronic city phase 2 in price (1977212983) ,the lowest in price in sarapur road wipro to railways crossing in value (761837990).

The visualization Explain on the Intercom and Landscaped Gardens value measure, top most value in Intercom (11227) and and landscaped gardens (11122) in values area (106b4) , the lowest in the landscaped gardens (0) area in (9842)

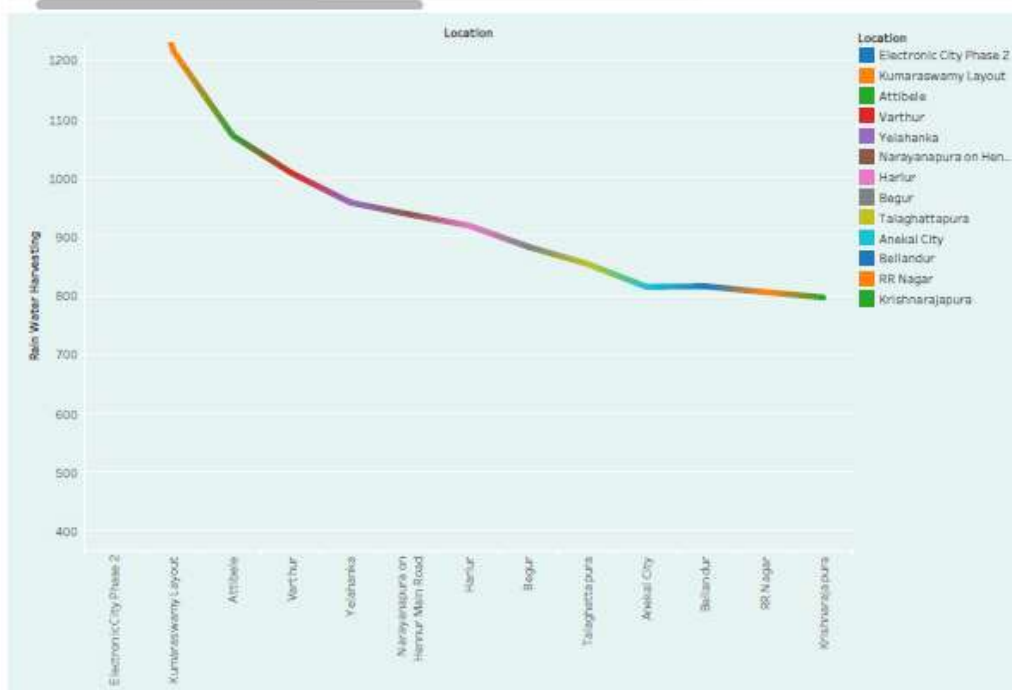


## Story 1

The Visualization explain's based on the . shopping mall. top most shopping mall in available in electronic city phase 2 . average lift available(1,467) .lowest available in bellandur . average(801)

The visualization Explain on the based in Rain Water Harvesting values of areas.top most Electronic city phase 2 value in(1215).lowest city of Krishnarajapura the value of (797).

The visualization Explain based on the prices of the school and hospitals . top most hospital and school price in electronic city phase 2 in price (1977312981) .the lowest in price in sarjur road wipro to railways crossing in value (761837990).

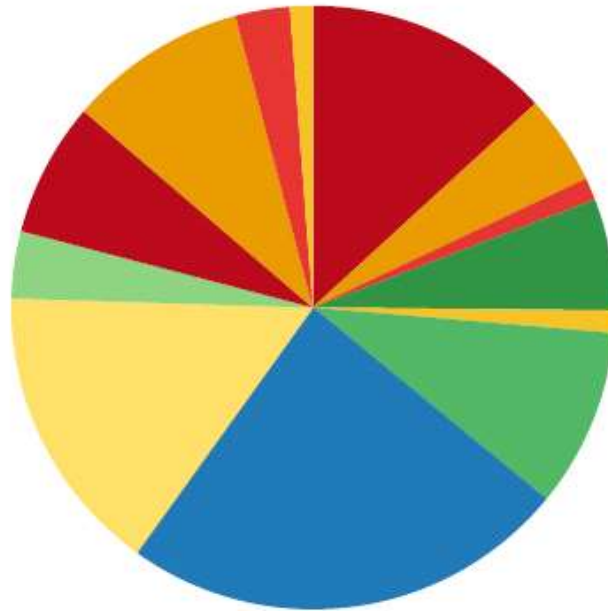


## Story 1

The visualization Explain on the 24x7 Security area of ATM, the high value in ATMS in 24x7 security areas in (1064) and Atm in (11167), so this areas of price in highest value .AND the lowest value in areas in 5246 an atm is zero.

The visualization Explain on the higher values on the tv prices in location , the high price in location in Electronic city phase 2 (1977212981). In tv price , so his housing price in high ... yhe lowest price in city attribels( 663810995 ) in the low price in low

The visualization Explain on the top most club House in area, the highest value , the having morethan value in club house in Abbigena in (180). And the lessthan location of club house in Ananth nagar in value (9), so the Abbigena house in price is high



Club House

751

Location

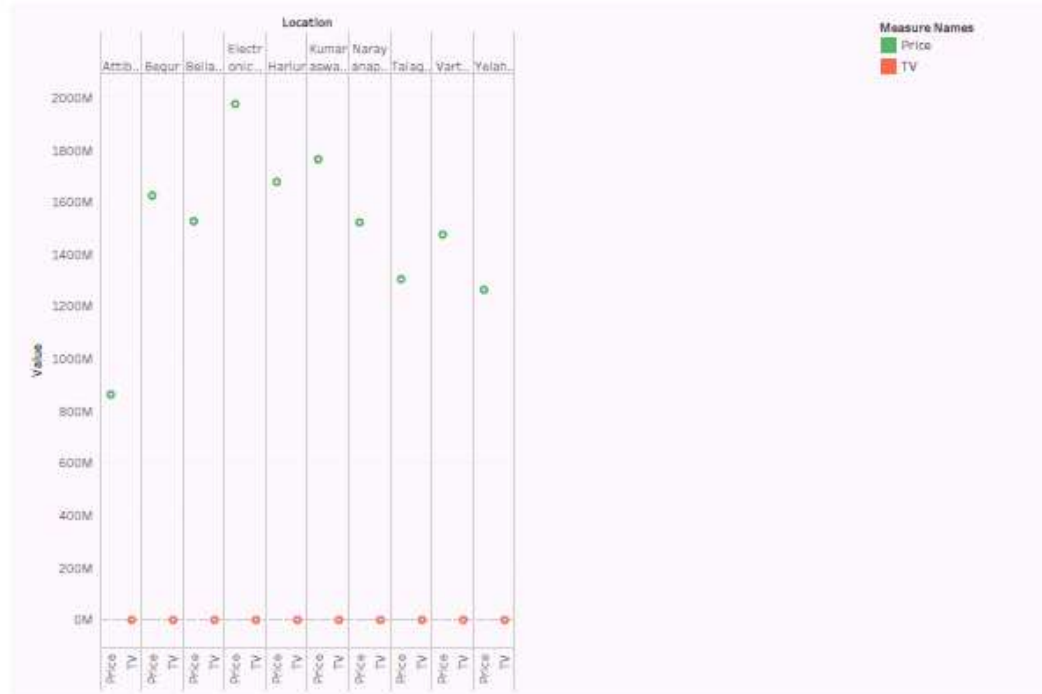
5th Phase  
5th Stage BEML Layo...  
6th phase jp nagar  
5th Stage Raja Rajes...  
7th Phase JP Nagar  
8th Phase JP Nagar  
Abbigena  
Adugodi  
AECs Layout A Block ...  
AGS Layout Anahalli  
Akshayanagar  
Amruthahalli  
Anagalapura Near He...  
Ananth Nagar

## Story 1

The visualization Explain on the 24X7 Security area of ATM .the high value in ATMS in 24X7 security areas in (1064) and Atm in (11167) ,so this areas of price in highest value .AND the lowest value in areas in 8246 an atm is zero.

The visualization Explain on the higher values on the tv prices: in location , the high price in location in Electronic city phase 2 (1977212981) , in tv price , so his housing price in high... yhe lowest price in city attibela( 863810995 ) in the low price in low

The visualization Explain on the top most club House in area ,the highest value , the having morethan value in club house in Abbigeri in (180) , And the leastthan location of club house in Anath nagar in value (9) , so the Abbigeri house in price is high .

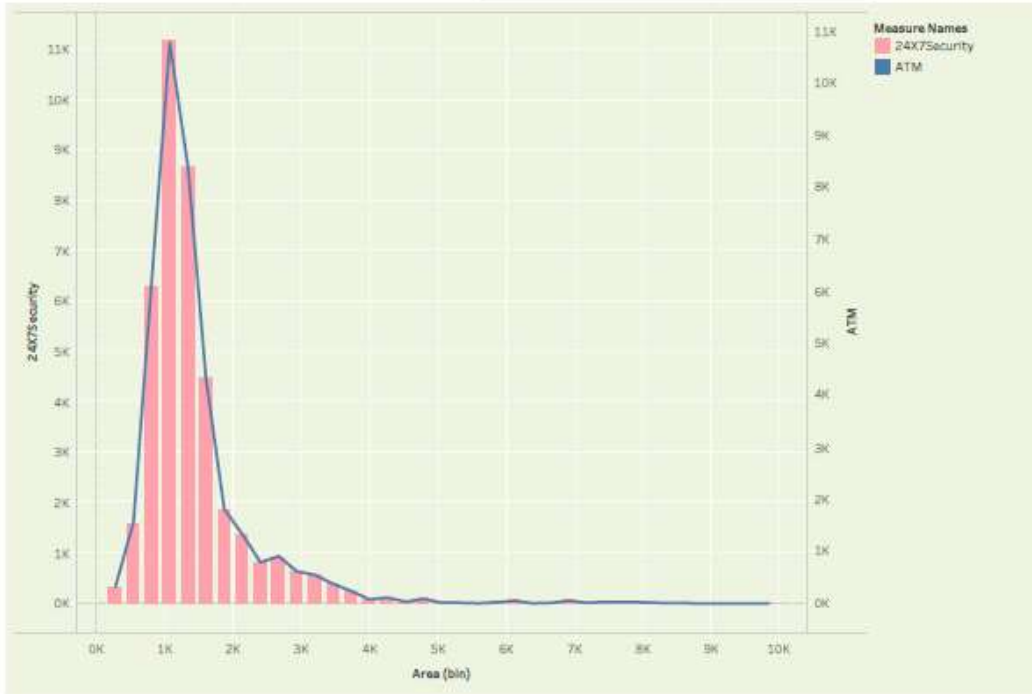


## Story 1

The visualization Explain on the Intercom and Landscaped Gardens value measure top most value in Intercom(11227) and and landscaped gardens (11122) in values area (1064) , the lowest in the landscaped gardens (0) area in (9842).

The visualization Explain on the 24X7 Security area of ATM : the high value in ATMS in 24X7 security areas in (1064) and Atm in (11167) , so this areas of price in highest value .AND the lowest value in areas in 8246 an atm is zero.

The visualization Explain on the higher values on the tv prices in location , the high price in location in Electronic city phase 2 (1977212981) . in tv price , so his housing price in high ... the lowest price in city attibela( 863810995 ) in the low price in low



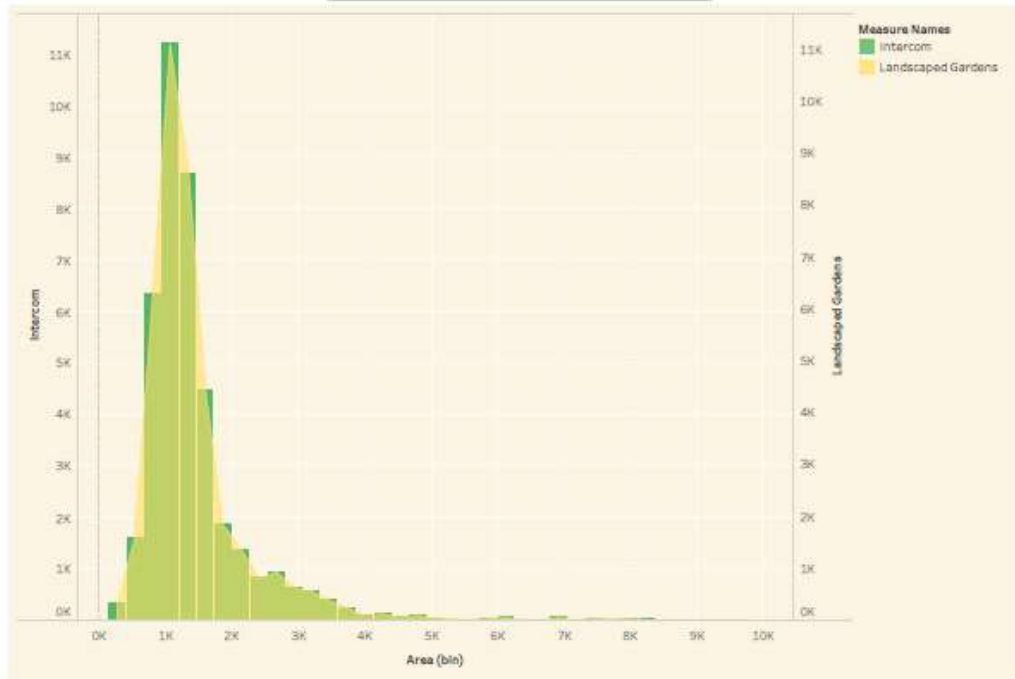


## Story 1

The visualization Explain based on the prices of the school and hospitals , top most hospital and school price in electronic city phase 2 in price (1377212981) , the lowest in price in sarapur road wipro to railways crossing in value (761837990).

The visualization Explain on the Intercom and Landscaped Gardens value measure:top most value in Intercom(11227) and and landscaped gardens (1122)in values area (10664) , the lowest in the landscaped gardens (0) area in (9842)

The visualization Explain on the 24X7 Security area of ATM , the high value in ATMS in 24X7 security areas in (1064) and Atm in (11167) , so this areas of price in highest value .AND the lowest value in areas in 8246 an atm is zero.



## 4.ADVANTAGES & DISADVANTAGES

### 4.1 Advantage

**Better transportation**

**places to eat and shop**

**networking ,medical assistance and care**

**Best possible comfort, better education**

**Opportunities in careers and other fields**

#### **4.2 DisAdvantages**

**less privacy**

**insufficient green space**

**population**

**unstable and erratic traffic**

**High Cost Of Rent And Food**

**Overpopulation And Pollution**

### **5.APPLICATIONS**

**House price prediction can help the developer determine the selling price of a house and can help the customer to arrange the right time to purchase house.**

### **6.CONCLUSION**

**The Visualization explain's based on the shopping mall and lift available.**

**The visualization Explain on the based in Rain Water Harvesting values of areas.**

**The visualization Explain based on the prices of the school and hospitals**

**The visualization Explain on the Intercom and**

**Landscaped Gardens value measure.**

## **7.FUTURE SCOPE**

**The educational improvement is the future scope of the metropolitan areas in india.**

**To develop the industrial sector and networking will also better for the future.**