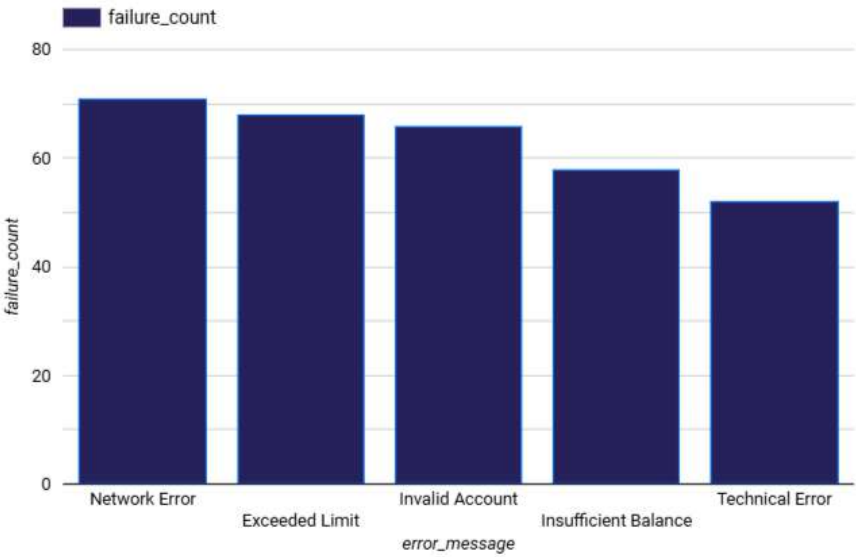


Top Transaction Errors

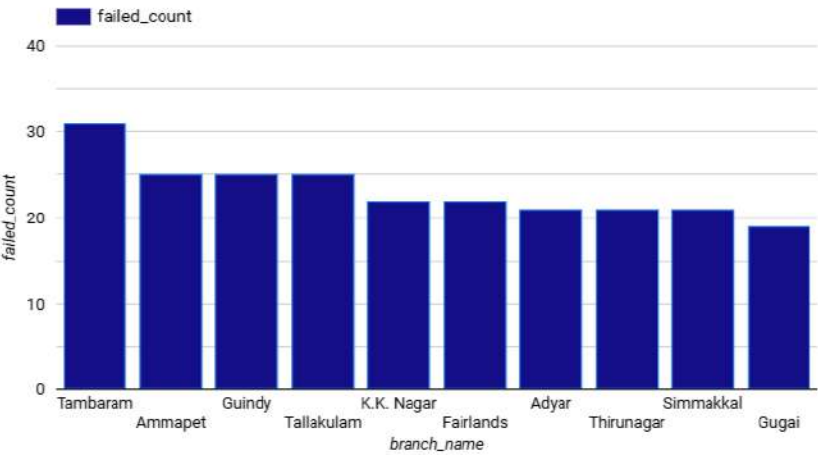
	error_message	failure_count
1.	Network Error	71
2.	Exceeded Limit	68
3.	Invalid Account	66
4.	Insufficient Balance	58
5.	Technical Error	52



Branch-level Failure Trends

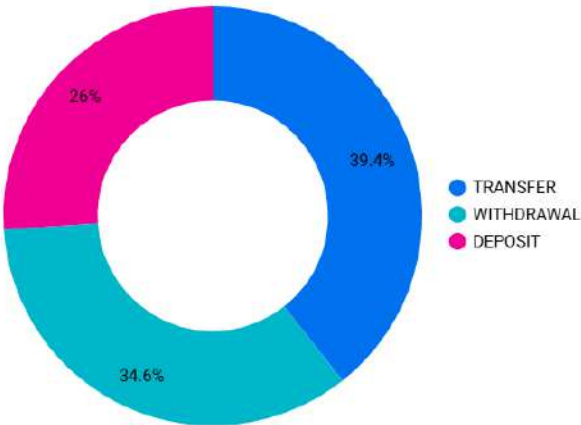
	branch_name	failed_count ▾
1.	Tambaram	31
2.	Ammapet	25
3.	Guindy	25
4.	Tallakulam	25
5.	K.K. Nagar	22
6.	Fairlands	22
7.	Adyar	21
8.	Thirunagar	21
9.	Simmakkal	21
1...	Gugai	19
1...	T Nagar	18
1...	Anna Nagar	18

1 - 15 / 15 < >



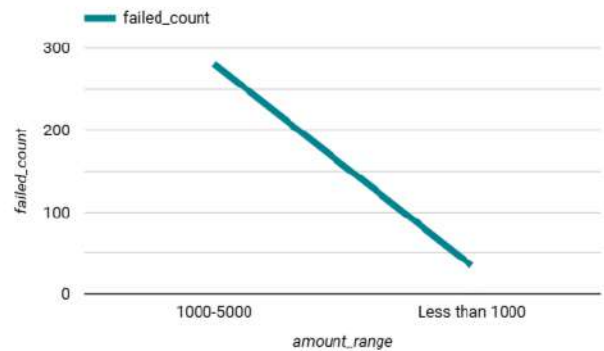
Transaction Type Trends in Failures

	transaction_type	failed_count ▾
1.	TRANSFER	124
2.	WITHDRAWAL	109
3.	DEPOSIT	82



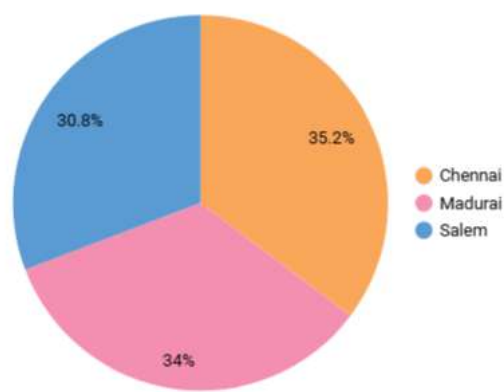
Amount Ranges with Higher Failures

	amount_range	failed_count ▾
1.	1000-5000	281
2.	Less than 1000	34



City-Level Performance Insights

	city	failed_count ▾
1.	Chennai	111
2.	Madurai	107
3.	Salem	97



Peak Failure Day

transaction_date		Record Count ▾
1.	Jan 5, 2024	1

total_failed_amount
143282.67

transaction_date
Jan 5, 2024

Repeat Failures Across Branches

branches		customer_id ▾
1.	2	4

customer_id		branches ▾
1.	2791	<div></div>
2.	3381	<div></div>
3.	8520	<div></div>
4.	3316	<div></div>

Average Failure Amount by Weekday

	day_of_week	avg_failed_amount ▾
1.	Tuesday	3,127.24
2.	Friday	2,739.82
3.	Sunday	2,704.58
4.	Wednesday	2,642.22
5.	Monday	2,616.92

1 - 5 / 5 < >

