

HR ANALYTICS DASHBOARD

Education
All

Employee Count

1,470

Attrition Count

237

Attrition Rate

16.12%

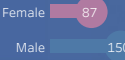
Active Employees

1,233

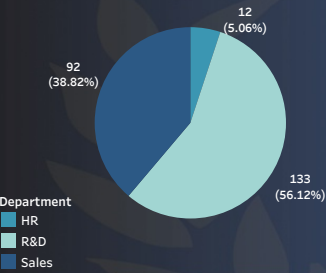
Avg. Age

37

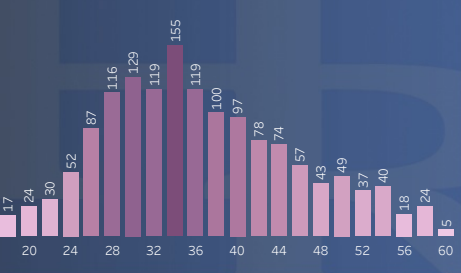
Attrition by Gender



Department wise Attrition



Num of Employees by Age Group



Job Satisfaction Rating

Job Role	Job Satisfaction				Grand To..
	1	2	3	4	
Healthcare Rep..	26	19	43	43	131
Human Resour..	10	16	13	13	52
Laboratory Tec..	56	48	75	80	259
Manager	21	21	27	33	102
Manufacturing..	26	32	49	38	145
Research Direc..	15	16	27	22	80
Research Scien..	54	53	90	95	292
Sales Executive	69	54	91	112	326
Sales Represen..	12	21	27	23	83
Grand Total	289	280	442	459	1,470

Education Field Wise Attrition



Attrition Rate by Gender for different Age Group

