

526.34K

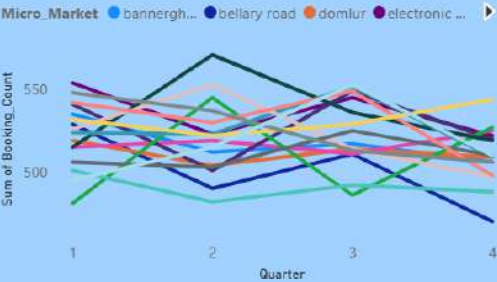
Sum of Total_Revenue

Luxury_Housing_Bangalore

33.25K

Sum of Booked_Projects

Sum of Booking_Count by Quarter and Micro_Market



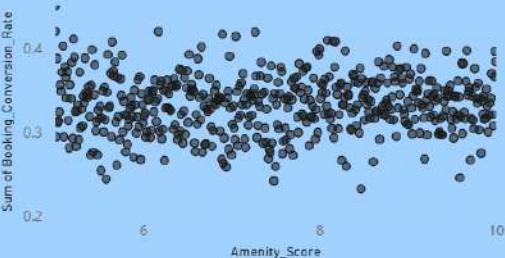
Sum of Total_Ticket_Sales and Sum of Avg_Ticket_Size by Builder



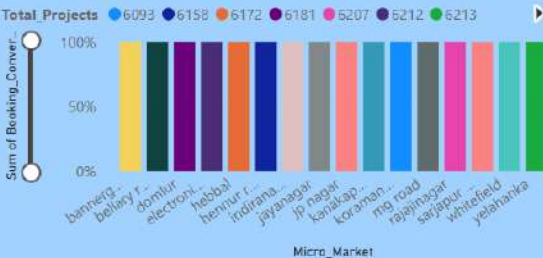
Count of Booking_Count by Configuration



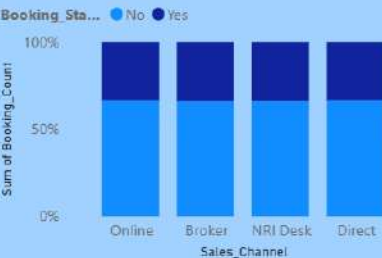
Sum of Booking_Conversion_Rate and Count of Project_Count by Amenity_Score



Sum of Booking_Conversion_Rate by Micro_Market and Total_Projects



Sum of Booking_Count by Sales_Channel and Booking_Status



Luxury_Housing_Bangalore

Builder	1	2	3
Prestige	26,069.75	27,182.50	26,597.99
Total Environment	26,063.59	26,256.08	26,138.71
L&T Realty	26,639.57	26,600.14	26,417.44
SNN Raj	25,770.41	26,728.55	25,297.25
Godrej	26,419.43	26,407.35	25,729.88
Puravankara	25,487.29	25,416.21	26,169.31
Total	285,400.03	287,716.70	286,373.33

Count of Booking_Status by Possession_Status and Buyer_Type



- Micro_Market, Builder, Quarter
- ☐ bannerghatta road
 - ☐ bellary road
 - ☐ domlur
 - ☐ electronic city
 - ☐ hebbal
 - ☐ hennur road

Sum of Ticket_Price_Cr by Micro_Market



Builder	1	2	3	4	Total
	154,437.28	154,542.08	156,192.05	154,312.70	619,484.10
Prestige	26,069.75	27,182.50	26,597.99	26,378.20	
Total Environment	26,063.59	26,256.08	26,138.71	27,178.25	105,636.63
L&T Realty	26,639.57	26,600.14	26,417.44	25,898.43	
SNN Raj	25,770.41	26,728.55	25,297.25	26,780.89	104,577.10
Godrej	26,419.43	26,407.35	25,729.88	25,784.25	
Total	285,400.03	287,716.70	286,373.33	286,332.72	1,145,822.78

Builder	Sum of Ticket_Price_Cr
Total Environment	105,636.63
SNN Raj	104,577.10
Prestige	106,228.45
L&T Realty	105,555.59
Total	619,484.10

Builder	Sum of Successful_Bookings
Godrej	3,045.00
L&T Realty	3,114.00
Prestige	3,053.00
SNN Raj	3,143.00
Total Environment	2,972.00
Total	15,327.00